

Surveys 2017

Reference Institute for Bioanalytics Akkredited to DIN EN ISO/IEC 17043





Friesdorfer Straße 153, 53175 BONN - GERMANY Telephone +49 228 926895-0 - Telefax 0228 926895-29 Internet: www.rfb.bio - E-Mail: <u>info@dgkl-rfb.de</u>

Imprint Dok. Nr. PH1-01 Version 1 2017 *Reference Institute for Bioanalytics* agency: Stiftung für Pathobiochemie und Molekulare Diagnostik Friesdorfer Straße 153 53175 Bonn GERMANY

contact:

Telefon: +49 228 926895-0 Telefax: +49 228 926895-29 E-Mail: info@dgkl-rfb.de

registered:

registered in Stiftungsverzeichnis Regierungspräsidium Karlsruhe Registriernummer: AZ 14-0563.1

sales tax ID:

Umsatzsteuer-Identifikationsnummer gemäß §27 a Umsatzsteuergesetz: DE268787733

Dear participant, Dear interested party,

As the organisation appointed by the German Medical Association for interlaboratory comparisons, we will offer all surveys in 2017 as stipulated in the quality assurance guidelines for laboratory testing.

For 2017, we have also significantly expanded the range of analytes for which there is no obligation to participate in an interlaboratory comparison and which presently includes approximately 150 measurement parameters. We would particularly like to draw your attention to the additional surveys in the field of virus serology and screening for resistant pathogens, which are becoming increasingly important.

The online survey process is supported to a large extent by our web system and, at the beginning of this year, we added 2 essential functions to this (see p. 5):

- In the evaluations area, you can now find a brief overview and also download all completed evaluations,
- You can register for "reminder emails for measured data" in the profile settings.

We would also like to point out the free RfB workshop where we would like to present various aspects of our work and where we would also like to seek dialog with you. The workshop will take place on 30.9.2016 at the German Congress for Laboratory Medicine (DKLM) in Mannheim.

At the end of 2016, Dr. Kruse will embark on his well-earned retirement after 35 years at the RfB, having spent almost 20 years as the head of the RfB. We thank Dr. Kruse under whose leadership the challenging implementation of continuously changing conditions has been extremely successful. We also thank him for his many years of commitment.

Finally, it just remains for us to assure you that, as before, we would like to represent the ongoing development of laboratory medicine and will make every effort to provide you with new offerings. The RfB team, our scientific advisors and the calibration and reference laboratories will assist us with this as competent supporters.

We look forward to the continued collaboration with you!

Best regards On behalf of the RfB team



Dr. Wolf-Jochen Geilenkeuser



Dr. Anja Kessler

Topics

Advices and explanations concerning the processes for registration and ordering are described on page 56.

Titles of individual chapters

- Quantitative determinations
- Qualitative determinations
- Direct detection of pathogens
- Ejaculate investigation
- Molecular- and cytogenetic investigations

In 2017, we will offer the following new surveys two times a year.

B1		
	EG Ethylglucuronidep	age 10
	OS Bone metabolism	bage 17
	SV Saliva diagnosticp	age 20
B2		
	EBVimm - Epstein-Barr-Virus serologyp	age 27
	HerpVimm - Herpes viruses serologyp	age 29
	MaMuImm - Morbilli and mumps serologyp	age 32
B3		
	ВАК ТКр	age 37
	B-Stscre - B-Streptococci screeningp	bage 38
Ċ	MRGNscre - MRGN screeningp	age 40
1	VREscre - VRE screeningp	age 44
B5		
	ctDNA circulating tumor DNAp	age 46

New orders

When ordering new surveys with sets please notice the correct entering of the sets desired.

Fees

Please note that the prices given in this program are net prices.

If you have any questions concerning External Quality Control or our brochureplease call+49 228 926895-0or send us an e-mailinfo@dgkl-rfb.de

General informations

	General mormation	15
2	Topics	
3	List of contents	
5	Internet / homep	
6	Registration as c	
56	How to order sur	veys
56	Changes of orde	rs
56	Fees and invoice	
00		
		-1
	Quantitative detern	
7	AD Automated	d differential count
7	AK Therapeut	ic drug monitoring
8	AM Ammonia	
8	BG Blood gas	
	BI Neonatal I	
8		
9	CM Cardiac m	
9	CS Immunosu	ippressives
10	DD D-Dimer	
10	DT CD Transf	errin
10	EG Ethylglucu	
10	ET Ethanol	londe
11		nemoglobin
11		wet" and "POCT/dry chemistry")
		fer for small laboratories)
12	GR Coagulatio	
12	HA Hematolog	gy - Full blood count
13	HM Hormones	- aroup 1
13	HP Hormones	
14	IG Serum pro	
14		ienotyping
14		emical analytes in cerebrospinal fluid (CSF)
15		emical analytes in serum "wet chemistry"
16		emical analytes in urine
16	LP Lipoprotei	
16	NBS Newborn	
17	OH Hemoglob	in derivates
17	OS Bone meta	abolism
18	PH Photomete	er control
18	RE Reticulocy	
18	RF Rheumato	
19		
	,	
19		/ diagnostic
20		nents in urine
20	SV Saliva dia	
21	TH Thrombop	hilia screening (cooperation with the Dutch organization ECAT)
22	TM Tumor ma	rkers
22	TR Clinical ch	emical analytes in serum "dry chemistry"
23		ind analgesics
24		in cerebrospinal fluid (CSF)
24	ZY Cytokines	
24	Z1 Cytokines	
~ -	Qualitative determi	
25	AI	Antinuclear antibodies
25	AL	Allergology
26	BorrBimm	Anti-Borrelia burgdorferi
26	CMVimm	CMV serology
26	DF	Hematology - Differential blood count
27	DS	Drug screening in urine
27	EBVimm	Epstein-Barr-Virus serology
28	HAVimm	HAV serology
28	HBVimm1 Minor	
28	HBVimm2 Major	
29	HCVimm	HCV serology
29	HerpVimm	Herpes viruses serology
29	HIVimm	HIV serology
30	HS	Urinary calculus
30	HTLVimm	Human T-lymphotropic virus
30	IA	Immunohematology automated
31	IH	Immunohematology Major (extended offer)
31	IM	Immunohematology Minor (basic program)
31	KUST	Clinical chemistry from urine, qualitative test strip and pregnancy test
32	MaMulmm	Morbilli and mumps serology
~-		

List of contents

32	OB	Oligoclonal bands in cerebrospinal fluid (CSF)
33	pvB19imm	pvB19 serology
33	RoetLimm	Anti-Rubella Virus
33	SX	Systematic toxicologic analysis
34	ToxoGimm	Anti-Toxoplasma gondii
34	TrepPimm	Anti-Treponema pallidum
34	TX	Toxicologic analyses
35	US	Urine sediment
35	VariAimm	Various immunological analytes
35	ZZ	Cerebrospinal fluid cytology

Direct detections of pathogens

36	BA	Bacteriology Major
36	BakNAT1	Genome evidence
37	BakNAT2	Genome evidence
37	BAK-TK	Proficiency panel to detect bacteria in platelet concentrates
38	BM	Bacteriology Minor
38	B-Stscre	B-Streptococci screening
38	ChlamTra	Chlamydia trachomatis AG
39	CrypCand	Cryptococcus neoformans and candida albicans antigen
39	GP	Gram-staining
39	HEVPCR	Hepatitis E virus
40	Infl-RSV	Influenca and RSV antigen evidence
40	MRGNscre	MRGN screening
40	MRSAscre	MRSA screening
41	MykCult	Cultivation and identification of fungi
41	Mykldent	Identification of fungi
41	NoroPCR	Norovirus PCR
42	ParasitB	Parasites in blood
42	ParasitS	Parasites in stool
42	PolyVir1	Genome evidence group 1
43	PolyVir2	Genome evidence group 2
43	ToxoGen	Toxoplasma gondii genome
44	TubDiag	Tuberculosis diagnostics
44	VREscre	VRE screening
		5

Ejaculate investigation

45 EJ Semen (cooperation with the German society of andrology and their quality control organization QuaDeGa)

Molecular- and cytogenetic investigation

- 46 ctDNA circulating tumor DNA
- 46 DI DNA isolation
- 47 MG1 Molecular genetics group 1
- 48 MG2 Molecular genetics group 2
- 49 SQ DNA sequencing
- 50 RfB office
- 50 Survey directors
- 50 Reference laboratories
- 50 Scientific advisors
- 51 Conditions of participation

Addendum

52 Index

Forms

- 57 Alteration of contact information (address, e-mail, fax, tel. etc.)
- 59 Thrombophilia screening (TH) application form
- 62 Application form 1
- 64 Application form 2
- 66 Application form 3
- 68 Application form 4
- 70 Application form 5
- 72 Application form 6

Our websites handy address is

www.rfb.bio

(the former address www.dgkl-rfb.de remains valid).

Open to all interested people, you can find there:

- Informations about our current survey program,
- > Evaluations of our surveys (target values, statistics, youdenplots, comments on the evaluation etc.),
- > Informations around the surveys and the Reference Institute.

Registered online users have (after login) more possibilities to handle the whole participation process:

- Online ordering / cancellation,
- Online data entry,
- PDF retrieval of:
 - Protocol of the input of results,
 - Certificates / evaluations,
 - Annual summary in terms of,
 - > orders,
 - > certificates,
 - correctness of findings.
- > E-Mail notifications for evaluated surveys with direct links to individual evaluations.
- > Reminder E-Mails for close survey deadlines.
- > Convenient management of multiple participation numbers by "fast user switching" with reduced login effort.
- > Shipment options with reduced paper consumption.
- > Summary over finished surveys per year.

> To register:

Please use the corresponding link on our homepage or use the form on the next page.

> For any questions or comments please contact us via e-mail: info@dgkl-rfb.de

Registration as online user



Reference Institute for Bioanalytics Office Friesdorfer Straße 153 53175 Bonn GERMANY

Office Telephone +49 228 926895-0 Fax +49 228 926895-29 Internet: www.rfb.bio E-mail: info@dgkl-rfb.de

Dear participant,

The registration as online user can only take place, if you are applied for surveys.

Address
Institute:
Name:
Street:
City:
Country:
Telephone:
Fax:
Contact person:
Registration as online user
E-mail-address:

participant no

Your comment

Date

Quantitative determinations

AD Automatic differential count

Survey	Application	Sample	survey period	
	deadline	dispatch date	from	to
AD1/17	09.01.17	01.02.17	02.02.17	08.02.17
AD2/17	10.04.17	10.05.17	11.05.17	17.05.17
AD3/17	26.06.17	19.07.17	20.07.17	26.07.17
AD4/17	18.09.17	11.10.17	12.10.17	18.10.17

€

Fee for each survey inclusive sample material, net prices plus VAT, plus special freight

	30,00 €
each additional pair of sa	imples 25,00 €

Sample material

blood, liquid, 2 samples each 1 ml

Analytes

differential count of the leukocytes with automatic systems intended not for use overseas

Information

The samples have only a very limited stability and are sent to you therefore with an express or parcel courier. The costs will be charged additionally.

The registration form for this survey you will find on page 61/62.

AK Therapeutic drug monitoring

Survey	Application deadline	Sample dispatch date	survey period from to	
AK1/17	27.12.16	11.01.17	16.01.17	28.01.17
AK2/17	03.04.17	19.04.17	24.04.17	06.05.17
AK3/17	19.06.17	05.07.17	10.07.17	22.07.17
AK4/17	11.09.17	27.09.17	02.10.17	14.10.17

E Fee for each survey inclusive sample material, net prices plus VAT				
material	fee	additional set		
set 1	54,00 €	34,00€		
set 2	45,50 €	34,00 €		
set 1 and set 2	80,00 €	68,00€		

Sample material				
serum, lyophilized serum, lyophilized	set 1: 2 samples each 3 set 2: 2 samples each 3			
Analytes				
set 1 carbamazepine digoxin ethosuximide lithium phenobarbital	phenytoin primidone theophylline valproic acid	set 2 amikacin caffein digitoxin gentamycin	methotrexate tobramycin vancomycin	

Information

The registration form for this survey you will find on page 61/62.

7

AM Ammonia

Survey	Application	Sample	survey period		survey period	period
	deadline	dispatch date	from	to		
AM1/17	21.11.16	11.01.17	16.01.17	28.01.17		
AM2/17	20.03.17	05.04.17	10.04.17	22.04.17		
AM3/17	19.06.17	05.07.17	10.07.17	22.07.17		
AM4/17	11.09.17	27.09.17	02.10.17	14.10.17		

€ Fee for each survey inclusive sample material, net prices plus VAT			
		30,00 €	
	each additional pair of samples	15,00 €	

Sample material

serum or control liquid, 2 samples each 1-3 ml (depending on the manufacturer of samples)

- Analyte
 - ammonia

Information

The registration form for this survey you will find on page 61/62.

Application deadline	Sample dispatch date	survey from	period to
02.01.17	18.01.17	23.01.17	04.02.17
27.03.17	11.04.17	18.04.17	29.04.17
10.07.17	26.07.17	31.07.17	12.08.17
02.10.17	18.10.17	23.10.17	04.11.17
	deadline 02.01.17 27.03.17 10.07.17	deadline dispatch date 02.01.17 18.01.17 27.03.17 11.04.17 10.07.17 26.07.17	deadline dispatch date from 02.01.17 18.01.17 23.01.17 27.03.17 11.04.17 18.04.17 10.07.17 26.07.17 31.07.17

Fee for each survey in	clusive sample material, ne	et prices plus VAT	
		each additional pair of samples	42,00 € 22,00 €
Sample material			
gas equilibrated solutior	n, liquid , 2 ampoules each 2	ml	
Analytes			
pH pCO ₂ pO ₂	calcium, ionized chloride glucose	potassium lactate sodium	

Information

The registration form for this survey you will find on page 61/62.

BI Neonatal bilirubin

Survey	Application	Sample	survey period	
	deadline	dispatch date	from	to
BI1/17	27.12.16	11.01.17	16.01.17	28.01.17
BI2/17	27.03.17	11.04.17	18.04.17	29.04.17
BI3/17	26.06.17	12.07.17	17.07.17	29.07.17
BI4/17	25.09.17	11.10.17	16.10.17	28.10.17

Fee for each survey inclusive sample material, net prices plus VAT	
	41,00 €
each additional pair of samples	26,00 €
Sample metazial	

Sample material

serum, lyophilized, 2 samples each 2 ml



Analytes

bilirubin, total

bilirubin, conjugated bilirubin, direct

bilirubin, unconjugated bilirubin, indirect

Information

These specimens contain concentrations of bilirubin which are characteristic in neonatology. The registration form for this survey you will find on page 61/62.

CM **Cardiac markers**

Survey	Application	Sample	survey period	
	deadline	dispatch date	from	to
CM1/17	16.01.17	01.02.17	06.02.17	18.02.17
CM2/17	10.04.17	26.04.17	02.05.17	13.05.17
CM3/17	26.06.17	12.07.17	17.07.17	29.07.17
CM4/17	11.09.17	27.09.17	02.10.17	14.10.17

Fee for each survey inclusive sample material, net prices plus VAT		
material	fee	additional set
set 1	47,00 €	29,00€
set 2	32,50 €	27,00€
set 1 and set 2	71,00 €	56,00€

Sample material

serum, lyophilized serum, lyophilized set 1: 2 samples each 2 ml set 2: 2 samples each 1 ml

If you order only set 2 you will receive only samples for the determination of BNP.

Analytes

	set 2 BNP	cardiac troponin T test strips	NT-proBNP cardiac troponin I	set 1 CK-MB myoglobine
--	--------------	-----------------------------------	---------------------------------	-------------------------------------

Information

The registration form for this survey you will find on page 61/62.

CS Immunosuppressives

Survey	Application	Sample	survey period		
	deadline	dispatch date	from	to	
CS1/17	23.01.17	14.02.17	15.02.17	25.02.17	
CS2/17	07.08.17	29.08.17	30.08.17	09.09.17	

Fee for each survey inclusive sample material, net prices plus VAT

		material	fee	additional set
		set 1	39,00 €	27,00€
		set 2	34,00 €	14,00€
		set 1 and set 2	53,00 €	41,00€
Sample material				

set 2 everolimus

hemolyzed blood	set 1: 4 samples each 1,5 ml
hemolyzed blood	set 2: 2 samples each 1,5 ml

Analytes	
set 1	
cyclosporine	

sirolimus

tacrolimus Information

The registration form for this survey you will find on page 61/62.

9

Survey	Application deadline	Sample dispatch date	survey from	period to
DD1/17	16.01.17	01.02.17	06.02.17	18.02.17
DD2/17	18.04.17	03.05.17	08.05.17	20.05.17
DD3/17	03.07.17	19.07.17	24.07.17	05.08.17
DD4/17	02.10.17	18.10.17	23.10.17	04.11.17
Fee for each surve	y inclusive samp	le material, net prices		3
Sample material		eac	h additional pair of sar	nples 2
plasma, lyophilized,	2 samples each 1	ml		
Analyte		1111		
quantiative: D-dim	er er (FEU)	qualitative:	D-dimer	
Information				
The registration form	m for this survey yo	ou will find on page 61/6	2.	
T CD Transfe	errin			
Survey	Application deadline	Sample dispatch date	survey from	period to
DT1/17	20.02.17	08.03.17	13.03.17	01.04.17
DT2/17	31.07.17	16.08.17	21.08.17	09.09.17
	y inclusive samp	ا le material, net prices	ch additional pair of sar	4 nples 3
Sample material				
serum, lyophilized	2 sa	amples each 0,5 ml		
Analyte				
CDT (Carbohydrate	Deficient Transfer	rin)		
Information				
			ed in the determination of	alcohol abuse.
The registration form	m for this survey yo	ou will find on page 61/6	2.	
G Ethylglucu	ronide			
Survey	Application deadline	Sample dispatch date	survey from	period to
EC1/17	23.01.17	11.04.17	18.04.17	29.04.17
EG1/17	29.05.17	20.09.17	25.09.17	07.10.17
EG1/17 EG2/17				
EG2/17				
EG2/17	y inclusive samp	le material, net prices	plus VAT	
EG2/17	ey inclusive samp		plus VAT ch additional pair of sar	nples 2

Ethylglucuronide

> Information

Ethanol ET

Survey	Application	Sample	survey p	period
	deadline	dispatch date	from	to
ET1/17	09.01.17	25.01.17	30.01.17	11.02.17
ET2/17	03.04.17	19.04.17	24.04.17	06.05.17
ET3/17	10.07.17	26.07.17	31.07.17	12.08.17
ET4/17	02.10.17	18.10.17	23.10.17	04.11.17

Fee for each survey inclusive sample material, net prices plus VAT	
	38,00 €

	each additional pair of samples	20,00 €
Sample material		
serum, liquid, 2 samples each 2 ml		

serum, liquid, 2 s

Analyte

ethanol

Information

The registration form for this survey you will find on page 61/62.

Glycated hemoglobin GH

Survey	Application	Sample	survey	period
	deadline	dispatch date	from	to
GH1/17	09.01.17	25.01.17	30.01.17	11.02.17
GH2/17	10.04.17	26.04.17	02.05.17	13.05.17
GH3/17	26.06.17	12.07.17	17.07.17	29.07.17
GH4/17	02.10.17	18.10.17	23.10.17	04.11.17

Fee for each surv	ey inclusive sample materi	al, net prices plus VAT	
		each additional pair of samples	47,00 € 34,00 €
Sample material			
lyophilized full bloc	od or hemolysate, 2 samples	each 0,5 ml	
Analytes			
Hb A1	Hb A1c		
Information			

Information

The registration form for this survey you will find on page 61/62.

Glucose (wet and POCT/dry chemistry) GL

Survey	Application deadline	Sample dispatch date	survey from	period to
GL1/17	28.11.16	14.12.16	02.01.17	14.01.17
GL2/17	06.03.17	22.03.17	27.03.17	08.04.17
GL3/17	29.05.17	13.06.17	19.06.17	01.07.17
GL4/17	04.09.17	20.09.17	25.09.17	07.10.17

each additional pair of samples 18,00 Sample material serum, lyophilized, 2 samples each 2 ml	Fee for each survey inclusive sample material, net prices plus VAT				
serum, lyophilized, 2 samples each 2 ml	each additional pair of samples	30,00 € 18,00 €			
	Sample material				
If special blood specifients are available we will use them instead of serum.	serum, lyophilized, 2 samples each 2 ml If special blood specimens are available we will use them instead of serum.				

Analyte

glucose

Information

The survey "Glucose" is offered to laboratories which determine glucose only. If further clinical chemistry analytes are to be determined, participation in a "Clinical chemical analytes in serum" survey is suggested (KS or TR). This survey is especially recommended for laboratories and practices using glucose measuring instruments, which operate on the basis of pre-portioned reagents (Unit-use) (e. g. Accucheck, Accutrend, Ascensia Elite, HemoCue etc.).

The registration form for this survey you will find on page 61/62.

R Coagula	ition			
Survey	Application deadline	Sample dispatch date	survey from	period to
GR1/17	16.01.17	01.02.17	06.02.17	18.02.17
GR2/17	18.04.17	03.05.17	08.05.17	20.05.17
GR3/17	03.07.17	19.07.17	24.07.17	05.08.17
GR4/17	02.10.17	18.10.17	23.10.17	04.11.17

€ Fee for each survey inclusive sample r	naterial, net prices plus VAT		
	evaluation pair an	alytical results	
		1-5	54,00 €
		6-10	61,50 €
	each additional 5 pairs of an	2	7,50 €
	each additional p	pair of samples	34,00 €
Sample material			
plasma, lyophilized, 2 samples each 1 ml			
> Analytes			
antithrombin III (AT III), activity and conce	entration factor II	factor XI	
fibrinogen	factor V	factor XII	
INR	factor VII	factor XIII	
prothrombin time (PT, Quick)	factor VIII		
activated partial thromboplastin time (aP	T) factor IX		
thrombin time	factor X		

Information

The registration form for this survey you will find on page 61/62.

HA Hematology - Full blood count

Survey	Application deadline	Sample dispatch date	survey from	period to
HA1/17	09.01.17	31.01.17	01.02.17	08.02.17
HA2/17	10.04.17	09.05.17	10.05.17	17.05.17
HA3/17	26.06.17	18.07.17	19.07.17	26.07.17
HA4/17	18.09.17	10.10.17	11.10.17	18.10.17

Fee for each survey inclusive sample mat	erial, net prices plus VAT		
	each additio	nal pair of samples	44,00 € 33,00 €
Sample material			
prepared blood, liquid, 2 samples each 2 ml			
Analytes			
erythrocyte count hematocrit (packed cell volume) hemoglobin	leukocyte count MCH MCHC	MCV platelet count	

Information

For the automatic differential count of the leukocytes please order the survey AD. These samples can not be used for the investigation with QBC systems. The registration form for this survey you will find on page 61/62.

HM Hormones - Group 1

Survey	Application	Sample	survey p	period
	deadline	dispatch date	from	to
HM1/17	12.12.16	04.01.17	09.01.17	28.01.17
HM2/17	20.03.17	05.04.17	10.04.17	29.04.17
HM3/17	12.06.17	28.06.17	03.07.17	22.07.17
HM4/17	28.08.17	13.09.17	18.09.17	07.10.17

		each additional 4 pair	ir analytical results 1-4 5-8 rs analytical results nal pair of samples	47,50 € 51,50 € 4,00 € 32,00 €
Sample material				
serum, lyophilized,	2 samples each 3 ml			
Analytes				
aldosterone cortisol DHEA-S	estradiol-17β ferritin progesterone	17-OH-progesterone TBG testosterone	T3, free T3, total T4, free	T4, total TSH

Information

steroid hormones, thyroid hormones

Free estriol can be determined only in the survey for pregnancy diagnostic (SD).

The registration form for this survey you will find on page 63/64.

HP Hormones - Group 2

Survey	Application	Sample	survey period	
	deadline	dispatch date	from	to
HP1/17	12.12.16	04.01.17	09.01.17	28.01.17
HP2/17	20.03.17	05.04.17	10.04.17	29.04.17
HP3/17	12.06.17	28.06.17	03.07.17	22.07.17
HP4/17	28.08.17	13.09.17	18.09.17	07.10.17

	evaluation pair analytical results 1-2 33,50 €			
	e	evaluation pair analytical re	sults	33,50 € 37,50 € 4,00 € 22,50 €
			1-2	33,50 €
			3-6	37,50 €
	each additi	onal 4 pairs of analytical re	sults	4,00 €
		each additional pair of san	nples	22,50 €
> Sample material				
serum, lyophilized, 2 samples each 3 ml				
> Analytes				
ferritin	IGF-1	parathormone	SHBG	
folic acid	IGFBP-3	prolactin	vitamin B ₁₂	
FSH	insulin	renin / renin-activity	12	

LH

Information

hGH (somatotropin/growth hormone)

IG Serum proteins

Survey	Application Sample		survey period	
	deadline	dispatch date	from	to
IG1/17	27.12.16	10.01.17	16.01.17	28.01.17
IG2/17	03.04.17	18.04.17	24.04.17	06.05.17
IG3/17	19.06.17	04.07.17	10.07.17	22.07.17
IG4/17	11.09.17	26.09.17	02.10.17	14.10.17

Fee for each survey inclusive sample material, net prices plus VAT

evaluation pair analytical results	
1-2	43,00 €
3-6	47,00 €
each additional 4 pairs analytical results	4,00 €
each additional pair of samples	32,00 €

Sample material

serum, liquid, 2 samples each 1 ml

Analytes

albumin	CRP	haptoglobin	IgM
α1-antitrypsin	cystatin C	IgA	prealbumin
α1-glycoprotein	C3 complement	IgE	transferrin
coeruloplasmin	C4 complement	IgG	sol. transferrin receptor
		5	CRP qualitative

Information

The registration form for this survey you will find on page 63/64.

IS Immunophenotyping (flow cytometry) Application Survey Sample survey period deadline dispatch date from to IS1/17 30.01.17 20.02.17 23.02.17 21.02.17 IS2/17 21.08.17 11.09.17 12.09.17 14.09.17

Fee for each survey inclusiv	e sample material, net	t prices plus VAT, plus special freight	
		each additional pair of samples	40,00 € 25,50 €
Sample material			
prepared blood samples, liquid	d , 2 samples with differ	ent analyte concentrations each about 2 ml	
Analytes			
B-cells leukocyte count	NK-cells T-cells	T-suppressor cells HLA-B27	

Information

lymphocyte count

The samples have only a very limited stability and are sent to you therefore with an express or parcel courier. The costs will be charged additionally.

The registration form for this survey you will find on page 63/64.

KL Clinical chemical analytes in cerebrospinal fluid (CSF)

T-helper cells

Survey	Application deadline	Sample dispatch date	survey period from to	
KL1/17	02.01.17	18.01.17	23.01.17	04.02.17
KL2/17	13.03.17	29.03.17	03.04.17	15.04.17
KL3/17	06.06.17	21.06.17	26.06.17	08.07.17
KL4/17	04.09.17	20.09.17	25.09.17	07.10.17

			each additional set	of samples	24,00 €
Sample material					
CSF, lyophilized serum, lyophilized	2 samples e 2 samples e				
Analytes					
albumin total protein	glucose lactate	lgG IgA	lgM quotients	indices diagnoses	

Information

The additional serum samples serve to calculate the corresponding quotients. The registration form for this survey you will find on page 63/64.

KS Clinical chemical analytes in serum "wet chemistry"

Survey	Application deadline	Sample	survey period	
	deadline	dispatch date	from	to
KS1/17	28.11.16	14.12.16	02.01.17	07.01.17
KS2/17	23.01.17	08.02.17	13.02.17	18.02.17
KS3/17	06.03.17	22.03.17	27.03.17	01.04.17
KS4/17	24.04.17	10.05.17	15.05.17	27.05.17
KS5/17	06.06.17	21.06.17	26.06.17	01.07.17
KS6/17	17.07.17	02.08.17	07.08.17	12.08.17
KS7/17	11.09.17	27.09.17	02.10.17	07.10.17
KS8/17	16.10.17	31.10.17	06.11.17	11.11.17

Fee for each survey inclusive sample material, net prices plus VAT

evaluation pair analytical results	
1-8	42,00 €
9-12	45,00 €
each additional 4 pairs analytical results	3,00 €
each additional pair of samples	23,00 €

Sample material

serum, lyophilized, 2 samples each 5 ml

Analytes

α -amylase α -HBDH, lactate dehydrogenase-1- isoenzyme albumin (chem.) albumin (elektrophoresis) alkaline phosphatase ALT, alanine aminotransferase (GPT) AST, aspartate aminotransferase (GOT) bilirubin, direct bilirubin, total calcium calcium, ionized chloride cholesterol cholinesterase	CK, creatine kinase iron γ -globulin (electrophoresis) γ -GT, L- γ -glutamyl-transferase protein, total GLDH, glutamate dehydrogenase glucose uric acid urea potassium creatinine copper lactate LDH, lactate dehydrogenase	lipase lithium magnesium sodium osmolality pancreatic amylase phosphorus, inorganic acid phosphatase, total acid phosphatase, prostate (only enzyme activity) triglycerides
---	--	--

Information

The registration form for this survey you will find on page 63/64.

42.00 €

KU Clinical chemical analytes in urine

Survey	Application	Sample	survey period	
	deadline	dispatch date	from	to
KU1/17	02.01.17	18.01.17	23.01.17	04.02.17
KU2/17	13.03.17	29.03.17	03.04.17	15.04.17
KU3/17	06.06.17	21.06.17	26.06.17	08.07.17
KU4/17	04.09.17	20.09.17	25.09.17	07.10.17

Fee for each survey inclusive sample material, net prices plus VAT	
	41,00 €

		each additional pair	of samples	27,00 €
Sample material				
urine, lyophilized, 2 samp	les each 5 ml			
Analytes				
albumin α 1-microglobulin α 2-macroglobulin calcium, total chloride citrate protein, total glucose uric acid	urea IgG potassium creatinine magnesium sodium osmolatity oxalate phosphorus, inorganic	Test strip bilirubin ketone pH protein glucose hemoglobin leukocytes nitrite	specific gravity urobilinogen	

Information

The test for pregnancy from urine will be offered in a separate survey. Please see at KUST. A diagnosis of proteinuria can also be given. Clinical information will be available. The registration form for this survey you will find on page 63/64.

Survey	Application	Sample	survey	period
-	deadline	dispatch date	from	to
LP1/17	23.01.17	08.02.17	13.02.17	25.02.17
LP2/17	10.04.17	26.04.17	02.05.17	13.05.17
LP3/17	26.06.17	12.07.17	17.07.17	29.07.17
LP4/17	18.09.17	04.10.17	09.10.17	21.10.17

i oo ioi oacii oairoj iiioiaoi	re campie material, net		
		each additional pair of samples	45,00 € 27,00 €
Sample material			
serum, lyophilized, 2 samples	s each 3 ml		
Analytes			
apolipoproteins (A, B)	homocysteine	lipoprotein(a)	
cholesterol	LDL	triglycerides	
HDL			

Information

rn screening			
Application deadline	Sample dispatch date	survey from	period to
09.01.17	25.01.17	30.01.17	18.02.17
27.03.17	11.04.17	18.04.17	06.05.17
19.06.17	05.07.17	10.07.17	29.07.17
04.09.17	20.09.17	25.09.17	14.10.17
	09.01.17 27.03.17 19.06.17	Application deadline Sample dispatch date 09.01.17 25.01.17 27.03.17 11.04.17 19.06.17 05.07.17	Application deadline Sample dispatch date survey from 09.01.17 25.01.17 30.01.17 27.03.17 11.04.17 18.04.17 19.06.17 05.07.17 10.07.17

	each additional set of samples	43,00 € 26,00 €
> Sample material		
filter papers, each with 2 dried blood spots		
> Analytes		
TSH 17-OH-progesterone		

PAP

IRT

Information

The registration form for this survey you will find on page 63/64.

OH Hemoglobin derivates

Survey	Application	Sample	survey period	
	deadline	dispatch date	from	to
OH1/17	02.01.17	18.01.17	23.01.17	04.02.17
OH2/17	27.03.17	11.04.17	18.04.17	29.04.17
OH3/17	10.07.17	26.07.17	31.07.17	12.08.17
OH4/17	02.10.17	18.10.17	23.10.17	04.11.17

Fee for each survey inclusive sample material, net prices plus VAT					
			34,00 €		
		each additional pair of	samples 18,00 €		
Sample material					
hemolysate, 2 samp	les each 2 ml				
Analytes					
hemoglobin (total)	oxyhemoglobin (HbO ₂)	carboxyhemoglobin (COHb)	methemoglobin (metHb)		
Information					

The registration form for this survey you will find on page 63/64.

OS Bone metabolism

Survey	Application	Sample	survey	period
	deadline	dispatch date	from	to
OS1/17	21.01.17	11.04.17	18.04.17	29.04.17
OS2/17	29.05.17	20.09.17	25.09.17	07.10.17

	Fee for each survey inclusive sample material, net prices plus VAT	
		85,00 €
	each additional pair of samples	48,00 €
	Sample material	
	serum, lyophilized, 2 samples each 2 ml	

> Analyte

osteocalcin, bone specific alkaline phosphatase (BAP), CTx (CrossLaps) and P1NP

Information

PH Photometer control

Survey	Application	Sample	survey p	period
	deadline	dispatch date	from	to
PH1/17	16.01.17	01.02.17	06.02.17	18.02.17
PH2/17	14.08.17	30.08.17	04.09.17	16.09.17

			30.00€
		each additional set of samples	30,00 € 20,00 €
nple material			
tery coloured solutio	ns, 6 ampoules each 10 n	nl	
ve lengths			
) nm	340 nm	546 nm	
) nm	365 / 366 nm	560 nm	
l nm	405 nm		
))	rery coloured solution re lengths nm nm	rery coloured solutions, 6 ampoules each 10 n re lengths nm 340 nm nm 365 / 366 nm	re lengths nm 340 nm 546 nm nm 365 / 366 nm 560 nm

Information

The participant measures the absorption of the coloured solutions.

The survey is an instrument control and can also aid in detecting the smaller inaccuracies of a photometer before they are identified in analyses results.

Only the wave lengths listed can be tested.

The registration form for this survey you will find on page 63/64.

RE Reticulocytes

Survey	Application deadline	Sample dispatch date	survey from	period to
RE1/17	17.10.16	31.01.17	01.02.17	08.02.17
RE2/17	10.04.17	09.05.17	10.05.17	17.05.17
RE3/17	26.06.17	18.07.17	19.07.17	26.07.17
RE4/17	18.09.17	10.10.17	11.10.17	18.10.17

	Fee for each survey inclusive sample material, net prices plus VAT	
		52,00€
	each additional pair of samples	36,00 €
	Sample material	
	blood preparation, liquid, 2 samples each about 1 ml	
	Analytes	

reticulocyte count

Information

The samples can be used for a counting by visual microscopy or by automated cell counting. The registration form for this survey you will find on page 63/64.

RF Rheumatoid factors

Survey	Application	Sample	survey	period
	deadline	dispatch date	from	to
RF1/17	06.02.17	22.02.17	27.02.17	11.03.17
RF2/17	24.04.17	10.05.17	15.05.17	27.05.17
RF3/17	17.07.17	02.08.17	07.08.17	19.08.17
RF4/17	18.09.17	04.10.17	09.10.17	21.10.17

material	fee	additional set
set 1	35,50 €	21,00€
set 2	24,00 €	17,50€
set 1 and set 2	47,50 €	38,50€

Sample material

serum, lyophilized, 2 samples each 1 ml

Analytes
set 1
rheumatoid factors
anti-CCP-Ab (anti-cyclic citrullinated peptide antibodies)
IgA-RF
IgG-RF
IaM-RF

qualitative and quantitative

qualitative and quantitative

B

Information

anti-streptolysin O

set 2

The registration form for this survey you will find on page 63/64.

SA Thyroid antibodies

Survey	Application	Sample	survey	period
	deadline	dispatch date	from	to
SA1/17	12.12.16	08.03.17	13.03.17	25.03.17
SA2/17	22.05.17	09.08.17	14.08.17	26.08.17

Fee for each su	rvey inclusive sample material, net pri	ces plus VAT	
		each additional pair of samples	47,00 € 34,00 €
Sample materia	ıl		
serum, lyophilize	ed, 2 samples each 1 ml		
Analytes			
TSH-R Ab: TPO Ab: TG Ab:	thyrotropin-receptor antibodies (TR Ab) thyroid peroxidase antibodies (TPO Ab) thyroglobulin antibodies (TG Ab)		

Information

The registration form for this survey you will find on page 63/64.

SD Pregnancy diagnostic

Survey	Application deadline	Sample dispatch date	survey from	period to
SD1/17	12.12.16	04.01.17	09.01.17	28.01.17
SD2/17	20.03.17	05.04.17	10.04.17	29.04.17
SD3/17	12.06.17	28.06.17	03.07.17	22.07.17
SD4/17	28.08.17	13.09.17	18.09.17	07.10.17

Fee for each survey inclusive sample material, net prices plus VAT					
material	fee	additional set			
set 1	39,00 €	22,00 €			
set 2	35,00 €	25,00 €			
set 1 and set 2	65,00 €	47,00€			

Sample material

serum, lyophilized

set 1: 2 samples each 2 ml set 2: 2 samples each 1 ml

In set 2 (free estriol) nativ, human samples are used.

Analytes

set 1 AFP anti-Müllerian hormone (AMH) hCG free β -hCG PAPP-A set 2 free estriol

Information

The samples offered in this survey will contain analytes in a concentration range relevant for pregnancy diagnostic. For the qualitative test for pregnancy please order the survey KUST. The registration form for this survey you will find on page 63/64.

SP Trace elements in urine

Survey	Application	Sample	survey	period
2	deadline	dispatch date	from	to
SP1/17	06.02.17	22.02.17	27.02.17	18.03.17
SP2/17	24.07.17	09.08.17	14.08.17	02.09.17

Fee for each survey inclusive sample material, net prices plus VAT					
			each additional pair o	f samples	48,00 € 34,00 €
Sample material	I				
urine, lyophilized	, 2 samples each 10	(2 × 5) ml			
Analytes					
aluminium arsenic cadmium	chromium cobalt copper	fluoride iron lead	manganese mercury nickel	selenium zinc	

> Information

The registration form for this survey you will find on page 65/66.

SV Saliva diagnostic

Survey	Application	Sample	survey p	period
	deadline	dispatch date	from	to
SV1/17	23.01.17	11.04.17	18.04.17	29.04.17
SV2/17	29.05.17	20.09.17	25.09.17	07.10.17

Fee for each survey inclusive sample material, net prices plus VAT		
each additional pair of samples	32,00 € 22,00 €	
Sample material		
saliva preparation, liquid or lyophilized, 2 samples each 2 ml		
Analyte		
cortisol, 17-OH-progesterone		

Information

Survey	Application deadline	Dispatch date	Closing date	
TH1/17		28.02.17	01.04.17	
TH2/17	07 40 40	30.05.17	01.07.17	
TH3/17	07.12.16	22.08.17	23.09.17	
TH4/17		07.11.17	09.12.17	
Please note, t	hat you can order only all	material, net prices plus V the two resp. four surveys o es a year) is not possible in t	f the year together!	F
		ssion via internet/report intern via internet/report internet+p		87,5 137,5
	The followi	ng prices are valid in each	case for all four surveys: Thrombophilia module I Thrombophilia module II	350,0 135,0
Von W	/illebrand Faktor module (a	antigen, activity, collagen bind	Antiphospholipid Antibodies	135,0 135,0 123,0 157,5 123,0
		Fibrinolysis Unfractionated F Low-Molecular Weight F	(Plasminogen, Antiplasmin) parameters II (t-PA, PAI-1) leparin Monitoring (anti-Xa) leparin Monitoring (anti-Xa)	123,0 123,0 123,0 114,0 114,0
	The follow	ing prices are valid in each	a case for all two surveys: Faktor VIII Inhibitor	138,0
			Thrombin Generation Test ADAMTS-13 (inhibitor)	132,5 80,0
	The fo	bllowing prices are valid in	Factor IX Inhibitor each case for one survey HIT - Immunological assays HIT - Functional assays	138,0 82,5 96,5
Sample mate	rial			
plasma, huma	an, lyophilized, ca. 0,5 - 1 r	nl (1 or 2 sample(s) each)		
	er year: TH1/17, TH2/17, T	FH3/17, TH4/17		
Analytes 4 pe	ia module I			
Thrombophil Includes an a Antithrom Protein C	bin (activity and antigen) (activity [chromogenic and		Protein S activity Protein S antigen (free and t	otal)
Thrombophil Includes an a Antithrom Protein C Thrombophil Lupus Antico Von Willebra ADAMTS-13 Factor XIII	bin (activity and antigen) (activity [chromogenic and ia module II APC Resistan bagulant / Antiphospholi Ind Factor module (antige (activity and antigen)	d clotting] and antigen) nce bide Antibodies n, activity, collagen binding, r	Protein S activity Protein S antigen (free and t	otal)
Thrombophil Includes an a Antithrom Protein C Thrombophil Lupus Antico Von Willebra ADAMTS-13 Factor XIII Fibrinolysis Unfractionate	bin (activity and antigen) (activity [chromogenic and ia module II APC Resista bagulant / Antiphospholi nd Factor module (antige	d clotting] and antigen) nce bide Antibodies n, activity, collagen binding, r n, Antiplasmin)) nti-Xa)	Protein S activity Protein S antigen (free and t	otal)
Thrombophil Includes an a Antithrom Protein C Thrombophil Lupus Antico Von Willebra ADAMTS-13 Factor XIII Fibrinolysis Unfractionate	bin (activity and antigen) (activity [chromogenic and ia module II APC Resistan bagulant / Antiphospholig and Factor module (antige (activity and antigen) parameters I (Plasminoge parameters II (t-PA, PAI-1 ed Heparin Monitoring (a ar Weight heparin Monitor	d clotting] and antigen) nce bide Antibodies n, activity, collagen binding, r n, Antiplasmin)) nti-Xa)	Protein S activity Protein S antigen (free and t	otal)
Thrombophil Includes an a Antithrom Protein C Thrombophil Lupus Antico Von Willebra ADAMTS-13 Factor XIII Fibrinolysis Unfractionate Low-Molecul Analytes 2 pc Faktor VIII In Thrombin Ge ADAMTS-13	bin (activity and antigen) (activity [chromogenic and ia module II APC Resistan bagulant / Antiphospholig and Factor module (antige (activity and antigen) parameters I (Plasminoge parameters II (t-PA, PAI-1 ed Heparin Monitoring (a ar Weight heparin Monitor	d clotting] and antigen) nce bide Antibodies n, activity, collagen binding, r n, Antiplasmin)) nti-Xa) bring (anti-Xa)	Protein S activity Protein S antigen (free and t	otal)

ß

Information

In cooperation with the Dutch organization ECAT the Reference Institute for Bioanalytics provides special surveys for thrombophilia screening.

The preparation of the survey material, what is in most cases native patient material, the mailing of samples and the evaluation is done by our colleagues from the Netherlands.

Sample material

The samples will consist of lyophilized human plasma with different volume (0,5 to 1 ml).

Per analyte or set of analytes you will get one or two sample(s).

Please note our deadline for the order and please use for the applications the special application form! We can not accept cancellations during the annual programme.

The result submission is only possible via internet.

The registration form for this survey you will find on page 59/60.

TM Tumor markers

Survey	Application	Sample	survey period	
	deadline	dispatch date	from	to
TM1/17	12.12.16	04.01.17	09.01.17	28.01.17
TM2/17	20.03.17	05.04.17	10.04.17	29.04.17
TM3/17	12.06.17	28.06.17	03.07.17	22.07.17
TM4/17	28.08.17	13.09.17	18.09.17	07.10.17

evaluation pair analytical results	
1-2	41,00 €
3-6	46,00 €
each additional 4 pairs of analytical results	5,00 €
each additional pair of samples	33,00 €

Sample material

serum, lyophilized, 2 samples each 2,5 ml

Analytes

CA 72-4hCGcPSA (complexed PSA)TPACA 125NSEPSA freeTPS	••••			
---	------	--	--	--

Information

The registration form for this survey you will find on page 65/66.

TR Clinical chemical analytes in serum "dry chemistry"

Survey	Application deadline	Sample dispatch date	survey p from	period to
TR1/17	28.11.16	14.12.16	02.01.17	14.01.17
TR2/17	06.03.17	22.03.17	27.03.17	08.04.17
TR3/17	19.06.17	05.07.17	10.07.17	22.07.17
TR4/17	18.09.17	04.10.17	09.10.17	21.10.17

evaluation pair analytical results	
1-8	

each additional 4 pairs of analytical results

39,50 €
43,50 €
4,00 €
22.00 €

9-12

	each additional pair of samples		
Sample material serum, lyophilized, 2 samples each 5 ml			
Analytes			
 α-amylase albumin alkaline phosphatase ALT, alanine-aminotransferase (GPT) AST, aspartate-aminotransferase (GOT) bilirubin, total calcium chloride cholesterol cholinesterase CK, creatine kinase 	iron γ-GT, L-γ-glutamyl transferase protein, total glucose uric acid urea potassium creatinine lactate LDH, lactate dehydrogenase lipase	lithium magnesium sodium pancreatic amylase phosphorus inorganic triglycerides	

Information

This offer is addressed to users of Vitros and Reflotron systems and other "dry chemistry" instruments. The registration form for this survey you will find on page 65/66.

VT Vitamins and analgesics

Survey	Application	Sample	survey	period
	deadline	dispatch date	from	to
VT1/17	20.02.17	08.03.17	13.03.17	25.03.17
VT2/17	24.07.17	09.08.17	14.08.17	26.08.17

€ Fee for each s	survey inclusive sample material, net prices plus	VAT	
	each ac	dditional pair of samples	39,00 € 24,00 €
Sample mater	ial		
serum, lyophili	zed, 2 samples each 3 ml		
> Analytes			
vitamin A vitamin B ₆ vitamin B ₁₂ vitamin B ₁ vitamin D vitamin E	(retinol) (pyridoxal-5-phosphate) (cyanocobalamin) (thiamine) (D3, 25-OH-cholecalciferol), 1,25-(OH) ₂ -D3 (tocopherol) and vitamin D total	folic acid salicylic acid paracetamol / ace	taminophen

Information

ZL Cell count in cerebrospinal fluid (CSF)

Survey	Application	Sample	survey	period
	deadline	dispatch date	from	to
ZL1/17	31.10.16	01.03.17	06.03.17	11.03.17
ZL2/17	19.06.17	20.09.17	25.09.17	30.09.17

€ Fee for each survey inclusive sample material, net prices plus VAT					
	63,50 €				
each additional pair of samples	45,00 €				
Sample material					

cerebrospinal fluid, 2 samples each about 2 ml

Analytes

erythrocyte count leukocyte count

Information

In this survey erythrocytes (red cells) and leukocytes (white cells) can be counted with visual methods (microscope) or electronic methods from a cerebrospinal fluid.

The registration form for this survey you will find on page 65/66.

Survey	Application	Sample	survey	period
-	deadline	dispatch date	from	to
ZY1/17	06.02.17	22.02.17	27.02.17	11.03.17
ZY2/17	18.04.17	03.05.17	08.05.17	20.05.17
ZY3/17	17.07.17	02.08.17	07.08.17	19.08.17
ZY4/17	18.09.17	04.10.17	09.10.17	21.10.17

		each additior	nal pair of samples	41,00 € 25,00 €
Sample material				
serum, lyophilized, 2	samples	each 2 ml		
Analytes				
Interleukin-6 Interleukin-8 Interleukin-10	(IL-6) (IL-8) (IL-10)	lipopolysaccharide-binding-protein (LBP) procalcitonin (PCT) soluble IL-2 receptor (sIL-2R) tumor necrosis factor-alpha (TNFα)	Additionally PCT can determined with half procedures.	also be quantitative

Information

Qualitative determinations

Al Antinuc	lear antibodies				
Survey	Application deadline	Sample dispatch date		survey per from	iod to
AI1/17	27.12.16	01.03.17	06.03.1	7	18.03.17
AI2/17	03.07.17	06.09.17	11.09.17	7	23.09.17
€ Fee for each su	Irvey inclusive sampl	e material, net pric	es plus VAT		
			material set 1 set 2 set 1 and set 2	fee 69,00 € 69,00 € 123,00 €	additional se 42,00 (42,00 (84,00 (
Sample materia	al				
serum/plasma,		t 1: about 6 samples t 2: about 6 samples			
Analytes					
ds-DNA-ab	ar ab) e antinuclear ab) rophil cytoplasmatic ab	SMA LKM-) GBM Antip Celia	(antimitochondrial (smooth muscle al -1 (liver-kidney-mic (glomerular base hospholipide ab k disease ab oneural ab	o) rosomes)	

Information

The registration form for this survey you will find on page 65/66.

AL Allergol	ogy			
Survey	Application deadline	Sample dispatch date	survey from	period to
AL1/17	30.01.17	15.02.17	20.02.17	04.03.17
AL2/17	24.04.17	10.05.17	15.05.17	27.05.17
AL3/17	17.07.17	02.08.17	07.08.17	19.08.17
AL4/17	18.09.17	04.10.17	09.10.17	21.10.17

Fee for each survey inclusive sample material, net prices plus VAT		
material	fee	additional set
set 1	25,00 €	11,00 €
set 2	57,50 €	38,00€
set 1 and set 2	67,50 €	49,00 €

Sample material
serum, lyophilized
serum, lyophilized

set 1: 2 samples each 1 ml set 2: 2 samples each 1 ml for IgE total for specific IgE antibodies

The volume of the specimens in some cases may be different depending on the producer.

The samples for the determination of specific IgE-antibodies (set 2) contain allergens from inhallation, food and insects. Expected the following allergens will be offered (changes possible):

AL1/17: birch (t3), mites (d1), Hazelnut (f17), honey bee venom (i1), whear flour (f4), apple (f49)

AL2/17: blue grass (g8), cat epithelia (e1), celery (f85), wasp venom (i3), cow's milk protein (f2), mites (d2)

AL3/17: birch (t3), mites (d1), peanut (f13), honey bee venom (i1), rye flour (f5), mugwort (w6)

AL4/17: blue grass (g8), dog danders (e5), celery (f85), wasp venom (i3), rye, cultivated (g12), soybean (f14)

Analytes

IgE specific IgE antibodies

Information

From a large number of possible IgE-antibodies we will supply for investigation changing groups of antibodies. It is also possible to give a classification of the stage of sensibilisation. The registration form for this survey you will find on page 65/66.

Survey	Application	Sample	survey p	eriod
	deadline	dispatch date	from	to
BorrBimm1/17	03.04.17	17.05.17	22.05.17	03.06.17
BorrBimm2/17	21.08.17	04.10.17	09.10.17	21.10.17
Fee for each surve	y inclusive samp	le material, net prices plus \	/AT	
		each addit	ional set of samples	45,00 ÷ 25,00 ÷
Sample material				
4 liquid samples of	defibrinated plasn	na or serum		
Analytes				
Anti-Borrelia burgd	orferi IgG	Anti-Borrelia burgdorferi IgM	Anti-Borre	lia burgdorferi total
		eight charges will be invoice you will find on page 65/66.	d possibly.	
For deliveries abro The registration for	m for this survey y		d possibly.	
For deliveries abro The registration for			d possibly.	
For deliveries abro The registration for	m for this survey y		d possibly. survey po from	eriod to
For deliveries abreation for The registration for CMVimm	m for this survey y MV serology Application	rou will find on page 65/66. Sample	survey p	
For deliveries abreating The registration for CMVimm Closed Survey	m for this survey y MV serology Application deadline	rou will find on page 65/66. Sample dispatch date	survey po	to
For deliveries abreation for The registration for CINVimm CISURVEY	m for this survey y MV serology Application deadline 09.01.17 26.06.17	vou will find on page 65/66. Sample dispatch date 15.03.17	survey po from 20.03.17 04.09.17	to 01.04.17 16.09.17
For deliveries abreation for The registration for CINVimm CISURVEY	m for this survey y MV serology Application deadline 09.01.17 26.06.17	Sample dispatch date 15.03.17 30.08.17	survey po from 20.03.17 04.09.17	to 01.04.17 16.09.17 88,00 4
For deliveries abreation for The registration for CINVimm CISURVEY	m for this survey y MV serology Application deadline 09.01.17 26.06.17	Sample dispatch date 15.03.17 30.08.17	survey po from 20.03.17 04.09.17 /AT	to 01.04.17 16.09.17 88,00 4
For deliveries abr The registration for CMVimm Cl Survey CMVimm1/17 CMVimm2/17 Fee for each surve	m for this survey y MV serology Application deadline 09.01.17 26.06.17 y inclusive samp	Sample dispatch date 15.03.17 30.08.17 Ile material, net prices plus V each addit	survey po from 20.03.17 04.09.17 /AT	to 01.04.17 16.09.17 88,00 4
For deliveries abreation for The registration for CMVimm Cl Survey CMVimm1/17 CMVimm2/17 Fee for each surve Sample material	m for this survey y MV serology Application deadline 09.01.17 26.06.17 y inclusive samp defibrinated plasn	Sample dispatch date 15.03.17 30.08.17 Ile material, net prices plus V each addit	survey po from 20.03.17 04.09.17 /AT	to 01.04.17 16.09.17 88,00 4

For deliveries abroad additional freight charges will be invoiced possibly. The registration form for this survey you will find on page 65/66

DF Hematology - Differential blood count

Survey	Application	Sample	survey	period
	deadline	dispatch date	from	to
DF1/17	09.01.17	25.01.17	30.01.17	11.02.17
DF2/17	03.04.17	19.04.17	24.04.17	06.05.17
DF3/17	03.07.17	19.07.17	24.07.17	05.08.17
DF4/17	11.09.17	27.09.17	02.10.17	14.10.17

	Fee for each survey inclusive sample material, net prices plus VAT					
		each additional pair of samples	40,50 € 20,50 €			
	Sample material					
	2 bloo	2 blood slides, stained Pappenheim				
	Information					
	The re	egistration form for this survey you will find on page 65/66.				
26		Surveys of the RfB				

DS Drug screening in urine

Survey	Application deadline	Sample dispatch date	survey p from	period to
DS1/17	30.01.17	15.02.17	20.02.17	04.03.17
DS2/17	24.04.17	10.05.17	15.05.17	27.05.17
DS3/17	10.07.17	26.07.17	31.07.17	12.08.17
DS4/17	18.09.17	04.10.17	09.10.17	21.10.17

	each additional p	pair of samples	57,00 € 33,00 €
Sample material			
urine, lyophilized, 2 samples each 10 ml			
Analytes			
amphetamine etc.(about 30 different)barbiturates(about 30 different)benzodiazepines(about 50 different)cannabinoidscocain/metab.LSDLSD	methadon/metab. methaqualon/metab. opiates/opioide phencyclidine propoxyphene tricycl. antidepressants	(about 30 different) (about 10 different)	

Information

Per survey the samples do contain selected drugs from a lot of substances of a drug group.

The parameters specified in this ring trial are to be determined primarily by means of qualitative immunoassays. In this ring trial, users of chromatographic methods are required to merely provide the confirmatory analysis for one lead compound. We offer systematic toxicological analysis in the SX ring trial as well in the TX ring trial, which is also to be assessed clinically with a case history.

The registration form for this survey you will find on page 65/66.

Fee for each survey inclusive sample material, net prices plus VAT

EBVimm	Epstein-B	arr-Virus serolog	IУ	
Survey	Application deadline	Sample dispatch date	surve from	y period to
EBVimm1/17	27.01.17	01.03.17	06.03.17	17.03.17
EBVimm2/17	07.07.17	23.08.17	28.08.17	09.09.17

Fee for each survey inclusive sample material, net prices plus VAT					
		each additional set of samples	85,00 € 44,00 €		
Sample material					
plasma, 4 samples, each	500 µl				
Analytes					
EBV-EBNA EBV-VCA EBV-EA (early antigen)	IgG + IgM IgG + IgM IgG + IgM				
Information					

For deliveries abroad additional freight charges will be invoiced possibly. The registration form for this survey you will find on page 65/66.

HAVimm	HAV sero	ogy			
Survey	Application deadline	Sample dispatch date	surve from	ey period to	
HAVimm1/17	09.01.17	15.03.17	20.03.17	01.04	.17
HAVimm2/17	26.06.17	30.08.17	04.09.17	16.09	.17
			each additional set of	samples	44,00
Sample mate	erial				
4 liquid samp	les of defibrinated	l plasma or serum			
Analytes					
Anti-HAV IgG	ì	Anti-HAV IgM	Anti-HAV total		
Information					
E a se al a lla se al a	• • • • • • • • • • • • • • • • • • •	welferstelet sheeres			

For deliveries abroad additional freight charges will be invoiced possibly. The registration form for this survey you will find on page 65/66.

dispatch date	from	to
15.03.17	20.03.17	01.04.17
30.08.17	04.09.17	16.09.17
naterial, net prices p	lus VAT	
	30.08.17	

			each additional set of samples	44,00 €
Sample material				
4 liquid samples of	defibrinated pla	asma or serum		
Analytes				
HBsAg	Anti-HBs	Anti-HBc		
Information				

For delivering abread additio

For deliveries abroad additional freight charges will be invoiced possibly. The registration form for this survey you will find on page 65/66.

HBVimm2 HBV serology major

Survey	Application	Sample	survey	period
	deadline	dispatch date	from	to
HBVimm2 1/17	09.01.17	15.03.17	20.03.17	01.04.17
HBVimm2 2/17	26.06.17	30.08.17	04.09.17	16.09.17

Fee for each survey inclusive sample material, net prices plus VAT				
		each additional set of samples	118,00 € 58,00 €	
Untersuchungsma	terial			
4 liquid samples of defibrinated plasma or serum				
Analytes				
HBsAg Anti-HBs	Anti-HBc HBe	Anti-HBe Anti-HBc-IgM		
Information				

For deliveries abroad additional freight charges will be invoiced possibly. The registration form for this survey you will find on page 65/66.

HCV serology			
Application	Sample	survey from	period to
09.01.17	15.03.17	20.03.17	01.04.17
26.06.17	30.08.17	04.09.17	16.09.17
•	Application deadline 09.01.17	Application deadlineSample dispatch date09.01.1715.03.17	Application deadlineSample dispatch datesurvey p from09.01.1715.03.1720.03.17

	Fee for each survey inclusive sample material, net prices plus VAT	
--	--	--

	each additional set of samples	88,00 € 44,00 €
Sample material		

4 liquid samples of defibrinated plasma or serum

Analytes

Anti-HCV IgG + IgM

Information

For deliveries abroad additional freight charges will be invoiced possibly. The registration form for this survey you will find on page 65/66.

HerpVimm Herpes viruses serology

Survey	Application	Sample	survey	period
	deadline	dispatch date	from	to
HerpVimm1/17	27.01.17	01.03.17	06.03.17	17.03.17
HerpVimm2/17	07.07.17	23.08.17	28.08.17	09.09.17

Fee for each survey inclusive sample material, net prices plus VAT

set 1	80,00 €
set 2	80,00 €
set 1 + 2	130,00 €
each additional set of samples	44,00 €

Sample material

plasma, 4 samples, each 500 µl

Analytes

Set 1: HSV 1/2 IgG + IgM Set 2: VZV IgG + IgM

Information

For deliveries abroad additional freight charges will be invoiced possibly.

The registration form for this survey you will find on page 67/68.

HIVimm HIV serology

Survey	Application	Sample	survey	period
	deadline	dispatch date	from	to
HIVimm1/17	09.01.17	15.03.17	20.03.17	01.04.17
HIVimm2/17	26.06.17	30.08.17	04.09.17	16.09.17

Fee for each survey inclusive sample material, net prices plus VAT				
each additional set of sample	118,00 € s 58,00 €			
Sample material				
4 liquid samples of defibrinated plasma or serum				
Analytes				

Anti-HIV 1/2 Ak / Ag(p24)

Information

For deliveries abroad additional freight charges will be invoiced possibly. The registration form for this survey you will find on page 67/68.

HS Urinary calculus					
Survey	Application deadline	Sample dispatch date	survey from	period to	
HS1/17	30.01.17	15.02.17	20.02.17	04.03.17	
HS2/17	24.07.17	09.08.17	14.08.17	26.08.17	

	35,00 €
each additional set of samples	14,00 €

Sample material

4 samples of pulverized urinary calculus components, (pure, mixed, human stones)

Information

Together with the evaluation of the survey you will get IR-spectra, which you can collect for an IR-catalog. The registration form for this survey you will find on page 67/68.

HTLVimm Human T-lymphotropic virus

Survey	Application	Sample	survey p	period
	deadline	dispatch date	from	to
HTLVimm1/17	30.01.17	15.02.17	20.02.17	04.03.17
HTLVimm2/17	24.07.17	09.08.17	14.08.17	26.08.17

Fee for each survey inclusive sample material, net prices plus VAT				
each additional set of samples				
Sample material				
lyophilized plasma, 4 samples				
Analytes				

Human T-lymphotropic virus

Information

For deliveries abroad additional freight charges will be invoiced possibly. The registration form for this survey you will find on page 67/68.

IA Immunohematology for automated systems

Survey	Application	Sample	survey j	period
	deadline	dispatch date	from	to
IA1/17	16.01.17	07.02.17	08.02.17	18.02.17
IA2/17	27.03.17	18.04.17	19.04.17	29.04.17
IA3/17	10.07.17	01.08.17	02.08.17	12.08.17
IA4/17	25.09.17	17.10.17	18.10.17	28.10.17

Fee for each survey inclusive sample material, net prices plus VAT 81,00 € each additional set of samples 42,00 € Sample material whole blood, liquid 2 samples each about 3 ml Analytes AB0-system (blood groups) Cw antigen A-subgroups Kell antigen rhesus-factor (D-variants) direct Coombs' test rhesus-system (rhesus-formula) antibody test

Information

IH Immunohematology Major (extended offer)

Survey	Application deadline	Sample dispatch date	survey p from	period to
IH1/17	02.01.17	24.01.17	25.01.17	04.02.17
IH2/17	20.03.17	10.04.17	11.04.17	22.04.17
IH3/17	19.06.17	11.07.17	12.07.17	22.07.17
IH4/17	18.09.17	10.10.17	11.10.17	21.10.17

Fee for each survey inclusive sam	ple material, net prices plus	s VAT	
	each a	additional set of samples	58,00 € 30,00 €
Sample material			
erythrocyte suspension, liquid serum, liquid	2 samples each about 2 samples each about		
Analytes			
AB0-system (blood groups) A-subgroups rhesus-factor (D-variants) rhesus-system (rhesus-formula)	Cw antigen Kell antigen direct Coombs' test antibody test	antibody differentiation (serum) antibody titer	

Information

In this survey additionally to the analytes of the basic program (Minor) antibody differentiation is included. The registration form for this survey you will find on page 67/68.

IM Immunohematology Minor (basic programm)

Survey	Application deadline	Sample dispatch date	survey p from	period to
IM1/17	02.01.17	24.01.17	25.01.17	04.02.17
IM2/17	20.03.17	10.04.17	11.04.17	22.04.17
IM3/17	19.06.17	11.07.17	12.07.17	22.07.17
IM4/17	18.09.17	10.10.17	11.10.17	21.10.17

Fee for each survey inclusive sample material, net prices plus VAT

	each additio	nal set of samples	50,00 € 24,50 €
Sample material			
erythrocyte suspension, liquid serum, liquid	2 samples about 2 ml 2 samples about 3 ml		
Analytes			
AB0-system (blood groups) A-subgroups rhesus-factor (D-variants)	rhesus-system (rhesus-formula) Cw antigen	Kell antigen direct Coombs' test antibody test	

Information

The registration form for this survey you will find on page 67/68.

KUST Clinical chemistry from urine, test strip and pregnancy test, qualitative

Survey	Application	Sample	survey p	period
	deadline	dispatch date	from	to
KUST1/17	02.01.17	18.01.17	23.01.17	04.02.17
KUST2/17	13.03.17	29.03.17	03.04.17	15.04.17
KUST3/17	06.06.17	21.06.17	26.06.17	08.07.17
KUST4/17	04.09.17	20.09.17	25.09.17	07.10.17

		each additional pai	r of samples	22,00 15,00
Sample material				
urine, lyophilized o	ualitative, 2 samples each 5 m	1, investigation for test strips		
Analytes				
Test strip	pН	hemoglobin	pregnancy	
bilirubin	protein	leukocytes	specific gravity	
ketone	alucose	nitrite	urobilinogen	

Information

The registration form for this survey you will find on page 67/68.

MaMulmm Morbilli and mumps serology

Survey	Application	Sample	survey	period
-	deadline	dispatch date	from	to
MaMulmm1/17	27.01.17	01.03.17	06.03.17	17.03.17
MaMulmm2/17	07.07.17	23.08.17	28.08.17	09.09.17

Fee for each survey inclusive sample material, net prices plus VAT	
set 1	80,00 €
set 2	80,00 €
set 1 + 2	130,00 €
each additional set of samples	44,00 €

Sample material

Analytes

Set 1: morbilli IgG + IgM Set 2: mumps IgG + IgM

Information

For deliveries abroad additional freight charges will be invoiced possibly. The registration form for this survey you will find on page 67/68.

OB Oligoclonal bands in cerebrospinal fluid (CSF)

Survey	Application	Sample	survey	period
	deadline	dispatch date	from	to
OB1/17	20.02.17	08.03.17	13.03.17	01.04.17
OB2/17	07.08.17	23.08.17	28.08.17	16.09.17

Fee for each survey inclusive	sample material, net pr	ices plus VAT	
		each additional pair of samples	37,50 € 19,00 €
Sample material			
CSF, lyophilized or liquid serum, lyophilized or liquid	2 samples each 1 ml 2 samples each 1 ml		
Analytes			
oligoclonal bands in cerebrospin	al fluid; diagnosis can be	given.	
Information			

Information

	dispatch date	from	period to
09.01.17	15.03.17	20.03.17	01.04.17
26.06.17	30.08.17	04.09.17	16.09.17
y inclusive sampl			88,00 € s 44,00 €
	each ac	iunional set of samples	5 44,00 €
defibrinated plasm	a or serum		
9 IgG + total	Anti-Parvovirus B1	9 IgM	
	ight charges will be inv		
	ou will find on page 67/68		
m for this survey yo nti-Rubella-Vi Application	rus Sample		period
rm for this survey yo nti-Rubella-Vi	ou will find on page 67/68	3.	period to
m for this survey yo nti-Rubella-Vi Application	rus Sample	3. survey	-
m for this survey yo nti-Rubella-Vi Application deadline	ou will find on page 67/68 rus Sample dispatch date	3. survey from	to
m for this survey young the survey of the su	rus Sample dispatch date 17.05.17	survey from 22.05.17 09.10.17	to 03.06.17
	y inclusive sampl	y inclusive sample material, net prices p each ac defibrinated plasma or serum	y inclusive sample material, net prices plus VAT each additional set of sample defibrinated plasma or serum

Anti-Rubella-Virus IgM Anti-Rubella-Virus total

Information

For deliveries abroad additional freight charges will be invoiced possibly. The registration form for this survey you will find on page 67/68.

SX Systematic toxicologic analysis

Survey	Application deadline	Sample dispatch date	survey from	period to
SX1/17	27.02.17	19.04.17	24.04.17	13.05.17
SX2/17	26.06.17	16.08.17	21.08.17	09.09.17

Fee for each survey inclusive sample material, net prices plus VAT				
each additional pair of samples	88,00 € 58,00 €			

Sample material

urine, lyophilized, 2 samples each 10 ml

Analytes

From a list of 30 substances, the proof of 6 - 8 substances with chromatographic methods is required in both samples

Information

Survey Application deadline Sample dispatch date survey period from to ToxoGimm1/17 03.04.17 17.05.17 22.05.17 03.06.17 ToxoGimm2/17 21.08.17 04.10.17 09.10.17 21.10.17 Fee for each survey inclusive sample material, net prices plus VAT Fee for each survey inclusive sample material, net prices plus VAT Auti-Toxoplasme set of samples Sample material 4 liquid samples of defibrinated plasma or serum Analytes Anti-Toxoplasma-gondii IgG Anti-Toxoplasma-gondii IgM Anti-Toxoplasma-gondii tot Information For deliveries abroad additional freight charges will be invoiced possibly. The registration form for this survey you will find on page 67/68. Sample Survey period from Survey period Survey Application Sample Survey period Sample Survey Sample Survey Sample Survey Survey
ToxoGimm2/17 21.08.17 04.10.17 09.10.17 21.10.17 Fee for each survey inclusive sample material, net prices plus VAT 44 each additional set of samples Sample material 4 liquid samples of defibrinated plasma or serum Analytes Anti-Toxoplasma-gondii IgG Anti-Toxoplasma-gondii IgM Anti-Toxoplasma-gondii IgG Anti-Toxoplasma-gondii lgM For deliveries abroad additional freight charges will be invoiced possibly. The registration form for this survey you will find on page 67/68. Survey Application Sample survey period deadline
Fee for each survey inclusive sample material, net prices plus VAT 44 each additional set of samples Sample material 4 liquid samples of defibrinated plasma or serum Analytes Anti-Toxoplasma-gondii IgG Anti-Toxoplasma-gondii IgM
44 each additional set of samples 24 Sample material 4 4 liquid samples of defibrinated plasma or serum 4 Analytes Anti-Toxoplasma-gondii IgG Anti-Toxoplasma-gondii IgM Anti-Toxoplasma-gondii tot Information For deliveries abroad additional freight charges will be invoiced possibly. The registration form for this survey you will find on page 67/68. FrepPinm Anti-Treponema pallidum Survey Application Sample deadline Sample survey period
each additional set of samples 2 Sample material 4 liquid samples of defibrinated plasma or serum 4
Sample material 4 liquid samples of defibrinated plasma or serum Analytes Anti-Toxoplasma-gondii IgG Anti-Toxoplasma-gondii IgM Anti-Toxoplasma-gondii IgG Anti-Toxoplasma-gondii IgM Information For deliveries abroad additional freight charges will be invoiced possibly. The registration form for this survey you will find on page 67/68. TrepPimm Anti-Treponema pallidum Survey Application deadline Sample dispatch date
Analytes Anti-Toxoplasma-gondii IgG Anti-Toxoplasma-gondii IgM Anti-Toxoplasma-gondii tot Information For deliveries abroad additional freight charges will be invoiced possibly. The registration form for this survey you will find on page 67/68. TrepPimm Anti-Treponema pallidum Survey Application deadline Sample dispatch date Survey period from to
Anti-Toxoplasma-gondii IgG Anti-Toxoplasma-gondii IgM Anti-Toxoplasma-gondii tot Information For deliveries abroad additional freight charges will be invoiced possibly. The registration form for this survey you will find on page 67/68. For deliveries abroad additional freight charges will be invoiced possibly. The registration form for this survey you will find on page 67/68. FrepPimm Anti-Treponema pallidum Survey Application deadline Sample dispatch date
Information For deliveries abroad additional freight charges will be invoiced possibly. The registration form for this survey you will find on page 67/68. TrepPimm Anti-Treponema pallidum Survey Application deadline Sample dispatch date from to
For deliveries abroad additional freight charges will be invoiced possibly. The registration form for this survey you will find on page 67/68. Image: TrepPimm Anti-Treponema pallidum Survey Application deadline Sample dispatch date survey period from to
The registration form for this survey you will find on page 67/68. TrepPimm Anti-Treponema pallidum Survey Application deadline Sample dispatch date Survey period from to
deadline dispatch date from to
TrepPimm1/17 03.04.17 17.05.17 22.05.17 03.06.17
TrepPimm2/17 21.08.17 04.10.17 09.10.17 21.10.17
Fee for each survey inclusive sample material, net prices plus VAT
4.
each additional set of samples 23 Sample material
4 liquid samples of defibrinated plasma or serum
Analytes
Anti-Treponema pallidum IgG Anti-Treponema pallidum IgM Anti-Treponema pallidum t
Information
For deliveries abroad additional freight charges will be invoiced possibly.
The registration form for this survey you will find on page 67/68.
The registration form for this survey you will find on page 67/68.

Fee for each survey inclusive sample material, net prices plus VAT				
		each additional pair of samples	47,00 € 33,00 €	
Sample material				
urine, lyophilized serum, lyophilized	1 sample 10 ml 1 sample 5 ml			
Analytes				

31.07.17

12.08.17

26.07.17

Analytes

TX2/17

qualitative search for foreign substances in urine/serum

10.07.17

Information

The samples contain one or more pharmaceutical drugs or toxic agents. Together with a patient history the substances found should be interpreted. To succeed in this survey generally the use of chromatographic methods is essential.

Survey	Application deadline	Dispatch date of instruction	surve from	y period to
	ueauiiie	Instruction	nom	10
US1/17	06.03.17	29.03.17	03.04.17	15.04.17
US2/17	11.09.17	27.09.17	02.10.17	14.10.17
Fee for each sur	vey, net prices plus	VAT		
				22,00
Sample materia				
	al microscopy of two	urine sediments		
Analytes				
Qualitative and s Morphology	semi-quantitative dete	erminations		
Information				
	form for this own over	ou will find on page 67/	58.	
The registration	ionn for this survey y			
Ţ		nological analyte		
-	Various immur	nological analyte	S surve	y period
VariAimm Survey	Various immur Application deadline	Sample dispatch date	S surve from	to
VariAimm Survey VariAimm1/17	Various immur Application deadline 03.04.17	Sample dispatch date	S surve from 22.05.17	to 03.06.17
VariAimm Survey	Various immur Application deadline	Sample dispatch date	S surve from	to
VariAimm Survey VariAimm1/17 VariAimm2/17	Various immur Application deadline 03.04.17 21.08.17	Sample dispatch date	S surve from 22.05.17 09.10.17	to 03.06.17

	each additional set of samples	25,00 €
Sample material		
4 liquid samples of defibrinated plasma or serum		
Analytes		
Set 1: Anti-Echinococcus IgG Set 2: Anti-Entamoeba histolytica IgG Set 3: Anti-Plasmodium total Set 4: Anti-Schistosoma IgG Set 5: Anti-Candida albicans IgG Set 6: Anti-Streptokokken-Desoxyribonuklease IgG		

Information

For deliveries abroad additional freight charges will be invoiced possibly. The registration form for this survey you will find on page 67/68.

ZZ Cerebrospinal fluid cytology

Survey	Application	Dispatch date of	survey period	
	deadline	instruction	from	to
ZZ1/17	15.05.17	17.05.17	22.05.17	03.06.17
ZZ2/17	25.09.17	27.09.17	02.10.17	14.10.17

Fee for each survey, net prices plus VAT

Sample material

web-based assessment of cytospin preparation with clinical case history, 2 samples

Analytes

Both preparations are to be assessed for morphology and diagnosis

> Information

The registration form for this survey you will find on page 67/68.

42,00 €

Direct detection of pathogens

BA Bacteriology Major

Survey	Application deadline	Sample survey period dispatch date from to		
BA1/17	10.04.17	17.05.17	22.05.17	03.06.17
BA2/17	04.09.17	11.10.17	16.10.17	28.10.17

84,50 €

Fee for each survey inclusive sample material, net prices plus VAT

Sample material

lyophilized control samples, 5 strains (samples A to E)

Investigation target

identification and resistance testing

Information

For deliveries abroad additional freight charges will be invoiced possibly. The registration form for this survey you will find on page 69/70.

BakNAT1 Genome evidence group 1				
Survey	Application deadline	Sample dispatch date	survey from	period to
BakNAT1 1/17	13.03.17	26.04.17	02.05.17	13.05.17
BakNAT1 2/17	21.08.17	25.10.17	30.10.17	11.11.17

	one analyte	150,00 €
	each additional analyte	50,00 €
Sample material		
lyophilized DNA, 4 samples		
Analytes		
Analyte 1: Bordetella pertussis		
Analyte 2: Chlamydia pneumoniae		
Analyte 3: Mycoplasma pneumoniae		
Analyte 4: Coxiella burnetii Analyte 5: Francisella tularensis		
Analyte 6: Legionella pneumophila		
Analyte 7: MRSA		
Analyte 8: Chlamydia trachomatis		

> Information

For deliveries abroad additional freight charges will be invoiced possibly. The registration form for this survey you will find on page 69/70.

BakNAT2	Genome evidence group 2			
Survey	Application	Sample	survey period	
	deadline	dispatch date	from to	

BakNAT2 1/17	13.03.17	26.04.17	02.05.17	13.05.17
BakNAT2 2/17	21.08.17	25.10.17	30.10.17	11.11.17

	one analyte each additional analyte	150,00 € 50,00 €
Sample material		
lyophilized DNA, 4 samples		
Analytes		
Analyte 1: Salmonella enterica Analyte 2: EHEC/STEC Analyte 3: Helicobacter pylori Analyte 4: Listeria monocytogenes Analyte 5: Borrelia burgdorferi Analyte 6: Neisseria gonorrhoeae		
Information		

For deliveries abroad additional freight charges will be invoiced possibly.

The registration form for this survey you will find on page 69/70.

BAK-TK Proficiency panel to detect bacteria in platelet concentrates

Survey	Application	Sample	survey	period
	deadline	dispatch date	from	to
BAK-TK1/17 Set 1	27.03.17	26.04.17	27.04.17	28.04.17
BAK-TK1/17 Set 2 + 3	27.03.17	26.04.17	27.04.17	10.05.17
BAK-TK2/17 Set 1	09.10.17	08.11.17	09.11.17	10.11.17
BAK-TK2/17 Set 2 + 3	09.10.17	08.11.17	09.11.17	22.11.17

	€ Fee for each survey inclusive sample material, net prices plus VAT					
set 1 180,00 € set 1 + 3 300,0						
		set 2	180,00 €	set 2 + 3	250,00 €	
		set 3	180,00 €	set 1 + 2 + 3	350,00 €	

Sample material

Set 1: 6 samples of platelet concentrates

Set 2 + 3: 6 samples of platelet concentrates

Investigation target

Set 1: Detection with rapid methods

Set 2: Detection with culture methods

Set 3: Identification of bacteria

Information

Due to German postal regulations for infectious material these surveys can not be delivered to participants from outside Germany.

The registration form for this survey you will find on page 69/70.

Survey	Application deadline	Sample dispatch date	survey p from	eriod to
BM1/17	10.04.17	17.05.17	22.05.17	03.06.17
BM1/17 BM2/17	04.09.17	11.10.17	16.10.17	28.10.17
		le material, net prices p		20.10.17
Sample material				61
lyophilized contro	l samples, 3 strains (samples A to C)		
Investigation tar	get			
identification and	resistance testing			
The registration for		by the second state of the		
Survey	Application deadline	Sample dispatch date	survey p from	eriod to
B-Strscre1/17	10.02.17	15.03.17	20.03.17	31.03.17
B-Stscre2/17	04.08.17	06.09.17	11.09.17	22.09.17
Sample material 4 samples, smea				
Analvtes		vidence and NAT metho	de	
Analytes B-Streptococci so	creening for cultural e	vidence and inat-memo		
-	creening for cultural e	vidence and NAT-metho		
B-Streptococci so Information For deliveries at The registration for	proad additional fre	ght charges will be inv ou will find on page 69/70	oiced possibly.	
B-Streptococci so Information For deliveries at The registration for	oroad additional frei orm for this survey yo	ght charges will be inv ou will find on page 69/70	oiced possibly.	neriod to
B-Streptococci sc Information For deliveries at The registration for hlamTra	oroad additional frei orm for this survey yo Chlamydia trac Application	ght charges will be inv ou will find on page 69/70 homatis AG Sample	oiced possibly.). survey p	
B-Streptococci so Information For deliveries at The registration for hlamTra Survey	oroad additional frei orm for this survey yo Chlamydia trac Application deadline	ght charges will be inv ou will find on page 69/70 homatis AG Sample dispatch date	oiced possibly.). survey p from	to
B-Streptococci so Information For deliveries all The registration for hlamTra Survey ChlamTra1/17 ChlamTra2/17	Chlamydia trac Application deadline 13.03.17 21.08.17	ght charges will be involution will find on page 69/70 homatis AG Sample dispatch date 26.04.17 25.10.17 e material, net prices p	oiced possibly.). survey p from 02.05.17 30.10.17 Ius VAT	to 13.05.17 11.11.17 50
B-Streptococci so Information For deliveries all The registration for hlamTra Survey ChlamTra1/17 ChlamTra2/17	Chlamydia trac Application deadline 13.03.17 21.08.17	ght charges will be involution will find on page 69/70 homatis AG Sample dispatch date 26.04.17 25.10.17 e material, net prices p	oiced possibly.). survey p from 02.05.17 30.10.17	to 13.05.17 11.11.17 50
B-Streptococci so Information For deliveries at The registration for hlamTra Survey ChlamTra1/17 ChlamTra2/17 Fee for each survey	Chlamydia trac Application deadline 13.03.17 21.08.17	ght charges will be involution will find on page 69/70 homatis AG Sample dispatch date 26.04.17 25.10.17 e material, net prices p	oiced possibly.). survey p from 02.05.17 30.10.17 Ius VAT	to 13.05.17 11.11.17 50

For deliveries abroad additional freight charges will be invoiced possibly. The registration form for this survey you will find on page 69/70.

CrypCand	d Cryptococcus neoformans and candida albicans antigen			
Survey	Application deadline	Sample dispatch date	survey from	period to
CrypCand1/17	13.03.17	26.04.17	02.05.17	13.05.17
CrypCand2/17	21.08.17	25.10.17	30.10.17	11.11.17
CrypCand2/17	21.08.17	25.10.17	30.10.17	

Fee for each survey inclusive sample material, net prices plus VAT

each additional set of samples	28,00 €

serum, 4 samples 0,5 ml

Sample material

Analytes

Cryptococcus neoformans and candida albicans antigen

Information

For deliveries abroad additional freight charges will be invoiced possibly.

The registration form for this survey you will find on page 69/70.

GP Gram-staining						
Application deadline	Sample dispatch date	survey from	period to			
16.01.17	01.03.17	06.03.17	18.03.17			
10.07.17	23.08.17	28.08.17	09.09.17			
	Application deadline 16.01.17	Application deadlineSample dispatch date16.01.1701.03.17	Application deadlineSample dispatch datesurvey from16.01.1701.03.1706.03.17			

Fee for each survey inclusive sample material, net prices plus VAT

each additional pair of samples 13,00 €	
Sample material	
2 fixed unstained smears	
Examination	

Judgement of staining and morphology

Information

The registration form for this survey you will find on page 69/70.

HEV PCR Hepatitis E virus Application Survey Sample survey period deadline dispatch date from to HEVpcr1/17 30.01.17 04.03.17 15.02.17 20.02.17 HEVpcr2/17 24.07.17 09.08.17 14.08.17 26.08.17

€ Fee for each survey inclusive sample material, net prices plus VAT

each additional set of samples 56,00 €
Sample material
lyophilized EDTA-plasma, 4 samples
Analytes
Hepatitis E virus
Information
For delivering obread additional freight oberges will be inveiged pessibly

For deliveries abroad additional freight charges will be invoiced possibly. The registration form for this survey you will find on page 69/70. BS

60.00 €

24 00 0

Infl-RSV Influenca and RSV antigen evidence				
Survey	Application deadline	Sample dispatch date	survey from	period to
Infl-RSV1/17	20.03.17	03.05.17	08.05.17	20.05.17
Infl-RSV2/17	21.08.17	25.10.17	30.10.17	11.11.17

Fee for each survey inclusive sample material, net prices plu

		one analyte both analytes	80,00 € 130,00 €
Sample material			

NaCl-matrix, 4 samples 1 ml

Analytes

Analyte 1: Influenza AG Analyte 2: RSV AG

Information

For deliveries abroad additional freight charges will be invoiced possibly. The registration form for this survey you will find on page 69/70.

Survey	Application deadline	Sample dispatch date	survey from	/ period to
MRGNscre1/17	10.02.17	15.03.17	20.03.17	31.03.17
MRGNscre2/17	04.08.17	06.09.17	11.09.17	22.09.17
Fee for each sur	vey inclusive sampl	e material, net prices p	lus VAT	
		each a	additional set of samp	120,00 les 40,00
Sample material				
4 samples, smea	r tubes			
Analytes				
Culture proof of N	MRGN stic proof of Carbape	nemases		
Culture proof of N		nemases		
Culture proof of N Molecular diagno Information For deliveries al	ostic proof of Carbape broad additional fre	nemases i ght charges will be inv ou will find on page 69/70		
Culture proof of M Molecular diagno Information For deliveries al The registration f	ostic proof of Carbape broad additional fre	ight charges will be inv ou will find on page 69/70		
Culture proof of M Molecular diagno Information For deliveries al The registration f	estic proof of Carbape broad additional fre form for this survey yo	ight charges will be inv ou will find on page 69/70).	r period to
Culture proof of M Molecular diagno Information For deliveries al The registration f	ostic proof of Carbape broad additional fre form for this survey you RSA Screening Application	ight charges will be inv ou will find on page 69/70 Sample). survey	•
Culture proof of M Molecular diagno Information For deliveries al The registration f MRSAsre MI Survey	broad additional fre form for this survey yo RSA Screening Application deadline	ight charges will be inv ou will find on page 69/70 Sample dispatch date). survey from	to
Culture proof of M Molecular diagno Information For deliveries al The registration f MRSAsre MI Survey MRSAscre1/17 MRSAscre2/17	broad additional fre form for this survey yo RSA Screening Application deadline 13.03.17 21.08.17	ight charges will be inv ou will find on page 69/70 Sample dispatch date 26.04.17). survey from 02.05.17 30.10.17	to 13.05.17

> Analytes

MRSA Screening for cultural evidence and NAT-methods

Information

For deliveries abroad additional freight charges will be invoiced possibly. The registration form for this survey you will find on page 69/70.

MykCult	Cultivation and identification of fungi				
Survey	Application deadline	Sample dispatch date	survey from	period to	
MykCult1/17	13.03.17	26.04.17	02.05.17	20.05.17	
MykCult2/17	21.08.17	25.10.17	30.10.17	18.11.17	

Fee for each survey inclusive sample material, net prices plus VAT

each additional set of samples	45,00 € 28,00 €

4 samples, smear tubes

Sample material

Analytes

Cultivation and identification of fungi

Information

For deliveries abroad additional freight charges will be invoiced possibly. The registration form for this survey you will find on page 69/70.

Mykldent Identification of fungi

Survey	Application	Dispatch date of	survey period	
	deadline	instruction	from	to
MykIdent1/17	13.03.17	26.04.17	02.05.17	13.05.17
MykIdent2/17	21.08.17	25.10.17	30.10.17	11.11.17

- Fee for each survey inclusive sample material, net prices plus VAT
- Sample material virtual microscopy of 4 preparations
 Analytes

Identification of fungi

Information

The registration form for this survey you will find on page 69/70.

NoroPCR Norovirus PCR

Survey	Application deadline	Sample dispatch date	survey from	period to
NoroPCR1/17	20.03.17	05.04.17	10.04.17	22.04.17
NoroPCR2/17	25.09.17	11.10.17	16.10.17	28.10.17

	Fee for each survey inclusive sample material, net prices plus VAT		
		one set	140,00 €
	Sample material		
	NaCl-matrix, liquid, 4 samples		
	Analytes		
	Norovirus RNA		
	Information		

Information

For deliveries abroad additional freight charges will be invoiced possibly. The registration form for this survey you will find on page 69/70. 60,00 €

ParasitB	Parasites in bl	ood		
Survey	Application deadline	Dispatch date of instruction	survey from	period to
ParasitB1/17	20.03.17	03.05.17	08.05.17	20.05.17
ParasitB2/17	21.08.17	25.10.17	30.10.17	11.11.17
Fee for each s	survey inclusive samp	le material, net prices pl	us VAT	
				60,00
Sample mate	rial			

virtual microscopy, one or more visual fields of 2 preparations

Analytes

Parasites in blood

Information

The registration form for this survey you will find on page 69/70.

ParasitS	Parasites in st	ool		
Survey	Application deadline	Dispatch date of instruction	survey from	period to
ParasitS1/17	20.03.17	03.05.17	08.05.17	20.05.17
ParasitS2/17	21.08.17	25.10.17	30.10.17	11.11.17

Fee for each survey inclusive sample material, net prices plus VAT Sample material virtual microscopy, one or more visual fields of 2 preparations Analytes Parasites in stool

> Information

The registration form for this survey you will find on page 69/70.

PolyVir1	Genome evide	ence group 1		
Survey	Application deadline	Sample dispatch date	survey from	r period to
PolyVir1 1/17	13.02.17	16.05.17	22.05.17	03.06.17
PolyVir1 2/17	10.07.17	10.10.17	16.10.17	28.10.17

Fee for	each survey inclusive sample material,	net prices	plus VAT		
			material one set	fee 150,00 €	additional set 75,00 €
Sample	e material				
4 samp	les of liquid EDTA plasma, 4 ml				
Analyte	25				
set 1:	HAV-RNA qualitative	set 5:	HIV2-RNA qualitativ	ve	
set 2:	HBV-DNA qualitative and quantitative	set 6:	WNV-RNA qualitativ	ve	
set 3:	HCV-RNA qualitative and quantitative	set 7:	CMV-DNA qualitativ	e and quant	titative
set 4:	HIV1-RNA qualitative and quantitative	set 8:	pvB19-DNA qualita	tive	
Inform	ation				

Information

For deliveries abroad additional freight charges will be invoiced possibly.

The registration form for this survey you will find on page 71/72.

Survey	Application	Sample		survey per	iod
,	deadline	dispatch date		om	to
PolyVir2 1/17	20.03.17	03.05.17	08.05.17		20.05.17
PolyVir2 2/17	21.08.17	25.10.17	30.10.17		11.11.17
Fee for each sur	vey inclusive samp	ole material, net prices p	lus VAT		
			material one analyte 1	fee 150.00 €	additional analyt 50,00
Sample material			one analyte	130,00 C	50,00
	200 µl virus-DNA or	n NaCl-Matrix			
Analytes					
Analyte 1: Adeno	viren Ar	nalyte 4: HSV1/2	Analyte 7:	RSV	
Analyte 2: Enterc	oviren Ar	nalyte 5: HPV	Analyte 7: Analyte 8:		
Analyte 2: Entero Analyte 3: EBV	oviren Ar		,		
Analyte 2: Enterc Analyte 3: EBV Information	oviren Ar Ar	nalyte 5: HPV nalyte 6: Influenza A/B	Analyte 8:		
Analyte 2: Entero Analyte 3: EBV Information For deliveries al	oviren Ar Ar broad additional fr	nalyte 5: HPV nalyte 6: Influenza A/B eight charges will be inv	Analyte 8: oiced possibly.		
Analyte 2: Entero Analyte 3: EBV Information For deliveries al	oviren Ar Ar broad additional fr	nalyte 5: HPV nalyte 6: Influenza A/B	Analyte 8: oiced possibly.		
Analyte 2: Entero Analyte 3: EBV Information For deliveries al The registration f	oviren Ar Ar broad additional fr	nalyte 5: HPV nalyte 6: Influenza A/B eight charges will be inv /ou will find on page 71/72	Analyte 8: oiced possibly.		
Analyte 2: Entero Analyte 3: EBV Information For deliveries al The registration f	by by the second	nalyte 5: HPV nalyte 6: Influenza A/B eight charges will be inv /ou will find on page 71/72	Analyte 8: oiced possibly. 2.		iod
Analyte 2: Entero Analyte 3: EBV Information For deliveries al The registration f	oviren Ar Ar broad additional fr form for this survey y Toxoplasma G	nalyte 5: HPV nalyte 6: Influenza A/B eight charges will be inv /ou will find on page 71/72	Analyte 8: oiced possibly. 2.	VZV	iod to
Analyte 2: Entero Analyte 3: EBV Information For deliveries al The registration f	oviren Ar Ar broad additional fr form for this survey y Toxoplasma G Application	nalyte 5: HPV nalyte 6: Influenza A/B eight charges will be inv /ou will find on page 71/72 condii Genom Sample	Analyte 8: oiced possibly. 2.	VZV survey per	
Analyte 2: Entero Analyte 3: EBV Information For deliveries al The registration f ToxoGen Survey	by iren Ar Ar broad additional fr form for this survey y Toxoplasma G Application deadline	nalyte 5: HPV nalyte 6: Influenza A/B eight charges will be inv you will find on page 71/72 condii Genom Sample dispatch date	Analyte 8: oiced possibly. 2.	VZV survey per	to
Analyte 2: Entero Analyte 3: EBV Information For deliveries al The registration f OxoGen Survey ToxoGen1/17 ToxoGen2/17	Ar A	halyte 5: HPV halyte 6: Influenza A/B eight charges will be inv you will find on page 71/72 condii Genom Sample dispatch date 26.04.17	Analyte 8: oiced possibly. 2. fr 02.05.17 30.10.17	VZV survey per	to 13.05.17

Analytes

Toxoplasma Gondii Genom

Information

For deliveries abroad additional freight charges will be invoiced possibly. The registration form for this survey you will find on page 71/72.

B3

TubDiag	Tuberculosis di	agnostic		
Survey	Application deadline	Sample dispatch date	survey from	period to
TubDiag1/17 Set 1 + 4	25.11.16	25.01.17	30.01.17	03.02.17
TubDiag1/17 Set 2	25.11.16	25.01.17	30.01.17	17.03.17
TubDiag1/17 Set 3 + 5	25.11.16	25.01.17	30.01.17	03.03.17
TubDiag2/17 Set 1 + 4	21.07.17	27.09.17	02.10.17	09.10.17
TubDiag2/17 Set 2	21.07.17	27.09.17	02.10.17	23.11.17
TubDiag2/17 Set 3 + 5	21.07.17	27.09.17	02.10.17	03.11.17

This survey is organized in co-operation with Instand e. V.. Please order from the RfB, the sample material and evaluation will come from Instand e. V.. Billing is done by RfB again.

Fee for each survey inclusive samp	le material, net prices	plus VAT		
	set 1	43,00 €	set 1 + 2	73,00 €
	set 2	43,00 €	set 1 + 2 + 5	95,00 €
	set 3	35,00 €	set 1 + 2 + 3 + 5	113,00 €
	set 4	58,00 €	set 1 + 2 + 3 + 4	138,00 €
	set 5	33,00 €	set 1 + 2 + 3 + 4 + 5	143,00 €
Investigation target				

Investigation target

Set 1: Microscopy detection of acid-fast bacilli (Instand program 421).

Set 2: Detection of mycobacteria by culture and differentiation between TB and NTM (Instand program 422).

- Set 3: Identification of mycobacteria (Instand program 423).
- Set 4: Detection of tubercle-bacilli by NAT (Instand progam 424).
- Set 5: Drug susceptibility (Instand program 425).

Sample material

- Set 1: 6 microscopy slides
- Set 2: 5 sputum specimens
- Set 3: 5 suspensions of mycobacterial strains
- Set 4: 5 sputum specimens
- Set 5: 5 suspensions of M. tuberculosis complex strains

Information

For deliveries abroad additional freight charges will be invoiced possibly.

The registration form for this survey you will find on page 71/72.

VREscre	VRE Screening			
Survey	Application deadline	Sample dispatch date	survey perio from	od to
VREscre1/17	10.02.17	15.03.17	20.03.17	31.03.17
VREscre2/17	04.08.17	06.09.17	11.09.17	22.09.17
Fee for each s	urvey inclusive sample	material, net prices	s plus VAT	120,00 *
		ea	ch additional set of samples	40,00
Sample mater	rial			
4 samples, sm	near tubes			
Analytes				
Cultural proof Molecular diag	of VRE pnostic proof of Van A / Va	n B		
Information				
	abroad additional freig on form for this survey you			
		nin in a ch page i n		

Ejaculate investigation

EJ Semen analysis

Survey	Application deadline	Sample dispatch date	survey p from	period to
EJ1/17	30.01.17	06.03.17	07.03.17	06.04.17
EJ2/17	31.07.17	04.09.17	05.09.17	04.10.17

Fee for each survey inclusive sample material, net prices plus VAT

150,00€

Sample material

Washed and fixed sperm preparation and CD-ROM

Analyte

Estimation of sperm concentration and the assessment of morphgologically normal forms. Additionally the analysis of sperm motility is possible.

Information

The surveys are performed in a cooperation with the German society of andrology and their quality control organization QuaDeGa. This dispatch of the samples and the evaluation is done by QuaDeGa. The registration form for this survey you will find on page 71/72.

Molecular- and cytogenetic investigations

Survey	Application	Sample		survey peri	
	deadline	dispatch date		from	to
ctDNA1/17	01.02.17	29.03.17	03.04	.17	29.04.17
ctDNA2/17	01.08.17	27.09.17	02.10	.17	28.10.17
Fee for each su	rvey inclusive samp	le material, net prices p	olus VAT		
		r	aterial	fee	additional set
or multiple orde	ers of your chosen se	et collection you can al the application		120,00 €	80,00 €
Sample materia	ıl				
EDTA-plasma, 3	samples each 2 ml				
Analyte					
Set A: KRAS	6 Codon 12/13/61 1913530, rs12191352	9, rs121913535, rs11244	5441, rs121	913238, rs1219 [.]	13240, rs17851045)
Set A: KRAS (rs12			5441, rs121	913238, rs1219 [.]	13240, rs17851045)
Set A: KRAS (rs12	1913530, rs12191352		5441, rs121	913238, rs1219 [.]	13240, rs17851045)
Set A: KRAS (rs12) Set B: BRAF Information This survey is of shipment period For ordering be For certification,	1913530, rs12191352 V600E (rs113488022 nly available for europ aware of the different you have to report the	?) ean participants because	e of lacking s dentification	ample stability v	with expanded
Set A: KRAS (rs12) Set B: BRAF Information This survey is of shipment period For ordering be For certification,	1913530, rs12191352 V600E (rs113488022 hly available for europ aware of the different you have to report the form for this survey yo	2) ean participants because sets A and B. e concentration and the i	e of lacking s dentification	ample stability v	with expanded
Set A: KRAS (rs12 Set B: BRAF Information This survey is of shipment period For ordering be For certification, The registration	1913530, rs12191352 V600E (rs113488022 hly available for europ aware of the different you have to report the form for this survey yo	2) ean participants because sets A and B. e concentration and the i	e of lacking s dentification	ample stability v	with expanded ed genotypes.
Set A: KRAS (rs12 Set B: BRAF Information This survey is of shipment period For ordering be For certification, The registration	1913530, rs12191352 V600E (rs113488022 hly available for europ aware of the different you have to report the form for this survey you	?) ean participants because sets A and B. e concentration and the i bu will find on page 71/72	e of lacking s dentification	ample stability v	with expanded ed genotypes.
Set A: KRAS (rs12) Set B: BRAF Information This survey is of shipment period For ordering be For certification, The registration DNA iso	1913530, rs12191352 V600E (rs113488022 hly available for europ aware of the different you have to report the form for this survey you lation Application	2) ean participants because sets A and B. e concentration and the i bu will find on page 71/72 Sample	e of lacking s dentification	ample stability v of the determine survey peri- from	with expanded ed genotypes.

Fee for each survey inclusive sar	nple material, net prices plus VAT	
	each additional pair of samples	55,00 € 30,00 €
Sample material		
full blood, K-EDTA, 2 samples each	1 500 μl	
Analyte		
DNA isolation and FV genotyping	FV genotyping: FV-Leiden (ARG506GLN), FV-H1299R (HIS1299 FV-Cambridge (ARG306THR), FV-Hong-Kong (ARG306GLY), F g20210a, MTHFR C677T, HFE (H63D, C282Y, S65C)	<i>,</i> .
Information		
Methodological survey:		

Methodological survey: determination of concentration of DNA ratio 260/280 method of identification defined genotypes The registration form for this survey you will find on page 71/72.

Surve	y Application deadline	Sample dispatch date		survey perio	od to
MG1 1/	30.01.17	15.03.17	20.03.1	7	08.04.17
MG1 2/	07.08.17	20.09.17	25.09.1	7	14.10.17
Fee for e	each survey inclusive sampl	e material, net prices p	olus VAT		
			material	fee	additional se
			one set	50,00 €	28.00
For mu	Itiple orders of your chosen	-	also use the ation form 6.		
Sample	material				
DNA pre	eparation, lyophilized				
Analyte	S				
Set A:	FV-Leiden, Prothrombin, MT	HFR (C677T, A1298C),	PAI-I 4G5G		
Set B: FXIII V34L, GPIIIa, βFib (g455a), VKORC1 (G-1639A/C1173T), FXII c46t, FV-H1299R			299R		
Set C:	a1 PI, Apo E, ApoB100, ACE	E, CETP			
Set D: AldoB (149,174,334), HFE (H63D, C282Y, S65C), LCT c-13910t, NOD2 (R702W, G908R, L1007fins C)					
Set E: M. Wilson (ATP7B-C3207A), FSAP (Marburg-I), ITGA2 Gplalla C807T, Col1A1 SP1, VDR (Bsml/Apal,TaqI)					
Set E:					

The registration form for this survey you will find on page 71/72.

MG2 Molecular genetics group 2

Survey	Application deadline	Sample dispatch date	survey p from	period to
MG2 1/17	30.01.17	15.03.17	20.03.17	08.04.17
MG2 2/17	07.08.17	20.09.17	25.09.17	14.10.17

Fee for each survey inclusive sample material, net prices plus VAT				
material	fee	additional set		
one set For multiple orders of your chosen set collection you can also use the application form 6.	50,00€	28,00€		
Sample material				
DNA preparation, lyophilized				

Analytes

Set A: TPMT, CYP2C8 (K399R), CYP2C9*2/*3, UGT1A1 (*28), DPD Ex 14 skipping, BCHE A/K, DPD*13, DPD D949V (rs67376798)

- Set B: K-Ras: Codon 12/13/61, BRAF V600E, BRAF V600K, cKit D816V
- Set C: HLA-B27, TNF alpha (238, 308)
- Set D: CYP2D6, CYP2C19 (*2/*17), CYP2C19*3
- Set E: HLA B*5701, CYP2B6*6, ABCB1 (MDR1) c.3435C>T, CCR-del-32bp
- Set F: IL28B (C/T Polymorphismus), IL6 (G174C), CYP3A4*22

Information

Please take into account the division into sets A, B, C, D, E, F when you order this survey (see application form). Please mark the sets needed on that form.

The registration form for this survey you will find on page 71/72.

Information

The following analytes are offered by our cooperation-partner European Molecular Genetics Quality Network (EMQN): (see attached flyer)

8 Hereditary hemochromatosis (genotyping and interpretation)

- 16 Cystic fibrosis, mucoviscidosis
- 17 Familial breast-/ovarial- cancer (BRCA)
- 18 21-hydroxylase deficiency (Congenital adrenal hyperplasia)
- 19 Duchenne and Becker muscular dystrophy
- 20 Fragile X Syndrome
- 21 Hereditary auditory disorder
- 22 Hereditary nonpolyposis colon cancer
- 23 Huntington s disease
- 24 Prader-Willi and Angelman syndromes
- 25 Spinal Muscular Atrophy
- 26 Wilson s disease
- 27 Y chromosome microdeletions
- 28 array analysis

S	Q DNA Sec	quencing				
	Survey	Application deadline	Sample dispatch date	survey perio from	od to	
	SQ1/17	05.12.16	08.02.17	13.02.17	04.03.17	
	SQ2/17	26.06.17	30.08.17	04.09.17	23.09.17	
	Fee for each su	rvey inclusive sampl	e material, net prices	plus VAT	116.00 €	
			eac	h additional pair of sample	,	
	Sample materia	l				
	DNA-preparation	n, lyophilized				
	Analytes					
	DNA sequencing	g and corresponding di	agnostic interpretation			
	Information					
	Results are to be transmitted exclusively by internet www.rfb.bio Make sure that you have an online account! The registration form for this survey you will find on page 71/72.					

RfB office / survey directors / reference laboratories

Responsible body of the Reference Institute for Bioanalytics is the

Foundation for Pathobiochemistry and Molecular Diagnostics of the DGKL Reference Institute for Bioanalytics, Bonn, Office Geilenkeuser, Dr. W.-J., Kessler, Ms. Dr. A

e Institute for Bioanalytics, Bonn, Office	Geilenkeuser, Dr. WJ., Kessler, Ms. Dr. A.
Survey directors	Knabbe, Prof. Dr. med. C.
	Kohse, Prof. Dr. Dr. K. P.
	Neumaier, Prof. Dr. M.
Reference laboratories	Grote-Koska, Dr. D., Medizinische Hochschule Hannover
	Ritter-Sket, Ms. Dr. C., Universitätsklinikum Bonn
Scientific advisory board, chairman	Knabbe, Prof. Dr. med. C., Herz- und Diabeteszentrum
	Bad Oeynhausen

Scientific advisors

Adam, Ms. Dr. M.	MVZ Labor Limbach München GmbH, München
Ahmad-Nejad, Prof. Dr. P.	HELIOS Klinikum Wuppertal, Universität Witten/Herdecke
Aufenanger, Prof. Dr. J.	Institut für Labormedizin, Klinikum Ingolstadt
Baum, Prof. Dr. H.	Institut für Laboratoriumsmedizin,
	Regionale Kliniken Holding Neckar - Schwarzwald, Ludwigsburg
Bidlingmaier, Dr. M.	Medizinische Klinik, Klinikum der Universität München
Binder, Dr. T.	Labor für hämatologische Mikrofotografie, Ulm
Degel, Dr. F.	Klinikum Nürnberg Nord
Diekmann, DiplIng. J.	Institut für Laboratoriums- und Transfusionsmedizin, UK RUB,
Draiar Brof Dr. I	Herz- und Diabeteszentrum Nordrhein-Westfalen, Bad Oeynhausen
Dreier, Prof. Dr. J.	Institut für Laboratoriums- und Transfusionsmedizin, UK RUB, Herz- und Diabeteszentrum Nordrhein-Westfalen, Bad Oeynhausen
Ghebremedhin, Dr. B.	HELIOS Klinikum Wuppertal, Universität Witten/Herdecke
Grote-Koska, Dr. D.	Medizinische Hochschule Hannover
Hagel, Dr. S., M.Sc.	Universitätsklinikum Jena
Hallbach, Dr. J.	Institut für Klinische Chemie,
Handden, Di. 9.	Städtisches Klinikum München, Schwabing
Haselmann, Ms. Dr. V.	Institut für Klinische Chemie,
	Klinikum Mannheim der Universität Heidelberg, Mannheim
Hofmann, Prof. Dr. W.	Institut für Klinische Chemie,
	Städtisches Klinikum München, Schwabing
Kiehntopf, PD Dr. Dr. M.	Universitätsklinikum Jena
Knabbe, Prof. Dr. C.	Institut für Laboratoriums- und Transfusionsmedizin, UK RUB,
	Herz- und Diabeteszentrum Nordrhein Westfalen, Bad Oeynhausen
Lackner, Prof. Dr. K. J.	Institut für Klinische Chemie und Laboratoriumsmedizin,
	Johannes Gutenberg-Universität, Mainz
Landenberg von, Prof. Dr. Ph.	Institut für Klinische Chemie und Laboratoriumsmedizin,
	Johannes Gutenberg-Universität, Mainz
Lichtinghagen, Prof. Dr. R.	Institut für Klinische Chemie, Medizinische Hochschule Hannover
Neumaier, Prof. Dr. M.	Institut für Klinische Chemie,
	Klinikum Mannheim der Universität Heidelberg, Mannheim
Oellerich, Prof. Dr. M.	Zentrum Innere Medizin, Abteilung Klinische Chemie,
Renz, Prof. Dr. H.	Georg-August-Universität, Göttingen Abteilung Klinische Chemie und Molekulare Diagnostik,
Reliz, FIOL DL H.	Universitätsklinikum Gießen und Marburg, Marburg
Ritter-Sket, Ms. Dr. C.	Universitätsklinikum Bonn
Rossmann, Ms. Dr. H.	Institut für Klinische Chemie und Laboratoriumsmedizin.
	Johannes Gutenberg-Universität, Mainz
Ruf, PD Dr. A.	ZLMT-Abteilung für Transfusionsmedizin und Hämostaseologie,
,	Klinikum Karlsruhe
Schmidt, Prof. Dr. M.	DRK Blutspendedienst, Frankfurt
Schmidt, Dr. M.	Institut für Laboratoriums- und Transfusionsmedizin, UK RUB,
	Herz- und Diabeteszentrum Nordrhein-Westfalen, Bad Oeynhausen
Schmitt, PD Dr. YM.	Praxis für Labormedizin am Marienhospital, Darmstadt
Schubert, Dr. G.	Labor Berlin, Charité Vivantes GmbH
	Standort Klinikum im Friedrichshain, Harnsteinlabor, Berlin
Siggelkow, Ms. Prof. Dr. H.	Universitätsmedizin Göttingen
Stopsack, Ms. Dr. M.	Universitätsklinikum Carl Gustav Carus, Dresden
Torzewski, Prof. Dr. M.	Robert-Bosch-Krankenhaus, Abteilung für Labormedizin, Stuttgart
Volk, Prof. Dr. HD.	Institut für Medizinische Immunologie, Charité Campus Mitte, Berlin
Vollmer, Ms. PD Dr. T.	Institut für Laboratoriums- und Transfusionsmedizin, UK RUB,
	Herz- und Diabeteszentrum Nordrhein-Westfalen, Bad Oeynhausen
Weile, Dr. J.	Institut für Laboratoriums- und Transfusionsmedizin, UK RUB,
Zhindon Drof Dr D	Herz- und Diabeteszentrum Nordrhein-Westfalen, Bad Oeynhausen
Zbinden, Prof. Dr. R.	Institut für Medizinische Mikrobiologie, Zürich, Schweiz

Conditions of participation

(as of January 1. 2017)

1. Participation:

Everyone who carries out laboratory tests can participate in surveys for the Reference Institute of Bioanalytics (subsequently referred to as: RfB). The following conditions for participation therefore apply. (For consumers individual stipulations and legal provisions apply).

2. Conclusion of the contractual relationship:

The contractual relationship between the participant and the RfB is concluded by application and only under these participation conditions.

3. Application

Application must be made in writing or online (for registered users) and must be received in good time before the start of the survey. Confirmations of application will only be issued upon request.

4. Content of the contractual relationship (yearly order, subscription):

The participant may choose to apply for participation in individual surveys in one calendar year (Contract Type B), or in one or more surveys to be repeated each calendar year over an unspecified period (Contract Type A, subscription).

When application is for participation in surveys to be repeated each calendar year (Contract Type A), a contract for an unspecified period will be concluded by the application. Termination of this contract requires written notice.

5. Timetable:

The participant will receive a timetable before the start of each calendar year from the RfB. This timetable contains periods and dates which are binding for the participant in relation to the surveys.

6. Withdrawal and cancellation

The participant is free to withdraw from his/her participation in a survey until the respective application deadline given in the timetable. If the participant has applied to participate in several surveys, s/he may only withdraw from his/her participation in individual surveys. If there is a subscription to surveys (Contract Type A), the participant may cancel this completely or for individual surveys.

7. Non-performance of announced surveys:

The RfB retains the right not to carry out announced surveys, or to postpone them until a later date. The participants concerned will be informed of this with an appropriate period of notice. The RfB will only refrain from the announced performance for practical reasons, in particular, in the instance of new surveys when the number of registered participants is too low.

8. Evaluation:

The RfB evaluates the study results obtained by the participant in the context of a survey, provided that these are transmitted to the RfB within the period specified in the timetable. The participant bears the risk of loss or delay for the dispatch of the data. The participant has no entitlement to the evaluation of measurement values received late by the RfB.

Certificates will be issued for measurements assessed by us. The period of validity of the certificates is regulated by the guidelines of the German Medical Board, respectively corresponds to these guidelines and is valid from the date of issue.

- 9. Guarantee
- 9.1 The participant undertakes to test the samples after receiving them for any obvious defects, and to inform the RfB immediately if any defects are determined.

The RfB is entitled to elect its own supplementary performance, which may be by repair or by subsequent delivery.

These conditions apply both to the dispatch of samples and to the evaluation of the study results.

9.2 The RfB assumes no responsibility for injuries of any kind – in the existence of other conditions of entitlement – except in the event of intended and/or gross negligence. Furthermore, liability for compensation is excluded for injuries of any kind, no matter upon what basis a claim may be made, including liability for default on conclusion of the contract.

Impairments, which in individual cases result from postal dispatch, in particular the loss of sample shipments, will be remedied by the RfB to the best of its abilities, without the acknowledgement of any claims, by the dispatch of replacement samples. However, the contract is considered fulfilled with the initial dispatch mailing date.

10. Fees:

By concluding the contractual relationship with the RfB, the participant undertakes to pay the participation fees listed respectively by the RfB in the publication of its annual timetable.

- Confidentiality: Individual survey data will be handled confidentially. The provisions for data protection will be observed.
- 12. Place of performance and court of jurisdiction: Place of performance and court of jurisdiction is Bonn.

Index

Symbole 17-OH-progesterone 17, 20 25-OH-cholecalciferol 23 260 nm 18 280 nm 18 334 nm 18 340 nm 18 365 / 366 nm 18 405 nm 18 546 nm 18 560 nm 18 α1-antitrypsin 14 a1-glycoprotein 14 a1-microglobulin 16 α2-macroglobulin 16 α-amylase 15, 23 α-HBDH 15 β-2-microglobulin 22 βFib (g455a) 47 βFib g-455a 47 y-globulin 15 y-GT 15, 23

A

a1 PI 47 AB0-system 30, 31 Accucheck 12 Accutrend 12 ACE 47 acetaminophen 23 acid phosphatase, prostate 15 acid phosphatase, total 15 activated partial thromboplastin time 12 AD 7 ADAMTS-13 21, 60 ADAMTS-13 (inhibitor) 21, 60 Adenoviren 43 AFP 19, 22 AK 7 albumin 14, 15, 16, 23 albumin (chem.) 15 albumin (elektrophoresis) 15 alcohol abuse 10 alcoholic markers 10 AldoB (149,174,334) 47 aldosterone 13 alkaline phosphatase 15, 23 Allergology 66 ALT 15, 23 alteration of contact information 57 aluminium 20 AM 8 amikacin 7 Ammonia 8.62 amphetamine 27 analgesics 23 antibodies 19 antibody differentiation 31 antibody test 30, 31 antibody titer 31 Anti-Borrelia burgdorferi 26, 66 Anti-Candida albicans IgG 35 anti-CCP-Ab 19 Anti-CMV IgG + total 26 Anti-CMV IgM 26 antidepressives 27 Anti-Echinococcus IgG 35 Anti-Entamoeba histolytica IgG 35 Anti-HAV IgG 28 Anti-HAV IgM 28 Anti-HAV total 28

Anti-HBc 28 Anti-HBc-IgM 28 Anti-HBe 28 Anti-HBs 28 Anti-HCV IgG 29 Anti-HCV IgG + IgM 29 Anti-HIV 1/2 Ak / Ag(p24) 29 anti-Müllerian hormone (AMH) 19 Antinuclear antibodies 66 Anti-Parvovirus B19 IgG + total 33 Anti-Parvovirus B19 IgM 33 Antiphospholipid Antibodies 21 Antiplasmin 21, 60 Anti-Plasmodium IgG total 35 Anti-Rubella-Virus 33, 68 Anti-Schistosoma IgG 35 Anti-Streptokokken-Desoxyribonuklease IgG 35 anti-streptolysin O 19 Antithrombin 21, 60 antithrombin III 12 Anti-Toxoplasma-gondii 34, 68 Anti-Treponema pallidum 34, 68 anti-Xa 21, 60 APC-Resistance 21, 60 Apo B100 47 Apo E 47 apolipoproteins 16 arsenic 20 Ascentia Elite 12 AST 15, 23 A-subgroups 30, 31 AI 25 AL 25 allergology 25 AMA 25 ANA 25 ANCA 25 annual report 60 antibodies 26, 60 antinuclear antibodies 25 antiphospholipide ab 25, 60 application 62, 64, 66, 68, 70, 72 application Thrombophilia screening 59 AT3 Cambridge Typ I/II 47 Automatic differential count 7, 62

В

BakNAT1 - Genome evidence 36, 70 BakNAT2 - Genome evidence 37, 70 Bakteriology Minor 38, 70 BAK-TK 37, 70 barbiturate 27 B-cells 14 BA 36 Bakteriology Major 36, 70 BCHE A/K 48 benzodiazepine 27 BG 8 BI 8 bilirubin 16, 32 bilirubin, conjugated 9 bilirubin, direct 9, 15 bilirubin, indirect 9 bilirubin, total 9, 15, 23 bilirubin, unconjugated 9 Blood gas 8, 62 blood groups 30, 31 blood preparation 18 blood samples 14 blood slides 26

BM 37, 38 BNP 9 Bone metabolism 17, 64 bone specific alkaline phosphatase (BAP) 17 Bordetella pertussis 36 BorrBimm 26 Borrelia burgdorferi 37 BRAF V600E 46, 48 Bsml/Apal/Taql 47 B-Streptococci screening 38 B-Streptococci screening 38 B-Streptococci screening for cultural evidence and NAT-methods 38 B-Stscre 38, 70

С

C3 complement 14 C4 complement 14 CA 15-3 22 CA 19-9 22 CA 72-4 22 CA 125 22 cadmium 20 caffein 7 calcitonin 22 calcium 15, 23 calcium, ionized 8, 15 calcium, total 16 cancellation 51 cannabinoide 27 carbamazepine 7 carboxyhemoglobin (COHb) 17 Cardiac markers 9, 62 cardiac troponin I 9 cardiac troponin T 9 **CDT 10** CD transferrin 10, 45 CD Transferrin 62 CEA 22 celiak disease ab 25 Cell count in cerebrospinal fluid 24 Cell count in CSF 66 cerebrospinal fluid 14, 24, 35 Cerebrospinal fluid cytology 35, 68 Certificates 5, 51 CETP 47 changes of orders 56 ChlamTra 38, 70 Chlamydia pneumoniae 36 Chlamydia trachomatis 36 Chlamydia trachomatis antigen 38, 70 chloride 8, 15, 16, 23 cholesterol 15, 16, 23 cholinesterase 15, 23 chromatographic methods 34 chromium 20 circulating tumor DNA 46 citrate 16 citrullinated peptide antibodies 19 CK 23 CK, creatine kinase 15 CK-MB 9 Clin. chem. analytes in urine, qualitative 68 clinical chemical analytes 14, 15, 16, 22, 31 Clinical chemical analytes in CSF 64 Clinical chemical analytes in serum 64, 66 Clinical chemical analytes in urine 64 CM 9

Index

CMV-DNA 42 CMVimm CMV Serology 26, 66 CMV Serology 26, 30, 39, 41 Coagulation 12, 62 cobalt 20 cocain/metab. 27 coeruloplasmin 14 COHb 17 Col1A1 SP1 47 collagen binding 21, 60 coloured solutions 18 Conditions of participation 51 contact 2 Contract type 56 contract type A 56 contract type B 56 contractual relationship 51 copper 15, 20 cortisol 13, 20 court of jurisdiction 51 Coxiella burnetii 36 cPSA 22 creatinine 15, 16, 23 CRP 14 CRP qualitative 14 CrypCand 39, 70 Cryptococcus neoformans and candida albicans antigen 39, 70 CS 9 CSF 14, 24, 32 CSF, lyophilized 15, 32 ctDNA 46,72 CTx (CrossLaps) and P1NP 17 Cultivation and identification of fungi 41, 70 Cultural proof of VRE 44 Culture proof of MRGN 40 Cw antigen 30, 31 cyanocobalamin 23 cyclosporine 9 CYFRA 22 CYP2B6*6 48 CYP2C8 (K399R) 48 Cyp2C9 *2/*3 47, 48 CYP2C19 (*2/*17) 48 CYP2D6 48 CYP3A4*22 48 CYP3A5*3 47 cystatin C 14 Cytokines 24, 66

D

DD 10 D-Dimer 10, 62 D-Dimer (FEU) 10 D-Dimer, quantiativ 10 defibrinated plasma 28 defined genotypes 46 Detection of mycobacteria by culture and differentiation between TB and NTM 44 Detection of tubercle-bacilli by NAT 44 Detection with culture methods 37 Detection with rapid methods 37 DF 26 DHEA-S 13 DI 46 differential blood count 26 differentiation 7 digitoxin 7 digoxin 7

direct Coombs' test 30, 31 DNA 46 DNA preparation 47, 48, 49 DNA isolation 46, 72 DNA Sequencing 49, 72 DPD Ex 14 skipping 48 drugs 27 drug screening in urine 27 Drug screening in urine 66 Drug susceptibility 44 dry chemistry 11, 22, 66 DS 27 ds-DNA-ab 25 DT 10, 45

Е

EBV 43 EBV-EA (early antigen) 27 EBV-EBNA 27 EBVimm 27,66 EBV-VCA 27 ECAT 22 EG 10 EHEC/STEC 37 EJ Semen 45, 72 EMQN 48 **ENA 25** Enteroviren 43 Epstein-Barr-Virus serology 27, 66 erythrocyte count 12 erythrocyte suspension 31 estradiol-17β 13 ET 11, 39 Ethanol 11, 62 ethosuximide 7 Ethylglucuronide 10, 62 everolimus 9

F

factor II 12 factor IX 12 Factor IX Inhibitor 21 factor V 12 factor VII 12 Factor VIII 12, 21, 60 factor VIII Inhibitor 21, 60 factor X 12 factor XI 12 factor XII 12 factor XIII 12 Faktor VII (R353Q) 47 Fees and invoice 56 ferritin 13 fibrinogen 12 Fibrinolyse Parameter I 60 Fibrinolyse Parameter II 60 Fibrinolysis 21 flow cytometry 14 folic acid 13, 23 for IgE total 25 for specific IgE antibodies 25 Francisella tularensis 36 free b-hCG 19 free estriol 19 FSAP 47 FSAP (Marburg-I) 47 FSH 13 full blood count 12 FV-Genotypisierung 46

FV H1299R 47 FV-Leiden 47 FV genotyping 46 FXII c46t 47 FXIII 47, 48 FXIII V34L 47, 48

G

gas equilibrated solution 8 GBM 25 Genome evidence group 1 36, 42, 72 Genome evidence group 2 37, 43, 72 gentamycin 7 GH 11 GL 11 GLDH 15 glucose 8, 11, 15, 16, 23, 32, 62 glucose measuring instrument 12 Glycated hemoglobin 11, 62 GP 2 GPIIIa 47 GR 12 Gram-staining 39, 70 Guarantee 51

Н

HA 7, 12 haptoglobin 14 HAVimm HAV Serology 28, 66 Hb A1 11 Hb A1c 11 HBe 28 HbO2 17 HBsAg 28 HBV-DNA 42 HBVimm1 Serology Minor 28, 66 HBVimm2 HBV Serology Major 28, 66 HBV Serologie 28 HBV serology major 28 HBV serology minor 28 hCG 19, 22 HCVimm 29, 66 HCV-RNA 42 HCV Serologie 29 HDL 16 Helicobacter pylori 37 hematocrit 12 hematology 7, 12, 26 Hematology - Differential blood count 66 Hematology - Full blood count 62 HemoCue 12 hemoglobin 12, 16, 32 hemoglobin derivates 17, 64 hemoglobin (total) 17 Hepatitis E virus 39 Herpes viruses serology 29, 68 HerpVimm 29 HEV PCR Hepatitis E virus 39 70 HFE (H63D, C282Y, S65C) 47 hGH 13 HIT 21,60 HIT - Functional assays 21 HIT - Immunological assays 21 HIV1-RNA 42 HIVimm HIV Serology 29, 68 HLA-B27 14, 48 HLA B*5701 48 HM 13 homocysteine 16

53

Index

Hormones - Group 1 13, 64 Hormones - Group 2 13, 64 HP 13 HPV 43 HS 30 HSV 29 HSV1/2 43 HTLV 30 Human T-lymphotropic virus 30

I

IA 30 Identification of bacteria 37 Identification of fungi 41, 70 Identification of mycobacteria 44 IG 14 IaA 14.15 IgA-RF 19 IgE 14, 25 IgE-antibodies 26 IgE total 25 IGF-1 13 IGFBP-3 13 IgG 14, 15, 16 IgG-RF 19 IgM 14, 15 IgM-RF 19 IH 31 IL-6 24 IL6 (G174C) 48 IL-8 24 IL-10 24 IL28B (C/T Polymorphismus) 48 IM 31 Immunohematology 31 Immunohematology automated 30, 68 immunohematology Major 31, 68 Immunohematology Minor 31, 68 Immunophenotyping 14, 64 immunosuppressiva 9 Immunosuppressives 62 imprint 2 indices 15 Infl-RSV 40.70 Influenca and RSV antigen evidence 40 Influenza A/B 43 Information for application 56 INR 12 insulin 13 Interleukin-6 24 Interleukin-8 24 Interleukin-10 24 internet 5,49 invoice 56 iron 15, 20, 23 IR-spectra 30 IRT 17 IS 14 isoenzyme 15 ITGA2 47 ITGA2 Gplalla C807T 47

Κ

K-EDTA 46 Kell antigen 30, 31 ketone 16, 32 KL 14 KRAS Codon 12/13/61 46, 48 KS 15 KU 16, 31 KUST 31 L L1007fins 47 lactate 8, 15, 23 LBP 24 LCT 47 LCT c-13910t 47 LDH 15, 23 LDL 16 Legionella pneumophila 36 leucocyte count 12, 14 leukocytes 16, 32 LH 13 lipase 15, 23 lipopolysaccharide-binding-protein 24 lipoprotein(a) 16 Lipoproteins 16, 64 Listeria monocytogenes 37 lithium 7, 15, 23 LKM-1 25 long-time evaluation 60 Low-Molecular Weight heparin Monitoring 21 Low-Molecular Weight heparin Monitoring (anti-Xa) 21, 60 LP 16 LSD 27 Lupus Anticoagulant 21, 60 lymphocyte count 14

Μ

magnesium 15, 16, 23 MaMulmm 32, 68 MCH 12 MCHC 12 MCV 12 mercury 20 methadon/metab. 27 methaqualon/metab. 27 metHb 17 methemoglobin (metHb) 17 methotrexate 7 MG1 47 MG2 48 Microscopy detection of acid-fast bacilli 44 molecular biology 47, 48 Molecular diagnostic proof of Carbapenemases 40 Molecular diagnostic proof of Van A / Van B 44 Molecular genetics 47 Molecular genetics group 1 72 Molecular genetics group 2 72 Morbilli and mumps serology 32, 68 morbilli IgG + IgM 32 MRGN Screening 40, 70 MRSA Screening 40, 70 MRSA Screening for cultural evidence and NAT-methods 40 MTHFR (C677T, A1298C) 47 multimers 21 MultiVir NAT 72 mumps IgG + IgM 32 M. Wilson (ATP7B-C3207A) 47 method of identification 46 methodological survey 46 multimers 60 Mycoplasma pneumoniae 36

MykCult 41, 70 MykIdent 41, 70 myoglobine 9

Ν

NBS 16 Neisseria gonorrhoeae 37 Neonatal bilirubin 8, 62 neonatalogy 9 Net prices plus VAT 2, 56 Newborn screening 16 nickel 20 nitrite 16, 32 NK-cells 14 NOD2 47 NOD2 (R702W, G908R 47 NoroPCR 41 NoroVirus PCR 41, 70 NSE 22 NT-proBNP 9

0

OB 32 OH 17 oligoclonal bands 32 Oligoclonal bands in CSF 68 Onconeural ab 25 online data entry 5 online ordering 5 online user 5, 6 opiates/opioide 27 order surveys 56 OS 17 osmolality 15, 16 osteocalcin 17 oxalate 16 oxyhemoglobin (HbO2) 17

Ρ

p24 29 PAI-1 21,60 PAI-I 4G5G 47 pancreatic amylase 15, 23 PAP 17, 22 PAPP-A 19 Pappenheim 26 paracetamol 23 ParasitB 42, 70 Parasites in blood 42, 70 Parasites in stool 42, 70 ParasitS 42, 70 parathormones 13 Parvovirus B19 Serology 33, 68 pCO2 8 PCT 24 pH 8, 16, 32 PH 2, 18 pharmaceutical drugs 34 phencyclidine 27 phenobarbital 7 phenytoin 7 phosphorus 23 phosphorus, inorganic 15, 16 Photometer control 18, 64 Plasminogen 21, 60 platelet count 12 pO2 8 POCT 11 POCT/dry chem. 62 PolyVir1 42, 72

PolyVir2 43, 72 potassium 8, 15, 16, 23 prealbumin 14 pregnancy 32 Pregnancy diagnostic 19, 64 primidone 7 Proficiency panel to detect bacteria in platelet concentrates 37 progesterone 13 prolactin 13 propoxyphene 27 prostate 15 protein 16, 32 Protein C 21, 60 Protein C Pathway Test 21 protein S activity 21, 60 protein S antigen 21, 60 protein, total 15, 16, 23 Prothrombin 47 prothrombin time 12 PSA 22 PSA free 22 pvB19imm 33 pvB19imm Parvovirus B19 Serology 68 pyridoxal-5-phosphate 23

Q

QBC systems 12 QuaDeGa 45 quotients 15

R

ratio 260/280 46 RE 18 red cells 24 reference laboratories 50 Reflotron 23 registration 6 renin 13 renin-activity 13 resistance 38 resistance testing 36 Reticulocytes 18, 64 retinol 23 RF 18 RfB office 50 rhesus-factor 30, 31 rhesus-system (rhesus-formula) 30, 31 Rheumatoid factors 18, 19, 64 RoetLimm 33 **RSV 43**

S

S-100 22 SA 19 salicylic acid 23 Saliva diagnostic 20, 66 Salmonella enterica 37 SCC 22 scientific advisors 50 SD 19 selenium 20 Serum proteins 14, 64 SHBG 13 sIL-2R 24 sirolimus 9 SMA 25 sodium 8, 15, 16, 23 sol. transferrin receptor 14 soluble IL-2 receptor 24 SP 20, 33 specific gravity 16, 32 specific IgE antibodies 25 SQ 49 statistics 5 steroid hormones 13 subscription 51, 56 subscription fee 21 survey directors 50 SV 20 SX 33 Systematic toxicologic analysis 33, 68

Т

T3, free 13 T3, total 13 T4. free 13 T4, total 13 tacrolimus 9 TBG 13 T-cells 14 testosterone 13 test strip and pregnancy test, test strips 9 TG Ab 19 TH 21 T-helper cells 14 theophylline 7 Therapeutic drug monitoring 7, 62 Thrombin Generation Test 21, 60 thrombin time 12 Thrombophilia module I 21, 60 Thrombophilia module II 21, 60 Thrombophilia screening 21, 66 thyreoglobulin 22 Thyroid antibodies 19, 64 thyroid hormones 13 thyroid peroxidase 19 thyrotropin-receptor 19 TM 22 TNF alpha (238, 308) 48 TNFα 24 tobramycin 7 tocopherol 23 topics 2 total protein 15 toxic agents 34 Toxicologic analyses 34, 68 ToxoGen 43, 72 ToxoGimm 34 Toxoplasma Gondii Genom 43, 72 t-PA 21, 60 TPA 22 TPMT 48 TPO Ab 19 TPS 22 TR 22 Trace elements in urine 20, 66 transferrin 14 TrepPimm 34 triglycerides 15, 16, 23 TSH 13, 17 TSH-R Ab 19 T-suppressor cells 14 Thrombophilia screening 59 TubDiag 44, 72 Tuberculosis diagnostic 44 Tumor markers 22, 66

tumor necrosis factor-alpha 24 TX 34

U

UGT1a1 47 UGT1A1 (*28) 48 Unfractionated Heparin Monitoring 21, 60 Unfractionated Heparin Monitoring (anti-Xa) 21, 60 urea 15, 16, 23 uric acid 15, 16, 23 Urinary calculus 30, 68 urine 16, 20, 31, 33 Urine sediment 35, 68 urobilinogen 16, 32 US 35

۷

valproic acid 7 vancomycin 7 VariAimm various analytes 35, 68 Various immunological analytes 35 VDR 47 VDR (Bsml/Apal,Taql) 47 visual microscopy 18 vitamin A 23 vitamin B6 23 vitamin B12 13, 23 vitamin D 23 vitamin D total 23 vitamin E 23 Vitamins 23 Vitamins and analgesics 23, 66 Vitros 23 VKORC1 47 VKORC1 (G-1639A/C1173T) 47 Von Willebrand Factor 60 Von Willebrand Factor module 21 VREscre 44 VRE Screening 44, 72 VT 23,66 VZV 29, 43

W

watery coloured solutions 18 web-based assessment 35 website 5 wet chemistry 15 white cells 24 Withdrawal 51

Y

yearly order 51, 56 youdenplots 5

Ζ

zinc 20 ZL 24, 35 ZY 24 ZZ 35

55

How to order surveys / fees / invoice /notes

Contract type

Contract type A - subscription

You will receive all surveys which you marked on the order sheet. If you choose contract type A, then your individual order will automatically be renewed annually as long as you do not cancel subscripton.

Contract type B - yearly order

You will receive all surveys which you marked on the order sheet. If you choose contract type B you will get the ordered surveys and nothing else. To receive further surveys for the following year: a new order will be necessary.

Information for application

It is possible to choose either contract type A (permanent subscription) or contract type B (yearly order). The application sheets are attached in this brochure. Please mark the survey desired in the appropriate spaces and submit promptly.

Participants from Europe with the exception of Germany are requested to specify their VAT (value added tax) number.

Changes of orders

For both types of contracts, any changes of orders are possible up to the application deadline of the corresponding survey.

Together with this time table for the next year you will receive an overview of the surveys you already have ordered. This overview should also be used for an order confirmation or changes in your orders.

► Fees and invoice

Net prices plus VAT. Costs for shipment with normal letter post are included. If the shipping conditions of the Deutsche Post should change for letters, a corresponding price adjustment is possible. The fees for each survey are given on the following pages.

Please fill out the application forms and send them to the preprinted address.

The invoices will be sent to all German participants after the surveys half-yearly (June and December). Foreign participants will get an invoice after the survey and depending on the number of the ordered surveys half-yearly (June and December) or only yearly (December).

Notes:


Some parts of the survey (packing / data transfer) can from time to time be subcontracted. When subcontracting occurs, it is placed with a competent subcontractor and the proficiency testing provider is responsible for this work.

Parts of survey evaluations may be used for publications making note of the origin.

Referenzinstitut für Bioanalytik

Reference Institute for Bioanalytics Office Friesdorfer Straße 153 53175 Bonn GERMANY

Office Telephone +49 228 926895-0 Telefax +49 228 926895-29 Internet: www.rfb.bio E-mail: info@dgkl-rfb.de



Alteration of contact information

Delivery address	S
Institute:	
Name:	
Street:	
City:	
Country:	
Telephone:	
Telefax:	
E-mail:	
Order confirmat	ion no:
VAT:	
Contact person:	
Registration as	online user 🔲 (requires e-mail address)
Invoice Address	if different from delivery address
Institute:	
Name:	
Street:	
City:	
Telephone:	
Telefax:	

Signature



Reference Institute for Bioanalytics Office Friesdorfer Straße 153 53175 Bonn GERMANY

Office Telephone +49 228 926895-0 Telefax +49 228 926895-29 Internet: www.rfb.bio E-mail: info@dgkl-rfb.de

Thrombophilia screening 2017 please cross on the back.

Dear participant

X

if you are already registered as participant, please enter your participant number. This will be sufficient unless your address has changed.

participant no	
· · ·	

new client

Delivery address	
Institute:	
Name:	
Street:	
City:	
Country:	
Telephone:	
Telefax:	
E-mail:	
Order confirmation no:	
VAT:	
Contact person:	
Registration as online user 🔲 (requires e-mail address)	Your comment
Invoice address if different from delivery address	
Institute:	
Name:	
Street:	
City:	
Telephone:	
Telefax:	

In accordance with he participation conditions for the survey Thrombophilia screening, I hereby declare my participation in the ordered survey outlined in the current survey plan (see side back).

Date

Signature

The participation fees are specified in the current annual survey plan.

participant no	
	\supset

96,50 €

We can not accept cancellations during the annual programme.

new client 🗌

1		nual subscription fee	87,50 €
2		esult submission via Internet / report internet	137,50 €
2		esult submission via Internet / report internet + post	,
1		alytes four times yearly: TH1/17, TH2/17, TH3/17, TH4/17	350,00 €
I		Thrombophilia module I Includes an annual report on the long-time evaluation of test results Antithrombin (activity and antigen) Protein C (activity [chromogenic and clotting] and antigen) Protein S activity Protein S antigen (free and total)	000,00
2		Thrombophilia module II APC resistance	135,00 €
3		Lupus Anticoagulant / Antiphospholipide Antibodies	135,00 €
4		Von Willebrand Factor Module (antigen, activity, collagen binding, multimers, Factor VIII)	123,00 €
5		ADAMTS-13 (acitivity and antigen)	157,50 €
6		Factor XIII	123,00 €
7		Fibrinolysis parameters I (Plasminogen, Antiplasmin)	123,00 €
8		Fibrinolysis parameters II (t-PA, PAI-1)	123,00 €
9		Unfractionated Heparin Monitoring (anti-Xa)	114,00 €
A		Low-Molecular Weight Heparin Monitoring (anti-Xa)	114,00 €
	Ana	alytes two times yearly:	
В		Factor VIII Inhibitor (TH2/17 + TH4/17)	138,00 €
С		Thrombin Generation Test (TH2/17 + TH4/17)	132,50 €
D		ADAMTS-13 (inhibitor) (TH2/17 + TH4/17)	80,00 €
E		Factor IX Inhibitor (TH1/17 + TH3/17)	138,00 €
	Ana	alytes one time yearly:	
F		HIT - Immunological assays (TH3/17)	82,50 €

HIT - Functional Testing (TH3/17)

G

Office Telephone +49 228 926895-0 Telefax +49 228 926895-29 Internet: www.rfb.bio E-mail: info@dgkl-rfb.de

Referenzinstitut für Bioanalytik

Reference Institute for Bioanalytics Office Friesdorfer Straße 153 53175 Bonn GERMANY

Application form 1

Dear participant,

If you are already registered as participant, please enter your participant number. This will be sufficient unless your address has changed.

Delivery address
Institute:
Name:
Street:
City:
Country:
Telephone:
Telefax:
E-Mail:
Order confirmation no:
VAT:
Contact person:
Registration as online user 🔲 (requires e-mail address)
Invoice Address if different from delivery address
Institute:
Name:
Street:
City:
Telephone:
Telefax:
Your comment

In accordance with the participation conditions I hereby declare my participation in the ordered surveys. (Participation conditions see page 51, contract type see page 56)

participant no

new client 🗌

Signature

Quanti	tative determinati	ons
Autom	atic differential co	p. 7
Autom	subscription	yearly order
AD1		additional samples
AD2		additional samples
AD3		additional samples
AD4		additional samples
Therap	eutic drug monito	·
	subscription	yearly order
AK1	set 1 set 2	additional sets
AK2	set 1 set 2	additional sets
AK3	set 1 set 2	additional sets
AK4	set 1 set 2	additional sets
Ammo		p. 8
AM1	subscription	yearly order
		additional samples
AM2		additional samples
AM3		additional samples
AM4 Blood		additional samples
Βίσου (_	p. 8 yearly order
BG1	subscription	additional samples
BG2		additional samples
BG3		additional samples
BG4		additional samples
Neonat	al bilirubin	p. 8
	subscription	yearly order
BI1		additional samples
BI2		additional samples
BI3		additional samples
BI4		additional samples
Cardia	c markers	p. 9
	subscription	yearly order
CM1	set 1 set 2	additional sets
CM2	set 1 set 2	additional sets
CM3	set 1 set 2	additional sets
CM4	set 1 set 2	additional sets
Immun	osuppressives	p. 9
	subscription	yearly order
CS1	set 1 set 2	additional sets
CS2	set 1 set 2	additional sets

	<	>
		new client
D Dimon		- 40
D-Dimer		p. 10
DD 4	subscription	yearly order
DD1		additional samples
DD2		additional samples
DD3		additional samples
DD4 CD Trans	formin	additional samples
CD Trans		p. 10
DT1	subscription	yearly order additional samples
DT2		additional samples
Ethylglud	curonide	p. 10
Enyight	subscription	yearly order
EG1		additional samples
EG2		additional samples
Ethanol		p. 11
	subscription	yearly order
ET1		additional samples
ET2		additional samples
ET3		additional samples
ET4		additional samples
	hemoglobin	p. 11
,	subscription	yearly order
GH1		additional samples
GH2		additional samples
GH3		additional samples
GH4		additional samples
Glucose	("wet", "POCT/d	
	subscription 🗌	yearly order
GL1		additional samples
GL2		additional samples
GL3		additional samples
GL4		additional samples
Coagulat	ion	p. 12
	subscription 🗌	yearly order 🗌
GR1		additional samples
GR2		additional samples
GR3		additional samples
GR4		additional samples
Hematol	ogy - Full blood o	count p. 12
	subscription	yearly order
HA1		additional samples
HA2		additional samples
HA3		additional samples
HA4		additional samples

participant no

Office Telephone +49 228 926895-0 Telefax +49 228 926895-29 Internet: www.rfb.bio E-mail: info@dgkl-rfb.de

Referenzinstitut für Bioanalytik

Reference Institute for Bioanalytics Office Friesdorfer Straße 153 53175 Bonn GERMANY

Application form 2

Dear participant,

X

If you are already registered as participant, please enter your participant number. This will be sufficient unless your address has changed.

Delivery address	
Institute:	
Name:	
Street:	
City:	
Country:	
Telephone:	
Telefax:	
E-Mail:	
Order confirmation no:	
VAT:	
Contact person:	
Registration as online user 🔲 (requires e-mail address)	
Invoice Address if different from delivery address	
Institute:	
Name:	
Street:	
City:	
Telephone:	
Telefax:	
Your comment	

In accordance with the participation conditions I hereby declare my participation in the ordered surveys. (Participation conditions see page 51, contract type see page 56)

Date

Signature



new client

Application form 2

Hormonoo Group 1	p. 13
Hormones - Group 1	
Subscription	yearly order
HM2	additional samples
HM2 HM3	additional samples
	additional samples
HM4	additional samples
Hormones - Group 2	p. 13 yearly order
subscription	additional samples
HP2	
HP3	additional samples
HP3	additional samples
Serum proteins	additional samples p. 14
IG1	yearly order
IG1	additional samples
IG2	additional samples
	additional samples
IG4	additional samples
Immunophenotyping	p. 14
subscription	yearly order
IS1	additional samples
IS2	additional samples
Clinical chemical analyte	
subscription	yearly order
KL1	additional samples
KL2	additional samples
KL3	additional samples
KL4	additional samples
Clinical chemical analyte	
subscription	yearly order
KS1 KS2	additional samples
	additional samples
KS3	additional samples
KS4	additional samples
	additional samples
KS6	additional samples
KS7	additional samples
KS8	additional samples
Clinical chemical analyte	_
subscription	yearly order
	additional samples
KU2	additional samples
KU3	additional samples
KU4	additional samples
Lipoproteins	p. 16
LP1	yearly order
	additional samples
LP2	additional samples
LP3	additional samples
LI 4	additional samples

new client **Newborn Screening** p. 16 yearly order subscription NBS1 additional samples NBS2 additional samples NBS3 additional samples NBS4 additional samples Hemoglobin derivates p. 17 subscription vearly order OH1 additional samples OH2 additional samples OH3 additional samples OH4 additional samples Bone metabolism p. 17 subscription yearly order OS1 additional samples OS1 additional samples **Photometer control** p. 18 yearly order subscription PH1 additional samples PH2 additional samples **Reticulocytes** p. 18 subscription vearly order RE1 additional samples RE2 additional samples RE3 additional samples RE4 additional samples **Rheumatoid factors** p. 18 subscription 🦳 yearly order 🗌 set 1 RF1 additional sets set 2 set 1 RF2 additional sets set 2 set 1 RF3 additional sets set 2 set 1 RF4 additional sets set 2 Thyroid antibodies p. 19 yearly order subscription SA1 additional samples SA2 additional samples **Pregnancy diagnostic** p. 19 subscription 🔲 yearly order 🛄 set 1 SD1 additional sets set 2 set 1 SD2 additional sets set 2 set 1 SD3 additional sets set 2 set 1 SD4 additional sets

set 2

participant no

64

Office Telephone +49 228 926895-0 Telefax +49 228 926895-29 Internet: www.rfb.bio E-mail: info@dgkl-rfb.de

Referenzinstitut für Bioanalytik

Reference Institute for Bioanalytics Office Friesdorfer Straße 153 53175 Bonn GERMANY

Application form 3

Dear participant,

If you are already registered as participant, please enter your participant number. This will be sufficient unless your address has changed.

	participant no	
$\langle \$		
	new client	

Delivery address
Institute:
Name:
Street:
City:
Country:
Telephone:
Telefax:
E-Mail:
Order confirmation no:
VAT:
Contact person:
Registration as online user
Invoice Address if different from delivery address
Institute:
Name:
Street:
City:
Telephone:
Telefax:
Your comment

In accordance with the participation conditions I hereby declare my participation in the ordered surveys. (Participation conditions see page 51, contract type see page 56)

Date

•••••

Signature

Application form 3

Trace elements in	urine		p. 20
subscri		yearly order 🗌	p. 20
SP1		additional sa	amples
SP2		additional sa	-
Saliva diagnostic			p. 20
subscri	ation	yearly order	μ. 20
SV1		additional sa	amples
SV2		additional sa	-
Thrombophilia so	reenina		p. 21
		extra order on	-
Tumor markers			p. 22
subscri	otion 🗌	yearly order 🗌	
TM1		additional sa	amples
TM2		additional sa	amples
TM3		additional sa	amples
TM4		additional sa	amples
Clinical chemical	analyte	s in serum	p. 22
"dry chemistry"			μ. ΖΖ
subscri	otion 🗌	yearly order 🗌	
TR1		additional sa	amples
TR2		additional sa	amples
TR3		additional sa	amples
TR4		additional sa	amples
Vitamins and ana	lgesics		p. 23
subscri	otion 🗌	yearly order 🗌	
VT1		additional sa	amples
VT2		additional sa	
Cell count in CSF	·	_	p. 24
subscri	otion 🗌	yearly order 🗌	
ZL1		additional sa	amples
ZL2		additional sa	amples
Cytokines		_	p. 24
subscri	otion 🗌	yearly order	
ZY1		additional sa	
ZY2		additional sa	amples
ZY3		additional sa	amples
ZY4		additional sa	amples

Qualitative determinations				
Antinu	uclear antibodie	s p. 25		
	subscription	yearly order		
AI1	set 1 set 2	additional sets		
Al2	set 1 set 2	additional sets		

			partic	cipant no	
	<		new	client 🗌	
Allergol	001/				n 25
Allergoi		rintion 🗌	Voor		p. 25
		ription 🗌	year	ly order 🗌	
AL1	set 1 set 2			additional set	S
AL2	set 1 set 2			additional set	S
AL3	set 1 set 2			additional set	S
AL4	set 1 set 2			additional set	S
Anti-Bor	relia bu	rgdorferi			p. 26
	subsc	ription 🗌	year	ly order 🗖	
BorrBimr	n 1	1 set		additional	sets
BorrBimr	m 2	1 set		additional	sets
CMVimn	n CMV S	erology			р. 26
	subsc	ription 🗌	year	ly order 🗖	
CMVimm	า 1	1 set		additional	sets
CMVimm	1 2	1 set		additional	sets
Hematol	ogy - Di	fferential	bloo	d count	p. 26
	subsc	ription 🗌	year	ly order 🗌	
DF1		Ц		additional san	
DF2		<u> </u>		additional san	
DF3		<u> </u>		additional san	-
DF4				additional san	
Drug sci	reening	in urine			p. 27
					-
	subsc	ription 🗌	year	ly order 🗌	
DS1	subsc	ription	year	additional san	
DS1 DS2	subsc	ription	year	additional san additional san	nples
DS2 DS3	subsc		year	additional san additional san additional san	nples nples
DS2 DS3 DS4				additional san additional san additional san additional san	nples nples nples
DS2 DS3 DS4	ı Epsteir	D-Barr-Vi	rus se	additional san additional san additional san additional san additional san	nples nples
DS2 DS3 DS4	ı Epsteir		rus se	additional san additional san additional san additional san additional san rology ly order	nples nples nples p. 27
DS2 DS3 DS4	n Epstein subsc	D-Barr-Vi	rus se	additional san additional san additional san additional san rology ly order additional	nples nples nples p. 27 sets
DS2 DS3 DS4 EBVimm EBVimm	1 2	D-Barr-Vi ription 1 set 1 set	rus se	additional san additional san additional san additional san additional san rology ly order	nples nples nples p. 27 sets sets
DS2 DS3 DS4 EBVimm	1 2 HAV Se	n-Barr-Vin ription 1 1 set 1 set erology	rus se year	additional san additional san additional san additional san additional san rology ly order additional additional	nples nples nples p. 27 sets
DS2 DS3 DS4 EBVimm EBVimm	1 2 HAV Se	D-Barr-Vi ription 1 set 1 set	rus se year	additional san additional san additional san additional san rology ly order additional additional	nples nples nples p. 27 sets sets p. 28
DS2 DS3 DS4 EBVimm EBVimm HAVimm	1 2 HAV Se subscr	n-Barr-Vin ription 1 1 set 1 set erology	rus se year	additional san additional san additional san additional san additional san rology ly order additional additional ly order additional	nples nples p. 27 sets sets p. 28 sets
DS2 DS3 DS4 EBVimm EBVimm HAVimm HAVimm	1 2 HAV Se subscr 1 2 2	a-Barr-Vin aription broken comparison broken broke	year	additional san additional san additional san additional san rology ly order additional additional	nples nples nples p. 27 sets sets p. 28 sets sets
DS2 DS3 DS4 EBVimm EBVimm HAVimm HAVimm	1 subsci 1 2 HAV Se subsci 1 2 1 2 1 2 1 Serol	n-Barr-Vin ription 1 set 1 set ription 1 set 1 set 1 set 1 set	year	additional san additional san additional san additional san additional san additional san additional additional additional additional additional	nples nples p. 27 sets sets p. 28 sets
DS2 DS3 DS4 EBVimm EBVimm HAVimm HAVimm	1 subsci 1 2 HAV Se subsci 1 2 1 2 1 2 1 Serol	a-Barr-Vin aription broken comparison broken broke	year	additional san additional san additional san additional san additional san additional san additional san additional additional additional additional	nples nples p. 27 sets sets p. 28 sets sets sets p. 28
DS2 DS3 DS4 EBVimm EBVimm HAVimm HAVimm HAVimm HBVimm	1 2 1 1 2 1 1 2 1 1 2 1 1 2 1 1 Serolo 5 1 1 1 1	a b b b b b b b b b b b b b b b b b b b	year	additional san additional san additional san additional san additional san additional san additional san additional additional additional additional y order additional	nples nples nples p. 27 sets sets p. 28 sets sets p. 28 sets sets
DS2 DS3 DS4 EBVimm EBVimm HAVimm HAVimm HAVimm HBVimm HBVimm	1 2 1 4 HAV Se subsci 1 2 1 Serole subsci 1 1 2 1 1 2 1 1 2 1 1 2 1 1 2 1 2 1 1 2 1 1 2 1 2 1 1 2 1 1 2 1 1 2 1 1 2 1 1 2 1 1 2 1 1 2 1 1 2 1 1 2 1 1 2 1 1 2 1 1 2 1 1 1 2 1 1 1 2 1 1 1 2 1 1 1 2 1 1 1 1 1 2 1 1 1 2 1 1 1 1 2 1 1 1 1 1 2 1 1 1 1 1 2 1 1 1 1 1 1 1 1 2 1		year	additional san additional san additional san additional san additional san additional san additional additional additional additional additional additional additional additional	nples nples p. 27 sets sets p. 28 sets sets p. 28 sets sets sets
DS2 DS3 DS4 EBVimm EBVimm HAVimm HAVimm HAVimm HBVimm HBVimm	Epstein subscr 1 HAV Se subscr 1 2 1 Serolo subscr 1 1 1 2 1 2 1 2 1 2 1 2 1 2 1 2 1 2 1		year year year	additional san additional san additional san additional san additional san additional san additional san additional additional additional additional additional additional additional	nples nples nples p. 27 sets sets p. 28 sets sets p. 28 sets sets
DS2 DS3 DS4 EBVimm EBVimm HAVimm HAVimm HAVimm HBVimm HBVimm	Epstein subscr 1 HAV Se subscr 1 2 1 Serolo subscr 1 1 1 2 1 2 1 2 1 2 1 2 1 2 1 2 1 2 1		year year year	additional san additional san additional san additional san additional san additional san additional san additional additional additional y order additional additional additional gadditional additional	nples nples p. 27 sets sets p. 28 sets p. 28 sets p. 28 sets sets p. 28
DS2 DS3 DS4 EBVimm EBVimm HAVimm HAVimm HBVimm HBVimm HBVimm	Epstein subscr 1 2 HAV Se subscr 1 2 1 Serolo subscr 1 1 1 2 2 2 HBV S subscr 2 1		year year year	additional san additional san additional san additional san additional san additional san additional san additional san additional additional additional additional additional additional additional additional additional additional	nples nples p. 27 sets sets p. 28 sets sets p. 28 sets sets sets sets sets sets
DS2 DS3 DS4 EBVimm EBVimm HAVimm HAVimm HBVimm HBVimm HBVimm HBVimm	Epstein subscr 1 2 HAV Se subscr 1 2 1 Serolo subscr 1 1 1 2 1 2 HBV S subscr 2 1 2 1 2 2		year year year	additional san additional san additional san additional san additional san additional san additional san additional additional additional y order additional additional additional gadditional additional	nples nples nples p. 27 sets sets p. 28 sets p. 28 sets sets sets p. 28 sets sets sets
DS2 DS3 DS4 EBVimm EBVimm HAVimm HAVimm HBVimm HBVimm HBVimm	Epsteir subscr 1 2 HAV Se subscr 1 2 1 Serole subscr 1 1 1 2 1 Serole subscr 2 1 1 2 1 2 1 2 1 2 2 1 2 2 1 2 2 1 2 2 1 2 2 1 2 2 1 1 2 1 2 1 1 1 2 1 2 1 2 1 2 1 2 1 2 1 1 2 1 1 2 1 1 2 1 1 2 1 1 1 2 1 1 1 1 1 1 1 2 1		year	additional san additional san additional san additional san additional san additional san additional san additional additional additional additional additional additional additional additional additional additional	nples nples p. 27 sets sets p. 28 sets sets p. 28 sets sets sets sets sets sets
DS2 DS3 DS4 EBVimm EBVimm HAVimm HAVimm HBVimm HBVimm HBVimm HBVimm HBVimm	Epsteir subscr 1 2 HAV Se subscr 1 2 1 Serold subscr 1 1 2 1 Serold subscr 2 1 2 2 1 2 HBV Se subscr 2 1 2 2 1 2 2 1 2 2 1 2 2 1 2 2 1 2 2 1 2 2 1 2 2 1 2 2 1 2 2 1 2 2 1 2 2 1 2 2 1 2 2 1 2 2 1 2 2 1 2 3 1 2 1 2		year	additional san additional san additional san additional san additional san additional san additional san additional additional additional additional additional additional additional additional additional	nples nples nples p. 27 sets sets p. 28 sets p. 28 sets p. 28 sets p. 28 sets sets p. 28
DS2 DS3 DS4 EBVimm EBVimm HAVimm HAVimm HBVimm HBVimm HBVimm HBVimm	Epstein subsci 1 2 HAV Se subsci 1 2 1 Seroli subsci 1 1 1 2 HBV Se subsci 2 1 2 2 1 2 2 HBV Se subsci 1 1 2 1 2 1 2 1 2 1 2 1 2 1 2 1 2 1 2		year	additional san additional san additional san additional san additional san additional san additional san additional additional additional additional additional additional additional additional additional additional	nples nples nples p. 27 sets sets p. 28 sets p. 28 sets sets p. 28 sets sets p. 28 sets p. 28 sets p. 28

Application form for surveys 2017

Office Telephone +49 228 926895-0 Telefax +49 228 926895-29 Internet: www.rfb.bio E-mail: info@dgkl-rfb.de

Referenzinstitut für Bioanalytik

Reference Institute for Bioanalytics Office Friesdorfer Straße 153 53175 Bonn GERMANY

Application form 4

Dear participant,

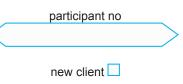
If you are already registered as participant, please enter your participant number. This will be sufficient unless your address has changed.

Delivery address
Institute:
Name:
Street:
City:
Country:
Telephone:
Telefax:
E-mail:
Order confirmation no:
VAT:
Contact person:
Registration as online user \Box (requires e-mail address)
nvoice Address if different from delivery address
Institute:
Name:
Street:
City:
Telephone:
Telefax:
Your comment

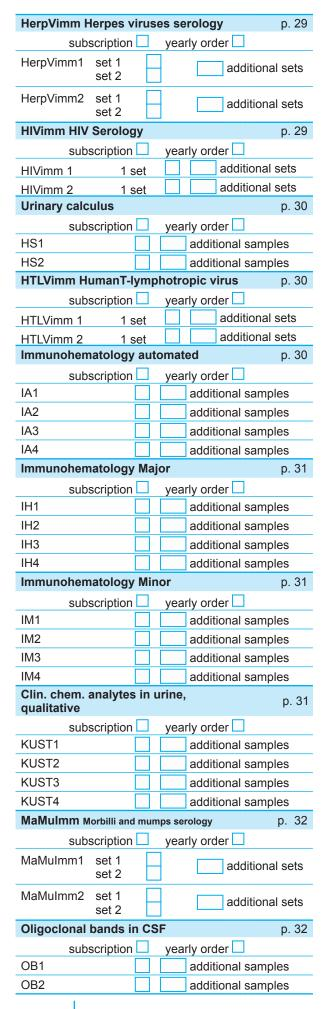
In accordance with the participation conditions I hereby declare my participation in the ordered surveys. (Participation conditions see page 51, contract type see page 56)

Date

Signature



Application form 4



participant no

		new	clien	t 🛄	
pvB19imm Parvovirus B1	9 Serolog	У			p. 33
subsci	ription 🗌	yearl	ly ord	er 🗌	
pvB19imm 1	1 set			additional s	sets
pvB19imm 2	1 set			additional s	sets
Anti-Rubella-V	′irus				р. 33
subcri	ntion	yearly	orde	er 🗌	
RoetLimm 1	· · · · ·	Joany		tional sets	
RoetLimm 2	1 set		-	tional sets	
Systematic to		analys			p. 33
subcri	_	yearly		ar 🗌	P
SX1		ycany		tional samp	les
SX2				tional samp	
Anti-Toxoplasi	ma gondii	i	auui	tional samp	p. 34
-	ption 🗌	yearly	orde	or 🗌	p. 01
ToxoGimm 1	1 set	ycany		tional sets	
ToxoGimm 2	1 set			tional sets	
Anti-Treponer		m	auui		p. 34
subcri		yearly	orde	ar 🗌	p. 01
TrepPimm 1	1 set	yeany		tional sets	
TrepPimm 2	1 set			tional sets	
Toxicologic an			auui	lional sets	p. 34
-	_				p. 0 4
subcri TX1	ption	yearly			
TX2				tional samp	
Urine sedimen			auui	tional samp	
					p. 35
subcri		yearly	orde	er 🛄	
US1					
US2		unalag	ical		
VariAimm various immunological p. 35 analytes					
subcri	ption 🛄	yearly	orde	er 🛄	
	set 1				
	set 2	Plea	se pla	ace	
VariAimm 1	set 3	here			
	set 4	the a	additio	onal order	
	set 5	of your set collection			
	set 6				
	set 1				
	set 2	Please place here the additional order of your set collection			
VariAimm 2	set 3				
	set 5				
	set 6	UT yu	ui st		
Cerebrospinal	fluid cyto	ology			p. 35
subcri	ption 🗌	yearly	orde	er 🗌	
ZZ1					
ZZ2					

Application form for surveys 2017

Office Telephone +49 228 926895-0 Telefax +49 228 926895-29 Internet: www.rfb.bio E-mail: info@dgkl-rfb.de

participant no

new client 🗌

Referenzinstitut für Bioanalytik

Reference Institute for Bioanalytics Office Friesdorfer Straße 153 53175 Bonn GERMANY

Application form 5

Dear participant,

X

If you are already registered as participant, please enter your participant number. This will be sufficient unless your address has changed.

Delivery address
Institute:
Name:
Street:
City:
Country:
Telephone:
Telefax:
E-mail:
Order confirmation no:
VAT:
Contact person:
Registration as online user 🔲 (requires e-mail address)
Invoice Address if different from delivery address
Institute:
Name:
Street:
City:
Telephone:
Telefax:

Your comment

In accordance with the participation conditions I hereby declare my participation in the ordered surveys. (Participation conditions see page 51, contract type see page 56)

Date

Signature

Application form 5

Direct detect	on of patho	ogens
Bakteriology	Major	p. 36
subs	cription 🗌	yearly order 🗌
BA1		
BA2		
BakNAT1 - G	enome evid	lence p. 36
subs	cription 🗌	yearly order 🗌
	analyte 1	analyte 5
BakNAT1 1	analyte 2	analyte 6
	analyte 3	analyte 7
	analyte 4	analyte 8
BakNAT1 - G	enome evid	lence p. 36
subs	cription 🗌	yearly order
	analyte 1	analyte 5
BakNAT1 2	analyte 2	analyte 6
	analyte 3	analyte 7
	analyte 4	analyte 8
BakNAT2 - G	enome evid	lence p. 37
subs	cription 🗌	yearly order
	analyte 1	analyte 4
DOUNIATO 4	analyte 1 analyte 2	analyte 5
BakNAT2 1	analyte 3	analyte 6
	-	
BakNAT2 - Go		
subs	cription 🛄	yearly order
	analyte 1	analyte 4
BakNAT2 2	analyte 2	analyte 5
	analyte 3	analyte 6
BAK-TK		р. 37
subs	cription 🗌	yearly order
BAK-TK 1	Set	
BAK-TK 2	Set	1 Set 2 Set 3
Bakteriology	Minor	p. 38
	cription 🗌	yearly order
BM 1		
BM 2	$\overline{\Box}$	
B-Stscre B-Str	eptococci scre	eening p. 38
	cription	yearly order
B-Stscre 1		additional samples
B-Stscre 2		additional samples
ChlamTra		
Chlamydia tracho		p. 38
	cription	yearly order
ChlamTra 1	_ <u>_</u>	additional samples
ChlamTra 2		additional samples
CrypCand Cryptococcus ne Candida albicans		р. 39
subs	cription 🗌	yearly order 🗌
CrypCand 1		additional samples
CrypCand 2		additional samples

		parti	cipant no	_
<				
		new	client 🗌	_
Gram-staining				p. 39
subscrip	otion 🗌	vear	y order 🗌	
GP1			additional samp	les
GP2			additional samp	
HEV PCR Hepat	itis E viru	JS		p. 39
subscrip	_		y order 🗌	P
•	set	ycan	additional sets	
	set		additional sets	
Infl-RSV - antiger				p.40
subscrip		vear	y order 🗌	p e
•	analyte 1	yean		
	analyte 2			
Infl-RSV - antigen	evidence			p. 40
subscrip	otion 🗌	yearl	y order 🗌	
Infl-RSV 2	analyte 1			
a	analyte 2			
MRGN Screenin	g			p. 40
subscrip	otion 🗌	year	y order 🗖	
MRGNscre 1			additional samp	les
MRGNscre 1			additional samp	les
MRSA Screenin	g			p. 40
subscrip	otion 🗌	year	y order 🗌	
MRSAscre 1			additional samp	les
MRSAscre 2			additional samp	les
MykCult - Cultivation of fung	tion and			p. 41
subscrip	otion	vear	y order 🗌	
MykCult 1		100	additional sampl	es
MykCult 2	Ē		additional sampl	
Mykldent			·	p. 41
Identification of fung	_		_	p. + i
subscrip	otion 🛄	year	y order	
Mykldent 1				
Mykldent 2				
Norovirus PCR				p. 41
subscrip	otion 🗌	year	y order 🗖	
Noro PCR 1			additional sampl	es
Noro PCR 2			additional sampl	es
ParasitB Parasite	s in blood			p. 42
subscrip	otion 🗌	yearl	y order 🗌	
ParasitB 1			additional sampl	es
ParasitB 2			additional sampl	es
ParasitS Parasites	s in stool			p. 42
subscrip	otion 🗌	vear	y order 🗌	
ParasitS 1			additional sampl	es
ParasitS 2			additional sampl	
		-	· · · ·	

70

Application form for surveys 2017

Office Telephone +49 228 926895-0 Telefax +49 228 926895-29 Internet: www.rfb.bio E-mail: info@dgkl-rfb.de

Referenzinstitut für Bioanalytik

Reference Institute for Bioanalytics Office Friesdorfer Straße 153 53175 Bonn GERMANY

Application form 6

Dear participant,

X

If you are already registered as participant, please enter your participant number. This will be sufficient unless your address has changed.

Delivery address
Institute:
Name:
Street:
City:
Country:
Telephone:
Telefax:
E-mail:
Order confirmation no:
VAT:
Contact person:
Registration as online user 🛄 (requires e-mail address)
Invoice Address if different from delivery address
Institute:
Name:
Street:
City:
Telephone:
Telefax:
Your comment

In accordance with the participation conditions I hereby declare my participation in the ordered surveys. (Participation conditions see page 51, contract type see page 56)

Date

Signature

participant no	
 · · ·	

new client

Application form 6

ppnounon						participant no	
PolyVir1 Genome evidence	aroun 1		p. 42		<	>	
	cription	yearly order		new client		new client 🗌	
	set 1			Ejakulat	te investigation		
	set 2	Please place		EJ Sem	en	p. 45	
	set 3	here			subscription	yearly order	
PolyVir1 1	set 4 📃	the additional order		EJ1		additional samples	
	set 5	of your set collection		EJ2		additional samples	
	set 6						
	set 7			Molecular- and cytogenetic investigation			
				ctDNA c	irculating DNA	p. 46	
	set 1	Discourse			subscription	yearly order 🗌	
	set 2	Please place				Please place	
PolyVir1 2	set 4	the additional order		ctDNA1	set A	here	
	set 5	of your set collection		01211/11	set B	the additional order	
	set 6 🗌					of your set collection	
	set 7 📃				🗖	Please place	
	set 8			ctDNA2	set A	here	
PolyVir2					set B	the additional order of your set collection	
Genome evidence	group 2		p. 43	DNA iso	lation	p. 46	
subso	cription 🗌	yearly order 🗌		BRAIDE	subscription	yearly order	
	analyte 1	analyte 5		DI1		additional samples	
PolyVir2 1	analyte 2	analyte 6		DI2		additional samples	
	analyte 3	analyte 7			ar genetics grou	·	
	analyte 4	analyte 8		Molecul			
	analyte 1	analyte 5			subscription	yearly order	
PolyVir2 2	analyte 2	analyte 6			set A		
POIVVIIZ Z	analyte 3	analyte 7			set B	Please place	
	analyte 4	analyte 8		MG1 1	set C	here the additional order	
ToxoGen					set E	of your set collection	
Toxoplasma gone	dii genome		p. 43		set F		
subse	cription 🗌	yearly order 🗌			set A		
ToxoGen 1		additional samp	les		set B	Please place	
ToxoGen 2		additional samp	les	MG1 2	set C	here	
TubDiag Tube	vrculosis di	agnostic	p. 44	MOTZ	set D	the additional order	
Tubblag Tube			p. ++		set E	of your set collection	
subso	cription 🗌	yearly order			set F	• • • • • •	
	set 1			Molecul	ar genetics grou	_	
	set 2				subscription	yearly order	
TubDiag1	set 3				set A		
	set 4				set B	Please place	
	set 5			MG2 1	set C	here	
	set 1				set D	the additional order	
	set 2				set F	of your set collection	
TubDiag2	set 3						
	set 4				set A	Please place	
	set 5				set C	here	
	0			MG2 2	set D	the additional order	
VREscre VRE	Screening		p. 44		set E	of your set collection	
subscription 🗌 yearly order 🗔			set F				
VREscre 1		additional samp	les	DNA se	quencing	p. 49	
VREscre 2		additional samp			subscription	yearly order	
		·		SQ1		additional samples	
				SQ2		additional samples	

72

Reference Institute for Bioanalytics

Friesdorfer Straße 153, 53175 BONN - GERMANY Telephone +49 228 926895-0 - Telefax 0228 926895-29 Internet: www.rfb.bio - E-Mail: info@dgkl-rfb.de