

Surveys 2016

Reference Institute for Bioanalytics Akkredited to DIN EN ISO/IEC 17043





Friesdorfer Straße 153, 53175 BONN - GERMANY Telephone +49 228 926895-0 - Telefax 0228 926895-29 Internet: www.rfb.bio - E-Mail: <u>info@dgkl-rfb.de</u>

Imprint Dok. Nr. PH1-01 Version 1 2016 *Reference Institute for Bioanalytics* agency: Stiftung für Pathobiochemie und Molekulare Diagnostik Friesdorfer Straße 153 53175 Bonn GERMANY

contact:

Telefon: +49 228 926895-0 Telefax: +49 228 926895-29 E-Mail: info@dgkl-rfb.de

registered:

registered in Stiftungsverzeichnis Regierungspräsidium Karlsruhe Registriernummer: AZ 14-0563.1

sales tax ID:

Umsatzsteuer-Identifikationsnummer gemäß §27 a Umsatzsteuergesetz: DE268787733

Dear participant, Dear interested party,

The Reference Institute for Bioanalytics (RfB) has been appointed as an EQA test organisation by the German Medical Association. With our 2016 programme, we will be offering you the whole range of EQAS as stipulated in the quality assurance guidelines for laboratory testing. We have restructured our programme in accordance with these guidelines so as to provide you with a clearer overview of our comprehensive range.

We will also be offering you surveys for approx. 150 further analytes for the purposes of controlling the quality of your range of analyses not covered by the german guidelines. This offer will be continuously extended, be it through information that you provide us with in the course of participant questionnaires or through short e-mails on your part to info@dgkl-rfb.de.

Our surveys has been web-based at the RfB for several years now, i.e. ordering, measured data input and analysis (as PDF) are available online. Use this option, it offers you many advantages (see page 5, web usage).

Valid quality control is dependent upon the quality that we provide you with. Our accredited calibration laboratories in Bonn and Hannover, the reference laboratories in Bad Oeynhausen, Mainz, Mannheim, Karlsruhe and Wuppertal as well as numerous scientific advisors all contribute significantly to the quality of the surveys on offer. We are more than happy to share this expertise with you for the purposes of further supporting you in your daily work.

We look forward to working with you!

Best regards On behalf of the RfB team

Dr. Rolf Kruse

filution /w.].

Dr. Wolf-Jochen Geilenkeuser

Dr. Anja Kessler

Titles of individual chapters

- Quantitative determinations
- Qualitative determinations
- Direct detection of pathogens
- Ejaculate investigation
- Molecular- and cytogenetic investigations

New surveys

BAK TK This survey we will offer in 2016 two times.	page 35
EG Ethylglucuronide This survey we will offer in 2016 two times.	page 10
OS Bone metabolism. This survey we will offer in 2016 two times.	
SV Saliva diagnostic This survey we will offer in 2016 two times.	page 19

Alteration

- The name of the "MultiVir" surveys was changed to "PolyVir1".
- The name of the "MultVir2" surveys was changed to "PolyVir2".
- From 2016 the analyte quinidine (so far in the survey AK) will no longer be offered.

New orders

When ordering new surveys with sets please notice the correct entering of the sets desired.

Fees

Please note that the prices given in this program are net prices.

If you have any questions concerning External Quality Control or our brochureplease call+49 228 926895-0or send us an e-mailinfo@dgkl-rfb.de

List of contents

General informations

	General mormation	13
2	Topics	
3	List of contents	
5	Internet / homepa	age / e-mail
6		
	Registration as o	
52	How to order sur	veys
52	Changes of order	
52	Fees and invoice	
	Quantitative determ	ninations
7	AD Automated	d differential count
7		ic drug monitoring
8	AM Ammonia	io drug mornioning
8	· · · · · · · · · · · · · · · · · · ·	
8	BI Neonatal b	
9	CM Cardiac m	
9		ppressives
9	DD D-Dimer	
10	DT CD Transfe	errin
10	EG Ethylglucu	ronide
10	ET Ethanol	
11		nemoglobin
11		wet" and "POCT/dry chemistry")
		fer for small laboratories)
11		
11 12	GR Coagulatio	
		gy - Full blood count
12	HM Hormones	
13	HP Hormones	- group 2
13	IG Serum pro	teins
14	IS Immunoph	lenotyping
14	KL Clinical ch	emical analytes in cerebrospinal fluid (CSF)
14		emical analytes in serum "wet chemistry"
15		emical analytes in urine
16	LP Lipoproteir	
16		in derivates
16	OS Bone meta	
17	PH Photomete	
17	RE Reticulocy	
18	RF Rheumato	
18	SA Thyroid an	tibodies
18	SD Pregnancy	/ diagnostic
19	SP Trace elen	nents in urine
19	SV Saliva diag	anostic
20		hilia screening (cooperation with the Dutch organization ECAT)
21	TM Tumor mai	
21		emical analytes in serum "dry chemistry"
22		
22		
	UZ Urine cell o	
23		nd analgesics
23		in cerebrospinal fluid (CSF)
23	ZY Cytokines	
	Qualitative determine	nations
24	AI	Antinuclear antibodies
24	AL	Allergology
25	BorrBimm	Anti-Borrelia burgdorferi
25	CMVimm	CMV serology
25	DF	Hematology - Differential blood count
26	DS	Drug screening in urine
26	HAVimm	HAV serology
26	HBVimm1 Minor	
27	HBVimm2 Major	
27	HCVimm	HCV serology
27	HIVimm	HIV serology
28	HS	Urinary calculus
28	HTLVimm	Human T-lymphotropic virus
28	IA	Immunohematology automated
29	IH	Immunohematology Major (extended offer)
29	IM	Immunohematology Minor (basic program)
29	KUST	Clinical chemistry from urine, qualitative test strip and pregnancy test
30	OB	Oligoclonal bands in cerebrospinal fluid (CSF)
30	pvB19imm	pvB19 serology
30	RoetLimm	Anti-Rubella Virus
50		

List of contents

31	SX	Systematic toxicologic analysis
31	ToxoGimm	Anti-Toxoplasma gondii
31	TrepPimm	Anti-Treponema pallidum
32	TX	Toxicologic analyses
32	US	Urine sediment
33	VariAimm	Various immunological analytes
33	ZZ	Cerebrospinal fluid cytology

Direct detections of pathogens

	Direct detections	of pathogens
34	BA	Bacteriology Major
34	BakNAT1	Genome evidence
34	BakNAT2	Genome evidence
35	BAK TK	Proficiency panel to detect bacteria in platelet concentrates
35	BM	Bacteriology Minor
36	ChlamTra	Chlamydia trachomatis AG
36	CrypCand	Cryptococcus neoformans and candida albicans antigen
36	GP	Gram-staining
37	HEVPCR	Hepatitis E virus
37	Infl-RSV	Influenca and RSV antigen evidence
37	MRSA	MRSA screening
38	MykbCult	Cultivation and identification of mycobacteria
38	MykbRes	Sensitivity testing of mycobacterium tuberculosis
38	MykCult	Cultivation and identification of fungi
39	Mykldent	Identification of fungi
39	MykobNAT	Tubercle bacilli genome evidence
39	NoroPCR	Norovirus PCR
40	ParasitB	Parasites in blood
40	ParasitS	Parasites in stool
40	PolyVir1	Genome evidence group 1
41	PolyVir2	Genome evidence group 2
41	ToxoGen	Toxoplasma gondii genome
41	Tubldent	Identification of tubercle bacilli

Ejaculate investigation

42 Semen (cooperation with the German society of andrology and their quality control organization EJ QuaDeGa)

Molecular- and cytogenetic investigation

- DNA isolation 43 DI
- 43
- MG1 Molecular genetics group 1 MG2 Molecular genetics group 2 44
- 45 SQ DNA sequencing
- RfB office 46
- 46 Survey directors
- Reference laboratories 46
- 46 Scientific advisors
- 47 Conditions of participation

Addendum

48 Index

Forms

- 53 Alteration of contact information (address, e-mail, fax, tel. etc.)
- 55 Thrombophilia screening (TH) application form
- Application form 1 Application form 2 58
- 60
- 62 Application form 3
- Application form 4 64
- 65 Application form 5
- 68 Application form 6

Internet / homepage / e-mail

The Reference Institute for Bioanalytics has moved it's website to the handy address

www.rfb.bio

(however, the old address www.dgkl-rfb.de remains valid).

Open to all interested people, you can find there:

- Informations about our current survey program,
- > Evaluations of our surveys (target values, statistics, youdenplots, comments on the evaluation etc.),
- > Informations around the surveys and the Reference Institute.

Registered online users have (after login) more possibilities to handle the whole participation process:

- Online ordering / cancellation,
- Online data entry,
- PDF retrieval of:
 - Protocol of the input of results,
 - Certificates / evaluations,
 - Annual summary in terms of,
 - orders,
 - > certificates,
 - correctness of findings.
- > E-Mail notifications for evaluated surveys with direct links to individual evaluations.
- > Convenient management of multiple participation numbers by "fast user switching" with reduced login effort.
- > Shipment options with reduced paper consumption.
- > Summary over finished surveys per year.

> To register:

Please use the corresponding link on our homepage or use the form on the next page.

> For any questions or comments please contact us via e-mail: info@dgkl-rfb.de

5

Registration as online user



Reference Institute for Bioanalytics Office Friesdorfer Straße 153 53175 Bonn GERMANY

Office Telephone +49 228 926895-0 Fax +49 228 926895-29 Internet: www.rfb.bio E-mail: info@dgkl-rfb.de

Dear participant,

The registration as online user can only take place, if you are applied for surveys.

Address	
Institute:	
Name:	
Street:	
City:	
Telephone:	
Contact person:	
Registration as online user	
E-mail-address:	

participant no

Your comment

Date

Quantitative determinations

AD Automatic differential count

Survey	Application	Sample	survey	period
	deadline	dispatch date	from	to
AD1/16	04.01.16	27.01.16	28.01.16	03.02.16
AD2/16	11.04.16	11.05.16	12.05.16	18.05.16
AD3/16	27.06.16	20.07.16	21.07.16	27.07.16
AD4/16	12.09.16	05.10.16	06.10.16	12.10.16

- €
- Fee for each survey inclusive sample material, net prices plus VAT, plus special freight
 - each additional pair of samples 28,00 € 23,00 €

Sample material blood, liquid, 2 samples each 1 ml

Analytes

differential count of the leukocytes with automatic systems intended not for use overseas

Information

The samples have only a very limited stability and are sent to you therefore with an express or parcel courier. The costs will be added additionally.

AK Therapeutic drug monitoring

Survey	Application	Sample	survey (period
	deadline	dispatch date	from	to
AK1/16	28.12.15	13.01.16	18.01.16	30.01.16
AK2/16	04.04.16	20.04.16	25.04.16	07.05.16
AK3/16	20.06.16	05.07.16	11.07.16	23.07.16
AK4/16	12.09.16	28.09.16	04.10.16	15.10.16

Fee for each survey inclusive sample material, net prices plus VAT				
material	fee	additional set		
set 1	54,00 €	34,00€		
set 2	45,50 €	34,00€		
set 1 and set 2	80,00 €	68,00€		

Sample material

serum, lyophilized set 1: 2 samples each 3 ml serum, lyophilized set 2: 2 samples each 3 ml

Analytes

set 1 carbamazepine digoxin ethosuximide lithium phenobarbital

phenytoin primidone theophylline valproic acid amikacin caffein digitoxin gentamycin

set 2

methotrexate tobramycin vancomycin

7

AM Ammonia

Survey	Application	Sample	survey	period
	deadline	dispatch date	from	to
AM1/16	23.11.15	13.01.16	18.01.16	30.01.16
AM2/16	21.03.16	06.04.16	11.04.16	23.04.16
AM3/16	20.06.16	05.07.16	11.07.16	23.07.16
AM4/16	12.09.16	28.09.16	04.10.16	15.10.16

€ Fee for each survey inclusive sample material, net prices plus VAT				
		30,00 €		
	each additional pair of samples	15,00 €		

Sample material

serum or control liquid, 2 samples each 1-3 ml (depending on the manufacturer of samples)

Analyte

ammonia

BG Blood gas

Survey	Application	Sample	survey p	period
	deadline	dispatch date	from	to
BG1/16	04.01.16	20.01.16	25.01.16	06.02.16
BG2/16	29.03.16	13.04.16	18.04.16	30.04.16
BG3/16	11.07.16	27.07.16	01.08.16	13.08.16
BG4/16	04.10.16	19.10.16	24.10.16	05.11.16

Fee for each survey inclusive sample material, net prices plus VAT			
			40,00 €
	ead	ch additional pair of samples	20,00 €
	Sample material		

gas equilibrated solution, liquid , 2 ampoules each 2 ml

Analytes		
pН	calcium, ionized	potassium
pCO ₂	chloride	lactate
pO ₂	glucose	sodium
	pCO ₂	pH calcium, ionized pCO ₂ chloride

BI Neonatal bilirubin

Survey	Application	Sample	survey	survey period	
	deadline	dispatch date	from	to	
BI1/16	28.12.15	13.01.16	18.01.16	30.01.16	
BI2/16	29.03.16	13.04.16	18.04.16	30.04.16	
BI3/16	27.06.16	13.07.16	18.07.16	30.07.16	
BI4/16	26.09.16	12.10.16	17.10.16	29.10.16	

Fee for each survey inclusive sample material, net prices plus VAT					
		each additional pair of samples	40,00 € 25,00 €		
Sample material					
serum, lyophilized, 2 samples each 2 ml					
Analytes					
bilirubin, total	bilirubin, conjugated bilirubin, direct	bilirubin, unconjugated bilirubin, indirect			
Information					

These specimens contain concentrations of bilirubin which are characteristic in neonatology.

CM Cardiac m					
Survey	Application deadline	Sample dispatch date		survey per from	iod to
CM1/16	18.01.16	03.02.16	08.02.16		20.02.16
CM2/16	11.04.16	27.04.16	02.05.16		14.05.16
CM3/16	27.06.16	13.07.16	18.07.16		30.07.16
CM4/16	12.09.16	28.09.16	04.10.16		15.10.16
Fee for each surve	y inclusive sample r	naterial, net prices p	lus VAT		
		se	material set 1 set 2 t 1 and set 2	fee 47,00 € 32,50 € 71,00 €	additional se 29,00 € 27,00 € 56,00 €
Sample material					
serum, lyophilized serum, lyophilized	set 1: 2 sample set 2: 2 sample If you order onl		e only samples	for the deter	mination of BNP.
Analytes					
set 1 CK-MB myoglobine	NT-proBNP cardiac troponin I	cardiac troponi test strips	n T	set 2 BNP	
CS Immunosu	Ippressives				
Survey	Application deadline	Sample dispatch date		survey per from	iod to

Survey	Application	Sample	survey period	
	deadline	dispatch date	from	to
CS1/16	25.01.16	16.02.16	17.02.16	27.02.16
CS2/16	08.08.16	30.08.16	31.08.16	10.09.16

€ Fee for each survey inclusive sample material, net prices plus VAT		
material	fee	additional set
set 1	39,00 €	27,00 €
set 2	34,00 €	14,00 €
set 1 and set 2	53,00 €	41,00€

	Sample material	
	hemolyzed blood hemolyzed blood	set 1: 4 samples each 1,5 ml set 2: 2 samples each 1,5 ml
	Analytes	

set 1 cyclosporine sirolimus tacrolimus

set 2 everolimus

DD D-Dimer

Survey	Application deadline	Sample dispatch date	survey from	period to
DD1/16	18.01.16	03.02.16	08.02.16	20.02.16
DD2/16	18.04.16	03.05.16	09.05.16	21.05.16
DD3/16	04.07.16	20.07.16	25.07.16	06.08.16
DD4/16	04.10.16	19.10.16	24.10.16	05.11.16

€ Fee for each survey inclusive sample material, net prices plus VAT

39,00 € 20,00 €

Sample material

plasma, lyophilized, 2 samples each 1 ml

Analyte

quantiative: D-dimer D-dimer (FEU) qualitative: D-dimer

DT **CD Transferrin**

Survey	Application deadline	Sample dispatch date	survey from	period to
DT1/16	22.02.16	09.03.16	14.03.16	02.04.16
DT2/16	01.08.16	17.08.16	22.08.16	10.09.16

Fee for each survey inclusive sample material, net prices plus VAT					
	each additional pair of samples	47,00 € 32,00 €			
Sample material					
serum, lyophilized	2 samples each 0,5 ml				
Analyte					

CDT (Carbohydrate Deficient Transferrin)

Information

CDT indicates the presence of so-called alcoholic markers which are employed in the determination of alcohol abuse.

Ethylglucuronide EG

Survey	Application	Sample	survey period	
	deadline	dispatch date	from	to
EG1/16	25.01.16	13.04.16	18.04.16	30.04.16
EG2/16	30.05.16	21.09.16	26.09.16	08.10.16

Fee for each survey inclusive sample material, net prices plus VAT					
	32,00 €				
each additional pair of samples	22,00 €				
Sample material					

urine, lyophilized, 2 samples each 1 ml

Analyte

Ethylglucuronide

Ethanol ET

Survey	Application	Sample	survey period	
	deadline	dispatch date	from	to
ET1/16	11.01.16	27.01.16	01.02.16	13.02.16
ET2/16	04.04.16	20.04.16	25.04.16	07.05.16
ET3/16	11.07.16	27.07.16	01.08.16	13.08.16
ET4/16	04.10.16	19.10.16	24.10.16	05.11.16

€ Fee for each survey inclusive sample material, net prices plus VAT						
each additional pair of samples						
	Sample material					
	serum, liquid, 2 samples each 2 ml					
	Analyte					

ethanol

GH **Glycated hemoglobin**

Survey	Application	Sample	survey period	
	deadline	dispatch date	from	to
GH1/16	11.01.16	27.01.16	01.02.16	13.02.16
GH2/16	11.04.16	27.04.16	02.05.16	14.05.16
GH3/16	27.06.16	13.07.16	18.07.16	30.07.16
GH4/16	04.10.16	19.10.16	24.10.16	05.11.16

Fee for each survey inclusive sample material, net prices plus VAT	
	47,00 €
each additional pair of samples	34.00 €

Sample material

lyophilized full blood or hemolysate, 2 samples each 0,5 ml

Analytes Hb A1

Hb A1c

Glucose (wet and POCT/dry chemistry) GL

Survey	Application	Sample	survey period	
	deadline	dispatch date	from	to
GL1/16	30.11.15	16.12.15	04.01.16	16.01.16
GL2/16	07.03.16	21.03.16	29.03.16	09.04.16
GL3/16	30.05.16	15.06.16	20.06.16	02.07.16
GL4/16	29.08.16	14.09.16	19.09.16	01.10.16

Fee for each survey inclusive sample material, net prices plus VAT				
		30,00 €		
	each additional pair of sam	ples 18,00 €		
	Sample material			

serum, lyophilized, 2 samples each 2 ml

If special blood specimens are available we will use them instead of serum.

Analyte

glucose

Information

The survey "Glucose" is offered to laboratories which determine glucose only. If further clinical chemistry analytes are to be determined, participation in a "Clinical chemical analytes in serum" survey is suggested (KS or TR). This survey is especially recommended for laboratories and practices using glucose measuring instruments, which operate on the basis of pre-portioned reagents (Unit-use) (e. g. Accucheck, Accutrend, Ascensia Elite, HemoCue etc.).

Coagulation GR

Survey	Application	Sample	survey period	
	deadline	dispatch date	from	to
GR1/16	18.01.16	03.02.16	08.02.16	20.02.16
GR2/16	18.04.16	03.05.16	09.05.16	21.05.16
GR3/16	04.07.16	20.07.16	25.07.16	06.08.16
GR4/16	04.10.16	19.10.16	24.10.16	05.11.16

Fee for each survey inclusive sample material, net prices plus VAT

	evaluation pair analytical results
52,50 €	1-5
60,00 €	6-10
7,50 €	each additional 5 pairs of analytical results
32,00 €	each additional pair of samples

each additional pair of samples

Sample material

plasma, lyophilized, 2 samples each 1 ml

Analytes antithrombin III (AT III), activity and concentration factor XI factor II fibrinogen factor V factor XII INR factor VII factor XIII prothrombin time (PT, Quick) factor VIII activated partial thromboplastin time (aPTT) factor IX thrombin time factor X

HA Hematology - Full blood count

Survey	Application	Sample	survey period	
	deadline	dispatch date	from	to
HA1/16	04.01.16	26.01.16	27.01.16	03.02.16
HA2/16	11.04.16	10.05.16	11.05.16	18.05.16
HA3/16	27.06.16	19.07.16	20.07.16	27.07.16
HA4/16	12.09.16	04.10.16	05.10.16	12.10.16

€ Fee fo	Fee for each survey inclusive sample material, net prices plus VAT						
each additional pair of samples							
> Samp	le material						
prepa	red blood, liquid, 2 samples each 1	,5 ml					
> Analy	tes						
	ocyte count tocrit (packed cell volume) globin	leukocyte count MCH MCHC	MCV platelet count				

Information

For the automatic differential count of the leukocytes please order the survey AD. These samples can not be used for the investigation with QBC systems.

HM Hormones - Group 1

Survey	Application	Sample	survey period	
	deadline	dispatch date	from	to
HM1/16	14.12.15	06.01.16	11.01.16	30.01.16
HM2/16	21.03.16	06.04.16	11.04.16	30.04.16
HM3/16	13.06.16	29.06.16	04.07.16	23.07.16
HM4/16	29.08.16	14.09.16	19.09.16	08.10.16

Fee for each survey inclusive sample material, net prices plus VAT

		evaluation pair analytical results 1-4 5-8 each additional 4 pairs analytical results each additional pair of samples		
Sample material				
serum, lyophilized, 2	samples each 3 ml			
Analytes				
aldosterone cortisol DHEA-S	estradiol-17β ferritin progesterone	17-OH-progesterone TBG testosterone	T3, free T3, total T4, free	T4, total TSH
Information				

Information

steroid hormones, thyroid hormones

Free estriol can be determined only in the survey for pregnancy diagnostic (SD).

HP Hormones - Group 2

Survey	Application	Sample	survey period	
	deadline	dispatch date	from	to
HP1/16	14.12.15	06.01.16	11.01.16	30.01.16
HP2/16	21.03.16	06.04.16	11.04.16	30.04.16
HP3/16	13.06.16	29.06.16	04.07.16	23.07.16
HP4/16	29.08.16	14.09.16	19.09.16	08.10.16

	3-6 37 each additional 4 pairs of analytical results 4			33,50 € 37,50 € 4,00 € 22,50 €
Sample material				
serum, lyophilized, 2 samples each 3 ml				
Analytes				
ferritin folic acid FSH hGH (somatotropin/growth hormone)	IGF-1 IGFBP-3 insulin LH	parathormone prolactin renin / renin-activity	SHBG vitamin B ₁₂	

IG Serum proteins

Survey	Application	Sample	survey period	
	deadline	dispatch date	from	to
IG1/16	28.12.15	12.01.16	18.01.16	30.01.16
IG2/16	04.04.16	19.04.16	25.04.16	07.05.16
IG3/16	20.06.16	05.07.16	11.07.16	23.07.16
IG4/16	12.09.16	27.09.16	04.10.16	15.10.16

Fee for each survey inclusive sample material, net prices plus VAT	
evaluation pair analytical results	
1-2	43,00 €
3-6	47,00 €
each additional 4 pairs analytical results	4,00 €
each additional pair of samples	32,00 €
Sample material	
serum, liquid, 2 samples each 1 ml	
Analytes	

albumin	CRP	haptoglobin
α1-antitrypsin	cvstatin C	IgA
α1-glycoprotein	C3 complement	lgE
coeruloplasmin	C4 complement	lgG

IgM transferrin sol. transferrin receptor CRP qualitative

IS Immunophenotyping (flow cytometry)

Survey	Application	Sample	survey period	
	deadline	dispatch date	from	to
IS1/16	01.02.16	22.02.16	23.02.16	25.02.16
IS2/16	22.08.16	12.09.16	13.09.16	15.09.16

Fee for each survey inclusive sample material, net prices plus VAT, plus special freight					
each additional pair of samples					
Sample material					
prepared blood samples, liquid , 2 samples with different analyte concentrations each about 2 ml					
Analytes					
B-cells leukocyte count lymphocyte count	NK-cells T-cells T-helper cells	T-suppressor cells HLA-B27			

Information

The samples have only a very limited stability and are sent to you therefore with an express or parcel courier. The costs will be added additionally.

KL Clinical chemical analytes in cerebrospinal fluid (CSF)

Survey	Application deadline	Sample dispatch date	survey period from to	
KL1/16	04.01.16	20.01.16	25.01.16	06.02.16
KL2/16	14.03.16	30.03.16	04.04.16	16.04.16
KL3/16	06.06.16	22.06.16	27.06.16	09.07.16
KL4/16	05.09.16	21.09.16	26.09.16	08.10.16

Fee for each survey inclusive sample material, net prices plus VAT							
			each additional set	of samples	42,00 € 24,00 €		
Sample material							
CSF, lyophilized serum, lyophilized	2 samples e 2 samples e						
Analytes							
albumin total protein	glucose lactate	lgG IgA	lgM quotients	indices diagnoses			

Information

The additional serum samples serve to calculate the corresponding quotients.

KS Clinical chemical analytes in serum "wet chemistry"

Survey	Application	Sample	survey period	
	deadline	dispatch date	from	to
KS1/16	30.11.15	16.12.15	04.01.16	09.01.16
KS2/16	25.01.16	10.02.16	15.02.16	20.02.16
KS3/16	07.03.16	21.03.16	29.03.16	04.04.16
KS4/16	25.04.16	11.05.16	17.05.16	23.05.16
KS5/16	06.06.16	22.06.16	27.06.16	02.07.16
KS6/16	18.07.16	03.08.16	08.08.16	13.08.16
KS7/16	05.09.16	21.09.16	26.09.16	01.10.16
KS8/16	10.10.16	26.10.16	31.10.16	05.11.16

evaluation pair analytical results	
1-8	42,00 €
9-12	45,00 €
each additional 4 pairs analytical results	3,00 €
each additional pair of samples	23,00 €

Sample material	
serum, lyophilized, 2 samples each 5 ml	
Analytes	
α -amylase α -HBDH, lactate dehydrogenase-1- isoenzyme albumin (chem.) albumin (elektrophoresis) alkaline phosphatase ALT, alanine aminotransferase (GPT) AST, aspartate aminotransferase (GOT) bilirubin, direct	CK, creatine kinase iron γ-globulin (electrophoresis) γ-GT, L-γ-glutamyl-transferase protein, total GLDH, glutamate dehydrogenase glucose uric acid

lipase lithium magnesium sodium pancreatic amylase phosphorus, inorganic acid phosphatase, total acid phosphatase, prostate (only enzyme activity) triglycerides

KU Clinical chemical analytes in urine

Survey	Application deadline	Sample dispatch date	survey from	period to
KU1/16	04.01.16	20.01.16	25.01.16	06.02.16
KU2/16	14.03.16	30.03.16	04.04.16	16.04.16
KU3/16	06.06.16	22.06.16	27.06.16	09.07.16
KU4/16	05.09.16	21.09.16	26.09.16	08.10.16

urea

potassium

creatinine

LDH, lactate dehydrogenase

copper

lactate

				41,00 €
		each additional pai	r of samples	27,00 €
Sample material				
urine, lyophilized, 2 sa	mples each 5 ml			
Analytes				
albumin	urea	Test strip		
α 1-microglobulin	lgG	bilirubin	specific gravity	
α 2-macroglobulin	potassium	ketone	urobilinogen	
calcium, total	creatinine	рН		
chloride	magnesium	protein		
citrate	sodium	glucose		
protein, total	osmolatity	hemoglobin		
glucose	oxalate	leukocytes		
uric acid	phosphorus, inorganic	nitrite		

Information

bilirubin, total

calcium, ionized

cholinesterase

calcium

chloride

cholesterol

The test for pregnancy from urine will be offered in a separate survey. Please see at KUST. A diagnosis of proteinuria can also be given. Clinical information will be available.

Survey	Application deadline	Sample dispatch date	survey p from	eriod to
LP1/16	25.01.16	10.02.16	15.02.16	27.02.16
LP2/16	11.04.16	27.04.16	02.05.16	14.05.16
LP3/16	27.06.16	13.07.16	18.07.16	30.07.16
LP4/16	19.09.16	05.10.16	10.10.16	22.10.16
Fee for each surve	y inclusive samp	le material, net prices	plus VAT	
		eac	h additional pair of sam	43 ples 25
Sample material				
serum, lyophilized, 2	2 samples each 3	ml		
Analytes				
apolipoproteins (A, I cholesterol HDL	B) hc L[omocysteine DL	lipoprotein(a) triglycerides	
H Hemoglobi	n derivates			
Survey	Application deadline	Sample dispatch date	survey p from	period to
OH1/16	04.01.16	20.01.16	25.01.16	06.02.16
OH2/16	29.03.16	13.04.16	18.04.16	30.04.16
OH3/16	11.07.16	27.07.16	01.08.16	13.08.16
OH4/16	04.10.16	19.10.16	24.10.16	05.11.16
Fee for each surve	y inclusive samp	le material, net prices	plus VAT	
		eac	h additional pair of sam	33 ples 17
Sample material hemolysate, lyophili	zed, 2 samples ea	ich 0,5 ml		
Analytes				
hemoglobin (total)	oxyhemoglobin	(HbO ₂) carboxyhe	moglobin (COHb) m	nethemoglobin (me
S Bone metal	bolism			
Survey	Application deadline	Sample dispatch date	survey p from	beriod to
OS1/16	23.01.16	13.04.16	18.04.16	30.04.16
OS2/16	30.05.16	21.09.16	26.09.16	08.10.16
Fee for each surve	y inclusive samp	le material, net prices	plus VAT	
		eac	h additional pair of sam	85 ples 48
Sample material				

osteocalcin, bone specific alkaline phosphatase (BAP), CTx (CrossLaps) and P1NP

PH Photometer control

Survey	Application	Sample	survey	period
	deadline	dispatch date	from	to
PH1/16	18.01.16	03.02.16	08.02.16	20.02.16
PH2/16	15.08.16	31.08.16	05.09.16	17.09.16

€ Fee for each s	Fee for each survey inclusive sample material, net prices plus VAT						
	each additional set of samples						
> Sample mater	Sample material						
watery coloure	watery coloured solutions, 6 ampoules each 10 ml						
> Wave lengths							
260 nm 280 nm 334 nm	340 nm 365 / 366 nm 405 nm	546 nm 560 nm					

Information

The participant measures the absorption of the coloured solutions.

The survey is an instrument control and can also aid in detecting the smaller inaccuracies of a photometer before they are identified in analyses results.

Only the wave lengths listed can be tested.

RE Reticulocytes

Survey	Application	Sample	survey period	
	deadline	dispatch date	from	to
RE1/16	12.10.15	26.01.16	27.01.16	03.02.16
RE2/16	11.04.16	10.05.16	11.05.16	18.05.16
RE3/16	27.06.16	19.07.16	20.07.16	27.07.16
RE4/16	12.09.16	04.10.16	05.10.16	12.10.16

	Fee for each survey inclusive sample material, net prices plus VAT							
	50,50 €							
	each additional pair of samples	34,00 €						
	Sample material							
	blood preparation, liquid, 2 samples each about 1 ml							
	Analytes							

reticulocyte count

Information

The samples can be used for a counting by visual microscopy or by automated cell counting.

RF Rheumatoid factors

Survey	Application	Sample	survey p	period
	deadline	dispatch date	from	to
RF1/16	08.02.16	24.02.16	29.02.16	12.03.16
RF2/16	25.04.16	11.05.16	17.05.16	28.05.16
RF3/16	18.07.16	03.08.16	08.08.16	20.08.16
RF4/16	19.09.16	05.10.16	10.10.16	22.10.16

Fee for each survey inclusive sample material, net prices plus VAT		
material	fee	additional set
set 1	35,50 €	21,00€
set 2	24,00 €	17,50 €
set 1 and set 2	47,50 €	38,50 €
Sample material		

serum, lyophilized, 2 samples each 1 ml

Analytes

set 1 rheumatoid factors anti-CCP-Ab (anti-cyclic citrullinated peptide antibodies) IgA-RF IgG-RF IgM-RF set 2 anti-streptolysin O

A qualitative assessment is also possible.

SA Thyroid antibodies

Survey	Application	Sample	survey period	
	deadline	dispatch date	from	to
SA1/16	14.12.15	09.03.16	14.03.16	26.03.16
SA2/16	23.05.16	10.08.16	15.08.16	27.08.16

€ Fee for each survey inclusive sample material, net prices plus VAT					
each additional pair of samples	34,00 €				
Sample material					
serum, lyophilized, 2 samples each 1 ml					
Analytes					

TSH-R Ab:	thyrotropin-receptor antibodies (TR Ab)
TPO Ab:	thyroid peroxidase antibodies (TPO Ab)
TG Ab:	thyroglobulin antibodies (TG Ab)

SD Pregnancy diagnostic

Survey	Application	Sample	survey p	period
	deadline	dispatch date	from	to
SD1/16	14.12.15	06.01.16	11.01.16	30.01.16
SD2/16	21.03.16	06.04.16	11.04.16	30.04.16
SD3/16	13.06.16	29.06.16	04.07.16	23.07.16
SD4/16	29.08.16	14.09.16	19.09.16	08.10.16

Fee for each survey inclusive sample material, net prices plus VAT
i oo ioi ouoii ou ioj moraonio oumpio matorial, not prioto prao int

material	fee	additional set
set 1	39,00 €	22,00€
set 2	35,00 €	25,00€
set 1 and set 2	65,00 €	47,00€

≻

Sample material

serum, lyophilized

set 1: 2 samples each 2 ml set 2: 2 samples each 1 ml

In set 2 (free estriol) nativ, human samples are used.

Analytes set 1 AFP hCG free β-hCG PAPP-A set 2

free estriol Information

The samples offered in this survey will contain analytes in a concentration range relevant for pregnancy diagnostic. For the qualitative test for pregnancy please order the survey KUST.

Survey	Application deadline	Sample dispatch date	su fron	rvey period າ to	
SP1/16	08.02.16	24.02.16	29.02.16	19.03.	16
SP2/16	25.07.16	10.08.16	15.08.16	03.09.	16
Fee for each su	irvey inclusive samp	le material, net price	s plus VAT		
		e	ach additional pair of	f samples	48,00 34,00
Sample materia urine, lyophilized	al d, 2 samples each 10	(2 × 5) ml			
Analytes					
aluminium arsenic cadmium	chromium cobalt copper	fluoride iron lead	manganese mercury nickel	selenium zinc	
SV Saliva di	iagnostic				
Survey	Application deadline	Sample dispatch date	su fron	rvey period 1 to	
SV1/16	25.01.16	13.04.16	18.04.16	30.04.	16
SV2/16	30.05.16	21.09.16	26.09.16	08.10.	16
Fee for each su	irvey inclusive samp	le material, net price	s plus VAT		
					32,00

saliva preparation, liquid or lyophilized, 2 samples each 2 ml

Analyte

cortisol, 17-OH-progesterone

Survey	Application deadline	Dispatch date	Closing date	
TH1/16		01.03.16	02.04.16	
TH2/16	-	24.05.16	25.06.16	
TH3/16	07.12.15 -	23.08.16	24.09.16	
TH4/16		08.11.16	10.12.16	
	•	material, net prices plus V		
		the two resp. four surveys of es a year) is not possible in the term of te		
		ssion via internet/report interr via internet/report internet+po		86, 123,
	The followi	ng prices are valid in each		405
		Lupus Anticoagulant / A	Thrombophilia module Antiphospholipid Antibodies	435, 132,
Von W	illebrand Faktor module (a	antigen, activity, collagen bind	ling, multimers, Factor VIII)	121,
		ADAMI	IS-13 (activity and antigen) ADAMTS-13 (inhibitor)	153, 153,
			Factor XIII	121,
			(Plasminogen, Antiplasmin)	121,
			parameters II (t-PA, PAI-1) leparin Monitoring (anti-Xa)	121, 112,
			eparin Monitoring (anti-Xa)	112,
	The follow	ing prices are valid in each	-	
			Faktor VIII Inhibitor Thrombin Generation Test	136, 130,
			Factor IX Inhibitor	136,
	The fo	blowing prices are valid in	-	70
		F	HIT - Immunological assays HIT - Functional assays	79, 95,
Sample mate	rial			
-	n, lyophilized, ca. 0,5 - 1 n	nl (1 or 2 sample(s) each)		
Analytes 4 pe	er year: TH1/16, TH2/16, T	ſH3/16, TH4/16		
Thrombophili	ia module			
		rm evaluation of test results.		
	bin (activity and antigen) (activity [chromogenic and	d clotting) and antigon)	Protein S antigen (free and APC Resistance	total)
Protein S		r ciolangj and anagen)	AFC RESISTANCE	
Lupus Antico	agulant / Antiphospholip			
	nd Factor module (antige (activity and antigen)	n, activity, collagen binding, r	nultimers, Factor VIII)	
ADAMTS-13 (ADAMTS-13 (
Factor XIII	· · ·			
	arameters I (Plasminoger			
Unfractionate	arameters II (t-PA, PAI-1) ed Heparin Monitoring (a	nti-Xa)		
Low-Molecula	ar Weight heparin Monito			
Analytes 2 pe				
Thrombin Ge	hibitor (TH2/16 + TH4/16) neration Test (TH2/16 + 1 ibitor (TH1/16 + TH3/16)			
Analytes 1 pe	er year:			
	-			

Information

In cooperation with the Dutch organization ECAT the Reference Institute for Bioanalytics provides special surveys for thrombophilia screening.

The preparation of the survey material, what is in most cases native patient material, the mailing of samples and the evaluation is done by our colleagues from the Netherlands.

Sample material

The samples will consist of lyophilized human plasma with different volume (0,5 to 1 ml).

Per analyte or set of analytes you will get one or two sample(s).

Please note our deadline for the order and please use for the applications the special application form! We can not accept cancellations during the annual programme.

From 2016 on the result submission is only possible via internet.

TM Tumor markers

Survey	Application deadline	Sample dispatch date	survey from	period to
TM1/16	14.12.15	06.01.16	11.01.16	30.01.16
TM2/16	21.03.16	06.04.16	11.04.16	30.04.16
TM3/16	13.06.16	29.06.16	04.07.16	23.07.16
TM4/16	29.08.16	14.09.16	19.09.16	08.10.16

Fee for each survey inclusive sample material, net prices plus VAT

evaluation pair analytical results	
1-2	41,00 €
3-6	46,00 €
each additional 4 pairs of analytical results	5,00 €
each additional pair of samples	33,00 €

Sample material

serum, lyophilized, 2 samples each 2,5 ml

Analytes			
AFP	calcitonin	β-2-microglobulin	S-100
CA 15-3	CFA	PAP (only mass concentration, no enzyme activity)	SCC
CA 19-9	CYFRA	PSA	thyroglobulin
CA 72-4	hCG	cPSA (complexed PSA)	TPA
CA 125	NSE	PSA free	

TR Clinical chemical analytes in serum "dry chemistry"

Survey	Application deadline	Sample dispatch date	survey from	period to
TR1/16	30.11.15	16.12.15	04.01.16	16.01.16
TR2/16	07.03.16	21.03.16	29.03.16	09.04.16
TR3/16	20.06.16	05.07.16	11.07.16	23.07.16
TR4/16	19.09.16	05.10.16	10.10.16	22.10.16

Fee for each survey inclusive sample material, net prices plus VAT	
evaluation pair analytical results	
1-8	39,50 €
9-12	43,50 €
each additional 4 pairs of analytical results	4,00 €
each additional pair of samples	22,00 €

serum, lyophilized, 2 samples each 5 ml

Analytes		
 α-amylase albumin alkaline phosphatase ALT, alanine-aminotransferase (GPT) AST, aspartate-aminotransferase (GOT) bilirubin, total calcium chloride cholesterol cholinesterase CK, creatine kinase 	iron γ -GT, L- γ -glutamyl transferase protein, total glucose uric acid urea potassium creatinine lactate LDH, lactate dehydrogenase lipase	lithium magnesium sodium pancreatic amylase phosphorus inorganic triglycerides

Information

This offer is addressed to users of Vitros and Reflotron systems and other "dry chemistry" instruments.

TS Neonatal screening

Survey	Application	Sample	survey period	
	deadline	dispatch date	from	to
TS1/16	28.12.15	13.01.16	18.01.16	06.02.16
TS2/16	29.03.16	13.04.16	18.04.16	07.05.16
TS3/16	20.06.16	05.07.16	11.07.16	30.07.16
TS4/16	05.09.16	21.09.16	26.09.16	15.10.16

Fee for each survey inclusive sample material, net prices plus VAT						
	each additional set of samples	26,00 €				
	Sample material					
	filter papers, each with 2 dried blood spots					
	Analytes					

Analytes TSH 17-OH-progesterone IRT PAP

UZ Urine cell count

Survey	Application	Sample	su	rvey period
-	deadline	dispatch date	from	n to
JZ1/16	07.03.16	30.03.16	04.04.16	16.04.16
JZ2/16	12.09.16	28.09.16	04.10.16	15.10.16

Fee for each survey inclusive sample material, net prices plus VAT

each additional pair of samples 20,00 €

Sample material

Urine, liquid, 2 samples each 5 ml

Analytes

erythrocyte count only with flow cytometry or automated microscopy leukocyte count

Information

For deliveries abroad additional freight charges will be invoiced possibly.

Survey	Application deadline	Sample dispatch date	survey from	period to
VT1/16	22.02.16	09.03.16	14.03.16	26.03.16
VT2/16	25.07.16	10.08.16	15.08.16	27.08.16
Fee for each su	rvey inclusive sam	ole material, net prices pl	us VAT	
		each	additional pair of san	nples 24
Sample material	l d, 2 samples each 3	ml		
Analytes				
vitamin A	(retinol)		folic a	cid
vitamin B ₆	(pyridoxal-5-phosp	hate)	salicyl	
vitamin B ₁₂ vitamin B ₁	(cyanocobalamin) (thiamine)		parace	etamol / acetaminop
vitamin D		alciferol), 1,25-(OH) ₂ -D3		
vitamin E	(tocopherol) and vit	tamin D total		
L Cell cour	nt in cerebrosp	oinal fluid (CSF)		
Survey	Application deadline	Sample dispatch date	survey from	period to
ZL1/16	31.10.15	02.03.16	07.03.16	12.03.16
ZL2/16	20.06.16	21.09.16	26.09.16	01.10.16
Sample material cerebrospinal flui Analytes erythrocyte coun leukocyte count	id, 2 samples each a	bout 2 ml		
cerebrospinal flui Analytes erythrocyte coun leukocyte count Information In this survey eryt	id, 2 samples each a t	nd leukocytes (white cells)	can be counted with visu	al methods (microsc
cerebrospinal flui Analytes erythrocyte coun leukocyte count Information In this survey eryt or electronic met	id, 2 samples each a t throcytes (red cells) a hods from a cerebro	nd leukocytes (white cells)	can be counted with visu	al methods (microsc
cerebrospinal flui Analytes erythrocyte coun leukocyte count Information In this survey eryt or electronic met	id, 2 samples each a t throcytes (red cells) a hods from a cerebro	nd leukocytes (white cells)	can be counted with visu survey from	
cerebrospinal flui Analytes erythrocyte count leukocyte count Information In this survey eryt or electronic met	id, 2 samples each a t throcytes (red cells) a hods from a cerebro S Application	nd leukocytes (white cells) spinal fluid. Sample	survey	period
cerebrospinal flui Analytes erythrocyte count leukocyte count Information In this survey eryt or electronic met Y Cytokine Survey	id, 2 samples each a t throcytes (red cells) a hods from a cerebro S Application deadline	nd leukocytes (white cells) spinal fluid. Sample dispatch date	survey from	period to
cerebrospinal flui Analytes erythrocyte count leukocyte count Information In this survey eryt or electronic met Y Cytokine Survey ZY1/16	id, 2 samples each a t throcytes (red cells) a hods from a cerebro S Application deadline 08.02.16	nd leukocytes (white cells) spinal fluid. Sample dispatch date 24.02.16	survey from 29.02.16	period to 12.03.16
cerebrospinal flui Analytes erythrocyte count leukocyte count Information In this survey eryt or electronic met Y Cytokine Survey ZY1/16 ZY2/16	id, 2 samples each a t t throcytes (red cells) a hods from a cerebro s Application deadline 08.02.16 18.04.16	nd leukocytes (white cells) spinal fluid. Sample dispatch date 24.02.16 03.05.16	survey from 29.02.16 09.05.16	period to 12.03.16 21.05.16
cerebrospinal flui Analytes erythrocyte count leukocyte count Information In this survey eryt or electronic met Y Cytokine Survey ZY1/16 ZY2/16 ZY3/16 ZY4/16	id, 2 samples each a t t throcytes (red cells) a hods from a cerebro es Application deadline 08.02.16 18.04.16 18.07.16 19.09.16	nd leukocytes (white cells) spinal fluid. Sample dispatch date 24.02.16 03.05.16 03.08.16	survey from 29.02.16 09.05.16 08.08.16 10.10.16	period to 12.03.16 21.05.16 20.08.16
cerebrospinal flui Analytes erythrocyte count leukocyte count Information In this survey eryt or electronic met Y Cytokine Survey ZY1/16 ZY2/16 ZY3/16 ZY4/16	id, 2 samples each a t t throcytes (red cells) a hods from a cerebro es Application deadline 08.02.16 18.04.16 18.07.16 19.09.16	nd leukocytes (white cells) spinal fluid. Sample dispatch date 24.02.16 03.05.16 03.08.16 05.10.16 ble material, net prices pl	survey from 29.02.16 09.05.16 08.08.16 10.10.16 us VAT	period to 12.03.16 21.05.16 20.08.16 22.10.16 39
cerebrospinal flui Analytes erythrocyte count leukocyte count Information In this survey eryt or electronic met Y Cytokine Survey ZY1/16 ZY2/16 ZY2/16 ZY3/16 ZY4/16 Fee for each sur	id, 2 samples each a t t throcytes (red cells) a hods from a cerebro Application deadline 08.02.16 18.04.16 18.07.16 19.09.16 rvey inclusive samp	nd leukocytes (white cells) spinal fluid. Sample dispatch date 24.02.16 03.05.16 03.08.16 05.10.16 ole material, net prices pl each	survey from 29.02.16 09.05.16 08.08.16 10.10.16	period to 12.03.16 21.05.16 20.08.16 22.10.16 39
cerebrospinal flui Analytes erythrocyte count leukocyte count Information In this survey eryt or electronic met Y Cytokine Survey ZY1/16 ZY2/16 ZY2/16 ZY3/16 ZY4/16 Fee for each sur Sample material serum, lyophilize	id, 2 samples each a t t throcytes (red cells) a hods from a cerebro S Application deadline 08.02.16 18.04.16 18.07.16 19.09.16 rvey inclusive samp	nd leukocytes (white cells) spinal fluid. Sample dispatch date 24.02.16 03.05.16 03.08.16 05.10.16 ole material, net prices pl each	survey from 29.02.16 09.05.16 08.08.16 10.10.16 us VAT	period to 12.03.16 21.05.16 20.08.16 22.10.16 39
cerebrospinal flui Analytes erythrocyte count leukocyte count Information In this survey eryt or electronic met Y Cytokine Survey ZY1/16 ZY2/16 ZY2/16 ZY3/16 ZY4/16 Fee for each sur Sample material serum, lyophilize Analytes	id, 2 samples each a t t throcytes (red cells) a hods from a cerebro Application deadline 08.02.16 18.04.16 18.07.16 19.09.16 rvey inclusive samp I d, 2 samples each 2	nd leukocytes (white cells) spinal fluid. Sample dispatch date 24.02.16 03.05.16 03.08.16 05.10.16 Dle material, net prices pl each ml	survey from 29.02.16 09.05.16 08.08.16 10.10.16 us VAT additional pair of san	period to 12.03.16 21.05.16 20.08.16 22.10.16 39 nples 23
cerebrospinal flui Analytes erythrocyte count leukocyte count Information In this survey eryt or electronic met Y Cytokine Survey ZY1/16 ZY2/16 ZY3/16 ZY4/16 Fee for each sur Sample material serum, lyophilize	id, 2 samples each a t t throcytes (red cells) a hods from a cerebro S Application deadline 08.02.16 18.04.16 18.07.16 19.09.16 rvey inclusive samp I d, 2 samples each 2 (IL-6) lipopol (IL-8) procale	nd leukocytes (white cells) spinal fluid. Sample dispatch date 24.02.16 03.05.16 03.08.16 05.10.16 ole material, net prices pl each	survey from 29.02.16 09.05.16 08.08.16 10.10.16 us VAT additional pair of san	period to 12.03.16 21.05.16 20.08.16 22.10.16 39

Qualitative determinations

Al Antinuc	lear antibodies				
Survey	Application deadline	Sample dispatch date		survey peri from	od to
AI1/16	28.12.15	02.03.16	07.03.16		19.03.16
AI2/16	04.07.16	07.09.16	12.09.16		24.09.16
Fee for each su	irvey inclusive sampl	e material, net prices	s plus VAT		
			material set 1 set 2 set 1 and set 2	fee 69,00 € 69,00 € 123,00 €	additional se 42,00 € 42,00 € 84,00 €
Sample materia	ed set 1: abo	ut 6 samples each 0,5 ut 6 samples each 0,5			
Analytes					
ds-DNA-ab	ar ab) e antinuclear ab) rophil cytoplasmatic ab	SMA (s LKM-1) GBM (Antipho Celiak	antimitochondrial a smooth muscle ab (liver-kidney-micr glomerular base n ospholipide ab disease ab eural ab) rosomes)	
AL Allergol					
Survey	Application deadline	Sample dispatch date		survey peri from	od to
AL1/16	01.02.16	17.02.16	22.02.16		05.03.16
AL2/16	25.04.16	11.05.16	17.05.16		28.05.16

Fee for each survey inclusive sample material, net prices plus VAT material

18.07.16

26.09.16

	material	fee	additional set
	set 1	25,00 €	11,00 €
	set 2	57,50 €	38,00€
	set 1 and set 2	67,50 €	49,00€
> Sample material			

03.08.16

12.10.16

serum, lyophilized serum, lyophilized

AL3/16

AL4/16

set 1: 2 samples each 1 ml set 2: 2 samples each 1 ml for IgE total for specific IgE antibodies

08.08.16

17.10.16

20.08.16

29.10.16

The volume of the specimens in some cases may be different depending on the producer.

The samples for the determination of specific IgE-antibodies (set 2) contain allergens from inhallation, food and insects. Expected the following allergens will be offered (changes possible):

AL1/16: birch (t3), mites (d1), peanut (f13), honey bee venom (i1), whear flour (f4), apple (f49)

AL2/16: common ragweed (w1), cat epithelia (e1), strawberry (f44), wasp venom (i3), cow's milk protein (f2), mites (d2)

AL3/16: birch (t3), mites (d1), peanut (f13), honey bee venom (i1), rye flour (f5), mugwort (w6) AL4/16: common ragweed (w1),dog danders (e5), strawberry (f44), wasp venom (i3), celery (f85),

soybean (f14)

Analytes

lgE specific IgE antibodies



Information

From a large number of possible IgE-antibodies we will supply for investigation changing groups of antibodies. It is also possible to give a classification of the stage of sensibilisation.

BorrBimm	Anti-Borrelia b	urgdorferi		
Survey	Application deadline	Sample dispatch date	survey pe from	riod to
BorrBimm1/16	04.04.16	18.05.16	23.05.16	04.06.16
BorrBimm2/16	22.08.16	05.10.16	10.10.16	22.10.16
E Fee for each su	irvey inclusive sampl	e material, net prices p	lus VAT	
		each	additional set of samples	45,00 25,00
Sample materi	al			
	s of defibrinated plasm	a or serum		
Analytes				
IgG, IgM, total				
Information				
For deliveries	abroad additional fre	ight charges will be inv	voiced possibly.	
CMVimm	CMV serology			
Survey	Application deadline	Sample dispatch date	survey pe from	riod to
CMVimm1/16	11.01.16	16.03.16	21.03.16	02.04.16
CMVimm2/16	27.06.16	31.08.16	05.09.16	17.09.16
€ Fee for each su	Irvey inclusive sampl	e material, net prices p	lus VAT	
				84,00
Sample materi	al	each	additional set of samples	42,00
	s of defibrinated plasm	a or serum		
Analytes				
Anti-CMV IgG +	⊦ total Ar	nti-CMV IgM		
Information		3		
For deliveries	abroad additional fre	ight charges will be inv	voiced possibly	
		ight ond goo him so hit		
DF Hemato	logy - Differentia	al blood count		
Survey	Application deadline	Sample	survey pe	
DF1/16	11.01.16	dispatch date 27.01.16	from 01.02.16	to 13.02.16
DF1/16 DF2/16	04.04.16	20.04.16		07.05.16
DF2/10	04.04.10	20.04.10	25.04.16	07.05.10

DF4/16	12.09.16	28.09.16	04.10.16	
Fee for each su	vey inclusive sampl	e material, net prices	plus VAT	

20.07.16

i oo ioi ouoii ouivoy moluoivo oump	io material, net priese plas vici	
		40,50 €
	each additional pair of samples	20,50 €
Sample material		

25.07.16

2 blood slides, stained Pappenheim

04.07.16

DF3/16

06.08.16

15.10.16

DS Drug screening in urine

Survey	Application	Sample	survey period	
	deadline	dispatch date	from	to
DS1/16	01.02.16	17.02.16	22.02.16	05.03.16
DS2/16	25.04.16	11.05.16	17.05.16	28.05.16
DS3/16	11.07.16	27.07.16	01.08.16	13.08.16
DS4/16	19.09.16	05.10.16	10.10.16	22.10.16

€ Fee for each survey inclusive sample material, net prices plus VAT					
each additional pair of samples					
Sample material					
urine, lyophilized, 2 samples each 10 ml					
Analytes					

Analytes				
amphetamine etc. barbiturates benzodiazepines cannabinoids cocain/metab. LSD	(about 30 different) (about 30 different) (about 50 different)	methadon/metab. methaqualon/metab. opiates/opioide phencyclidine propoxyphene tricycl. antidepressants	(about 30 different) (about 10 different)	

Information

Per survey the samples do contain selected drugs from a lot of substances of a drug group.

The parameters specified in this ring trial are to be determined primarily by means of qualitative immunoassays. In this ring trial, users of chromatographic methods are required to merely provide the confirmatory analysis for one lead compound. We offer systematic toxicological analysis in the SX ring trial as well in the TX ring trial, which is also to be assessed clinically with a case history.

HAVimm HAV serology

Survey	Application deadline	Sample dispatch date	surve from	ey period to
HAVimm1/16	11.01.16	16.03.16	21.03.16	02.04.16
HAVimm2/16	27.06.16	31.08.16	05.09.16	17.09.16

Fee for each survey inclusive sample material, net prices plus VAT 65,50 € each additional set of samples 42,00 € Sample material 4 liquid samples of defibrinated plasma or serum

Anti-HAV IgG

Anti-HAV total

Information

Analytes

For deliveries abroad additional freight charges will be invoiced possibly.

Anti-HAV IgM

HBVimm1 HBV serology minor

Survey	Application deadline	Sample dispatch date	survey from	beriod to
HBVimm11/16	11.01.16	16.03.16	21.03.16	02.04.16
HBVimm12/16	27.06.16	31.08.16	05.09.16	17.09.16

€ Fee for each survey inclusive sample material, net prices plus VAT					
		84,00 €			
	each additional set of samples	42,00 €			

> Sample material

4 liquid samples of defibrinated plasma or serum

Analyte
HBsAg

Anti-HBc

Information

For deliveries abroad additional freight charges will be invoiced possibly.

HBVimm2	HBV serology r	najor		
Survey	Application deadline	Sample dispatch date	survey from	period to
HBVimm21/16	11.01.16	16.03.16	21.03.16	02.04.16
HBVimm22/16	27.06.16	31.08.16	05.09.16	17.09.16

Fee for each survey inclusive sample material, net prices plus VAT					
each additional set of samples					
	56,00 €				
Untersuchungsmaterial					
4 liquid samples of	defibrinated plasn	na or serum			
Analytes					
HBsAg Anti-HBs	Anti-HBc HBe	Anti-HBe Anti-HBc-IgM			

Information

For deliveries abroad additional freight charges will be invoiced possibly.

ICVimm	HCV serology			
Survey	Application deadline	Sample dispatch date	survey from	period to
HCVimm1/16	11.01.16	16.03.16	21.03.16	02.04.16
HCVimm2/16	27.06.16	31.08.16	05.09.16	17.09.16

Fee for each survey inclusive sample material, net prices plus VAT					
	84,00 each additional set of samples 42,00				
	Sample material	-			
	•				
	4 liquid samples of defibrinated plasma or serum				
	Analytes				
	Anti-HCV IgG + IgM				

Information

For deliveries abroad additional freight charges will be invoiced possibly.

HIVimm	HIV serology			
Survey	Application deadline	Sample dispatch date	survey p from	eriod to
HIVimm1/16	11.01.16	16.03.16	21.03.16	02.04.16
HIVimm2/16	27.06.16	31.08.16	05.09.16	17.09.16
€ Fee for each	survey inclusive sample		lus VAT additional set of samples	112,00 € 56,00 €
Sample mate 4 liquid samp	e rial les of defibrinated plasma	or serum		
> Analytes				

Anti-HIV 1/2 Ak / Ag(p24)

Information

For deliveries abroad additional freight charges will be invoiced possibly.

Survey	Application	Sample	survey	period
	deadline	dispatch date	from	to
HS1/16	01.02.16	17.02.16	22.02.16	05.03.16
HS2/16	25.07.16	10.08.16	15.08.16	27.08.16

	Fee for each survey inclusive sample material, net prices plus VAT	
		32,50 €
	each additional set of samples	12,00 €

Sample material

4 samples of pulverized urinary calculus components, (pure, mixed, human stones)

Information

Together with the evaluation of the survey you will get IR-spectra, which you can collect for an IR-catalog.

HTLVimm Human T-lymphotropic virus

Survey	Application deadline	Sample dispatch date	survey from	period to
HTLVimm1/16	01.02.16	17.02.16	22.02.16	05.03.16
HTLVimm2/16	25.07.16	10.08.16	15.08.16	27.08.16

Fee for each survey inclusive sample material,	net prices plus VAT	
		85,00 €
	each additional set of samples	42,00 €
Sample material		
lyophilized plasma, 4 samples		
Analytes		

Human T-lymphotropic virus

Information

For deliveries abroad additional freight charges will be invoiced possibly.

IA Immunohematology for automated systems

Survey	Application deadline	Sample dispatch date	survey from	period to
IA1/16	18.01.16	09.02.16	10.02.16	20.02.16
IA2/16	29.03.16	19.04.16	20.04.16	30.04.16
IA3/16	11.07.16	02.08.16	03.08.16	13.08.16
IA4/16	26.09.16	18.10.16	19.10.16	29.10.16

Fee for each survey inclusive sample material, net prices plus VAT

	each additional set of samples	79,50 € 42,00 €
Sample material		
whole blood, liquid	2 samples each about 3 ml	
Analytes		
AB0-system (blood groups) A-subgroups rhesus-factor (D-variants) rhesus-system (rhesus-formula)	Cw antigen Kell antigen direct Coombs' test antibody test	

IH Immunohematology Major (extended offer)

Survey	Application	Sample	survey period	
	deadline	dispatch date	from	to
IH1/16	04.01.16	26.01.16	27.01.16	06.02.16
IH2/16	21.03.16	12.04.16	13.04.16	23.04.16
IH3/16	20.06.16	12.07.16	13.07.16	23.07.16
IH4/16	19.09.16	11.10.16	12.10.16	22.10.16

Fee for each survey inclusive sam	ple material, net prices plus	s VAT	
-		additional set of samples	57,00 € 30,00 €
Sample material			
erythrocyte suspension, liquid serum, liquid	2 samples each about 2 samples each about		
Analytes			
AB0-system (blood groups) A-subgroups rhesus-factor (D-variants) rhesus-system (rhesus-formula)	Cw antigen Kell antigen direct Coombs' test antibody test	antibody differentiation (serum) antibody titer	

Information

In this survey additionally to the analytes of the basic program (Minor) antibody differentiation is included.

IM Immunohematology Minor (basic programm)

Survey	Application deadline	Sample dispatch date	survey from	period to
IM1/16	04.01.16	26.01.16	27.01.16	06.02.16
IM2/16	21.03.16	12.04.16	13.04.16	23.04.16
IM3/16	20.06.16	12.07.16	13.07.16	23.07.16
IM4/16	19.09.16	11.10.16	12.10.16	22.10.16

Fee for each survey inclusive s	ample material, net prices plus VAT		
	each additio	nal set of samples	49,00 € 24,50 €
Sample material			
erythrocyte suspension, liquid serum, liquid	2 samples about 2 ml 2 samples about 3 ml		
Analytes			
AB0-system (blood groups) A-subgroups rhesus-factor (D-variants)	rhesus-system (rhesus-formula) Cw antigen	Kell antigen direct Coombs' test antibody test	

KUST Clinical chemistry from urine, test strip and pregnancy test, qualitative

Survey	Application	Sample	survey j	period
	deadline	dispatch date	from	to
KUST1/16	04.01.16	20.01.16	25.01.16	06.02.16
KUST2/16	14.03.16	30.03.16	04.04.16	16.04.16
KUST3/16	06.06.16	22.06.16	27.06.16	09.07.16
KUST4/16	05.09.16	21.09.16	26.09.16	08.10.16

€ Fee for each survey inclusive sample material, net prices plus VAT

22,00 € 15,00 €

each additional pair of samples

Sample material

urine, lyophilized qualitative, 2 samples each 5 ml, investigation for test strips

Analytes

Test strip bilirubin ketone pH protein glucose hemoglobin leukocytes nitrite pregnancy specific gravity urobilinogen

OB Oligoclonal bands in cerebrospinal fluid (CSF)

Survey	Application	Sample	survey	period
	deadline	dispatch date	from	to
OB1/16	22.02.16	09.03.16	14.03.16	02.04.16
OB2/16	08.08.16	24.08.16	29.08.16	17.09.16

Fee for each survey inclusive sample material, net prices plus VAT a7,50 € each additional pair of samples Sample material CSE traphilized or liquid 2 complex cosh 1 ml

serum, lyophilized or liquid 2 samples each 1 ml	CSF, lyophilized or liquid	2 samples each 1 ml	
	serum, lyophilized or liquid	2 samples each 1 ml	

Analytes

oligoclonal bands in cerebrospinal fluid; diagnosis can be given.

pvB19imm Parvovirus B19 serology

Survey	Application	Sample	survey period	
	deadline	dispatch date	from	to
pvB19imm1/16	11.01.16	16.03.16	21.03.16	02.04.16
pvB19imm2/16	27.06.16	31.08.16	05.09.16	17.09.16

Fee for each survey inclusive sample material, net prices plus VAT					
	each additional set of samples	84,00 € 42,00 €			
Sample material					
4 liquid samples of defibrinated plasma or serum					
Analytes					

Anti-Parvovirus B19 IgG + total

Anti-Parvovirus B19 IgM

Information

For deliveries abroad additional freight charges will be invoiced possibly.

RoetLimm Anti-Rubella-Virus

Survey	Application	Sample	survey	period
	deadline	dispatch date	from	to
RoetLimm1/16	04.04.16	18.05.16	23.05.16	04.06.16
RoetLimm2/16	22.08.16	05.10.16	10.10.16	22.10.16

Fee for each survey inclusive sample material, net prices plus VAT						
		45,00 €				
	each additional set of samples	25,00 €				
	Sample material					
	4 liquid samples of defibrinated plasma or serum					

Analytes

IgG, IgM, total

Information

For deliveries abroad additional freight charges will be invoiced possibly.

Survey	Application	Sample	survey p	eriod
	deadline	dispatch date	from	to
SX1/16	29.02.16	20.04.16	25.04.16	14.05.16
SX2/16	27.06.16	17.08.16	22.08.16	10.09.16
Fee for each s	urvey inclusive samp	le material, net price	s plus VAT	
				84,5
		_	each additional pair of sam	oles 56,0

urine, lyophilized, 2 samples each 10 ml

Analytes

From a list of 30 substances, the proof of 6 - 8 substances with chromatographic methods is required in both samples

ToxoGimm	Anti-Toxoplasn	na-gondii		
Survey	Application deadline	Sample dispatch date	survey from	period to
ToxoGimm1/16	04.04.16	18.05.16	23.05.16	04.06.16
ToxoGimm2/16	22.08.16	05.10.16	10.10.16	22.10.16

	Fee for each survey inclusive sample material, net prices plus VAT	
		45,00 €
	each additional set of samples	25,00 €
	Sample material	

4 liquid samples of defibrinated plasma or serum

Analytes

IgG, IgM, total

Information

For deliveries abroad additional freight charges will be invoiced possibly.

TrepPimm	Anti-Treponem	a pallidum		
Survey	Application deadline	Sample dispatch date	survey peri from	od to
TrepPimm1/16	04.04.16	18.05.16	23.05.16	04.06.16
TrepPimm2/16	22.08.16	05.10.16	10.10.16	22.10.16
Sample matori	al	each a	additional set of samples	45,00 € 25,00 €
Sample materi 4 liquid sample:	al s of defibrinated plasm	a or serum		
Analytes				
IgG, IgM, total				
Information				
Information				

Survey	Application	Sample	survey	period
	deadline	dispatch date	from	to
TX1/16	01.02.16	17.02.16	22.02.16	05.03.16
TX2/16	11.07.16	27.07.16	01.08.16	13.08.16
ee for each s	urvey inclusive samp	le material, net prices p	olus VAT	

Sample material	
urine, lyophilized serum, lyophilized	1 sample 10 ml 1 sample 5 ml
Analytes	

qualitative search for foreign substances in urine/serum

Information

The samples contain one or more pharmaceutical drugs or toxic agents. Together with a patient history the substances found should be interpreted. To succeed in this survey generally the use of chromatographic methods is essentially.

US Urine sediment					
Survey	Application deadline	Dispatch date of instruction	su fror	urvey period n to	
US1/16	07.03.16	30.03.16	04.04.16	16.04.16	
US2/16	12.09.16	28.09.16	04.10.16	15.10.16	

E Fee for each survey, net prices plus VAT

22,00 €

Sample material

web-based, virtual microscopy of two urine sediments

Analytes

Qualitative and semi-quantitative determinations Morphology

Survey	Application	Sample		y period
	deadline	dispatch date	from	to
VariAimm1/16	04.04.16	18.05.16	23.05.16	04.06.16
VariAimm2/16	22.08.16	05.10.16	10.10.16	22.10.16
Fee for each sur	vey inclusive samp	le material, net prices p	us VAT	
		each a	dditional set of samp	40,00 les 25,00
Sample materia	I			
4 liquid samples	of defibrinated plasm	na or serum		
Analytes				
Set 1: Anti-Echin Set 2: Anti-Entan	noeba histolytica IgG			
Set 1: Anti-Echin Set 2: Anti-Entan Set 3: Anti-Plasn Set 4: Anti-Schis Set 5: Anti-Cand	noeba histolytica IgG nodium IgG total tosoma IgG			
Set 1: Anti-Echin Set 2: Anti-Entan Set 3: Anti-Plasm Set 4: Anti-Schis Set 5: Anti-Cand Set 6: Anti-Strep Information For deliveries a	noeba histolytica IgG nodium IgG total tosoma IgG ida albicans IgG tokokken-Desoxyribo	onuklease IgG eight charges will be inv	oiced possibly.	
Set 1: Anti-Echin Set 2: Anti-Entan Set 3: Anti-Plasm Set 4: Anti-Schis Set 5: Anti-Cand Set 6: Anti-Strep Information For deliveries a	noeba histolytica IgG nodium IgG total tosoma IgG ida albicans IgG tokokken-Desoxyribo broad additional fre spinal fluid cyto Application	nuklease IgG eight charges will be inve ology Dispatch date of	survey	y period
Set 1: Anti-Echin Set 2: Anti-Entan Set 3: Anti-Plasm Set 4: Anti-Schis Set 5: Anti-Cand Set 6: Anti-Strep Information For deliveries a ZZ Cerebros Survey	noeba histolytica IgG nodium IgG total tosoma IgG ida albicans IgG tokokken-Desoxyribo broad additional fre spinal fluid cyte Application deadline	onuklease IgG sight charges will be inve ology Dispatch date of instruction	survey from	to
Set 1: Anti-Echin Set 2: Anti-Entan Set 3: Anti-Plasm Set 4: Anti-Schis Set 5: Anti-Cand Set 6: Anti-Strep Information For deliveries a ZZ Cerebros	noeba histolytica IgG nodium IgG total tosoma IgG ida albicans IgG tokokken-Desoxyribo broad additional fre spinal fluid cyto Application	nuklease IgG eight charges will be inve ology Dispatch date of	survey	

	Sample	material
--	--------	----------

web-based assessment of cytospin preparation with clinical case history, 2 samples

Analytes

Both preparations are to be assessed for morphology and diagnosis

Direct detection of pathogens

BA Bacteriology Major

	Survey Application Sample survey period					
Survey	Application deadline	Sample dispatch date	from	to		
BA1/16	11.04.16	18.05.16	23.05.16	04.06.16		
BA2/16	05.09.16	12.10.16	17.10.16	29.10.16		

Fee for each survey inclusive sample material, net prices plus VAT

Sample material

lyophilized control samples, 5 strains (samples A to E)

Investigation target

identification and resistance testing

Information

Due to German postal regulations for infectious material these surveys can not be delivered to participants from outside Germany.

84,50 €

BakNAT1	Genome evider			
Survey	Application deadline	Sample dispatch date	survey from	period to
BakNAT1 1/16	14.03.16	27.04.16	02.05.16	14.05.16
BakNAT1 2/16	22.08.16	26.10.16	31.10.16	12.11.16

Fee for each survey inclusive sample material, net p	rices plus VAT	
	one analyte each additional analyte	150,00 € 50,00 €
Sample material		
lyophilized DNA, 4 samples		
Analytes		
Analyte 1: Bordetella pertussis Analyte 2: Chlamydia pneumoniae Analyte 3: Mycoplasma pneumoniae Analyte 4: Coxiella burnetii Analyte 5: Francisella tularensis Analyte 6: Legionella pneumophila Analyte 7: MRSA Analyte 8: Chlamydia trachomatis		

Information

For deliveries abroad additional freight charges will be invoiced possibly.

BakNAT2 Genome evidence group 2

Survey	Application	Sample	survey period		
	deadline	dispatch date	from	to	
BakNAT2 1/16	14.03.16	27.04.16	02.05.16	14.05.16	
BakNAT2 2/16	22.08.16	26.10.16	31.10.16	12.11.16	

Fee for each survey inclusive sample material, net prices plus VAT	
one analyte	150,00 €
each additional analyte	50,00 €

> Sample material

lyophilized DNA, 4 samples

Analyte 1: Salmonella enterica Analyte 2: EHEC/STEC Analyte 3: Helicobacter pylori Analyte 4: Listeria monocytogenes Analyte 5: Borrelia burgdorferi Analyte 6: Neisseria gonorrhoeae

Information

For deliveries abroad additional freight charges will be invoiced possibly.

BAK TK	Proficiency panel to detect bacteria in platelet concentrates			
Survey	Application deadline	Sample dispatch date	survey p from	beriod to
BAK TK1/16 Set 1	29.03.16	27.04.16	28.04.16	29.04.16
BAK TK1/16 Set 2 + 3	29.03.16	27.04.16	28.04.16	11.05.16
BAK TK2/16 Set 1	10.10.16	09.11.16	10.11.16	11.11.16
BAK TK2/16 Set 2 + 3	10.10.16	09.11.16	10.11.16	23.11.16

Fee for each survey inclusive sample mater	ial, net prices	plus VAT		
	set 1	180,00 €	set 1 + 3	300,00 €
	set 2	180,00 €	set 2 + 3	250,00 €
	set 3	180,00 €	set 1 + 2 + 3	350,00 €

Sample material

- Set 1: 6 samples of platelet concentrates
- Set 2 + 3: 6 samples of platelet concentrates

Investigation target

Set 1: Detection with rapid methods

- Set 2: Detection with culture methods
- Set 3: Identification of bacteria

Information

Due to German postal regulations for infectious material these surveys can not be delivered to participants from outside Germany.

BM **Bacteriology Minor**

Survey	Application	Sample	survey period		
	deadline	dispatch date	from	to	
BM1/16	11.04.16	18.05.16	23.05.16	04.06.16	
BM2/16	05.09.16	12.10.16	17.10.16	29.10.16	

Fee for each survey inclusive sample material, net prices plus VAT

Sample material

lyophilized control samples, 3 strains (samples A to C)

Investigation target

identification and resistance testing

Information

Due to German postal regulations for infectious material these surveys can not be delivered to participants from outside Germany.

61,00 €

ChlamTra	Chlamydia trac	homatis AG		
Survey	Application deadline	Sample dispatch date	survey from	period to
ChlamTra1/16	14.03.16	27.04.16	02.05.16	14.05.16
ChlamTra2/16	22.08.16	26.10.16	31.10.16	12.11.16

eac	additional set of samples	50,00 € 28,00 €
> Sample material		
urine, 4 samples 0,5 ml		
> Analytes		
Chlamydia trachomatis antigen		

Information

Due to German postal regulations for infectious material these surveys can not be delivered to participants from outside Germany.

CrypCand Cryptococcus neoformans and candida albicans antigen

Survey	Application	Sample	survey period		
	deadline	dispatch date	from	to	
CrypCand1/16	14.03.16	27.04.16	02.05.16	14.05.16	
CrypCand2/16	22.08.16	26.10.16	31.10.16	12.11.16	

Fee for each survey inclusive sample material, net prices plus VAT

each additional set	60,00 € of samples 28,00 €
> Sample material	
serum, 4 samples 0,5 ml	
> Analytes	

Cryptococcus neoformans and candida albicans antigen

Information

Due to German postal regulations for infectious material these surveys can not be delivered to participants from outside Germany.

GP Gram-staining

Survey Application Sample survey period					
	deadline	dispatch date	from	to	
GP1/16	18.01.16	02.03.16	07.03.16	19.03.16	
GP2/16	11.07.16	24.08.16	29.08.16	10.09.16	

€ Fee for each survey inclusive sample material, net prices plus VAT					
	34,00 €				
each additional pair of samples	13,00 €				
Sample material					
2 fixed unstained smears					

Examination

Judgement of staining and morphology

Information

Due to German postal regulations for infectious material these surveys can not be delivered to participants from outside Germany.

HEV PCR Hepatitis E virus Survey Application Sample survey period deadline dispatch date from to HEVpcr1/16 17.02.16 01.02.16 22.02.16 05.03.16 HEVpcr2/16 25.07.16 10.08.16 15.08.16 27.08.16

Fee for each survey inclusive sample material, net prices plus VAT						
	each additional set of samples	140,00 € 56.00 €				
	each additional set of samples	50,00 E				
Sample material						

lyophilized EDTA-plasma, 4 samples

Analytes

Hepatitis E virus

Information

For deliveries abroad additional freight charges will be invoiced possibly.

Infl-RSV Influenca and RSV antigen evidence

Survey	Application	Sample	survey period	
	deadline	dispatch date	from	to
Infl-RSV1/16	21.03.16	03.05.16	09.05.16	21.05.16
Infl-RSV2/16	22.08.16	26.10.16	31.10.16	12.11.16

Fee for each survey inclusive sample material, net prices plus VAT		
	one analyte both analytes	80,00 € 130,00 €
Sample material		
NaCl-matrix, 4 samples 1 ml		
Analytes		
Analyte 1: Influenza AG Analyte 2: RSV AG		

Information

Due to German postal regulations for infectious material these surveys can not be delivered to participants from outside Germany.

MRSA Screening

Survey Application Sample survey period						
	deadline	dispatch date	from	to		
MRSAscre1/16	14.03.16	27.04.16	02.05.16	14.05.16		
MRSAscre2/16	22.08.16	26.10.16	31.10.16	12.11.16		

Fee for each survey inclusive sample material, net prices plus VAT 80,00 €

Sample material

4 samples, smear tubes

Analytes

MRSA Screening for cultural evidence and NAT-methods

Information

Due to German postal regulations for infectious material these surveys can not be delivered to participants from outside Germany.

MykbCult Cultivation and identification of mycobacteria

Survey	Application	Sample	survey period	
	deadline	dispatch date	from	to
MykbCult1/16	15.02.16	30.03.16	04.04.16	28.05.16
MykbCult2/16	22.08.16	21.09.16	26.09.16	19.11.16

Fee for each survey inclusive sample material, net prices plus VAT

48,00€

Sample material

5 sputum, each 1 ml

Analytes

Cultivation and identification of mycobacteria

Information

Due to German postal regulations for infectious material these surveys can not be delivered to participants from outside Germany.

Mykokes Sensitivity testing of mycobacterium tuberculosis						
Survey	Application	Sample	survey	period		
	deadline	dispatch date	from	to		
MykbRes1/16	15.02.16	30.03.16	04.04.16	07.05.16		
MykbRes2/16	22.08.16	21.09.16	26.09.16	29.10.16		

Fee for each survey inclusive sample material, net prices plus VAT		
	38,00 €	
Sample material		
5 Bacterial suspensions, each 1 ml		
Analytes		

Restistance testing of mycobacterium tuberculosis

Information

Due to German postal regulations for infectious material these surveys can not be delivered to participants from outside Germany.

MykCult Cultivation and identification of fungi

Survey	Application	Sample	survey period	
	deadline	dispatch date	from	to
MykCult1/16	14.03.16	27.04.16	02.05.16	21.05.16
MykCult2/16	22.08.16	26.10.16	31.10.16	19.11.16

Fee for each survey inclusive sample material, net prices plus VAT

 45,00 € each additional set of samples
 28,00 €

 Sample material

 lyophilyzed material, 4 samples

 Analytes

 Cultivation and identification of fungi

Information

Due to German postal regulations for infectious material these surveys can not be delivered to participants from outside Germany.

Mykldent Identification of fungi						
Survey	Application deadline	Dispatch date of instruction	survey period from to			
Mykldent1/16	14.03.16	27.04.16	02.05.16	14.05.16		
MykIdent2/16	22.08.16	26.10.16	31.10.16	12.11.16		

Fee for each survey inclusive sample material, net prices plus VAT

60,00 €

Sample material

virtual microscopy of 4 preparations

Analytes

Identification of fungi

MykobNAT Tubercle bacilli genome evidence

Survey	Application	Sample	survey period	
	deadline	dispatch date	from	to
MykobNAT1/16	14.03.16	27.04.16	02.05.16	14.05.16
MykobNAT2/16	22.08.16	26.10.16	31.10.16	12.11.16

Fee for each survey inclusive sample material, net prices plus VAT				
		each additional set of samples	50,00 € 28,00 €	
	Sample material			
	lyophilyzed DNA, 4 samples			
	Analytes			

Tubercle bacilli genome evidence

Information

For deliveries abroad additional freight charges will be invoiced possibly.

NoroPCR Norovirus PCR Survey Application Sample survey period deadline dispatch date from to NOROpcr1/16 21.03.16 06.04.16 11.04.16 23.04.16 NOROpcr2/16 26.09.16 12.10.16 17.10.16 29.10.16

Information

For deliveries abroad additional freight charges will be invoiced possibly.

ParasitB Parasites in blood				
Survey	Application	Dispatch date of	survey	period
	deadline	instruction	from	to
ParasitB1/16	21.03.16	03.05.16	09.05.16	21.05.16
ParasitB2/16	22.08.16	26.10.16	31.10.16	12.11.16

Fee for each survey inclusive sample material, net prices plus VAT

60,00€

60,00 €

Sample material

virtual microscopy, one or more visual fields of 2 preparations

Analytes

Parasites in blood

ParasitS Parasites in stool

Survey	Application	Dispatch date of	survey period	
	deadline	instruction	from	to
ParasitS1/16	21.03.16	03.05.16	09.05.16	21.05.16
ParasitS2/16	22.08.16	26.10.16	31.10.16	12.11.16

Fee for each survey inclusive sample material, net prices plus VAT

Sample material

virtual microscopy, one or more visual fields of 2 preparations

Analytes

Parasites in stool

PolyVir1 Genome evidence group 1

Survey	Application	Sample	survey period	
	deadline	dispatch date	from	to
PolyVir11/16	15.02.16	17.05.16	23.05.16	04.06.16
PolyVir12/16	11.07.16	11.10.16	17.10.16	29.10.16

Fee for each survey inclusive sample material, net prices plus VAT

		each a	additional set of samples	150,00 € 75,00 €
Sample	e material			
4 samp	les of liquid EDTA plasma, 4 ml			
Analyte	9S			
set 1: set 2: set 3: set 4:	HAV-RNA qualitative HBV-DNA qualitative and quantitative HCV-RNA qualitative and quantitative HIV1-RNA qualitative and quantitative	set 5: set 6: set 7: set 8:	HIV2-RNA qualitative WNV-RNA qualitative CMV-DNA qualitative and quantitative pvB19-DNA qualitative	
Informa	ation			

For deliveries abroad additional freight charges will be invoiced possibly.

olyVir2	Genome evid	dence group 2		
Survey	Application deadline	Sample dispatch date	survey perio from	d to
PolyVir21/16	21.03.16	03.05.16	09.05.16	21.05.16
PolyVir22/16	22.08.16	26.10.16	31.10.16	12.11.16
Fee for each sur	rvey inclusive sampl	e material, net prices p	one analyte	150,0
Sample materia	l.		each additional analyte	50,0
serum/plasma, 4				
Analytes	p ,			
Analyte 1: Adeno Analyte 2: Entero Analyte 3: EBV Analyte 4: HSV1 Analyte 5: HPV Analyte 6: Influe Analyte 7: RSV Analyte 8: VZV	oviren I/2			
Information				
For deliveries a	broad additional fre	ight charges will be inv	voiced possibly.	
oxoGen	Toxoplasma Go	ondii Genom		
Survey	Application	Sample	survey perio	
-	deadline	dispatch date	from	to
ToxoGen1/16	deadline 14.03.16	27.04.16	02.05.16	to 14.05.16
		•	-	
ToxoGen1/16 ToxoGen2/16	14.03.16 22.08.16	27.04.16 26.10.16	02.05.16 31.10.16	14.05.16
ToxoGen1/16 ToxoGen2/16	14.03.16 22.08.16	27.04.16 26.10.16 e material, net prices p	02.05.16 31.10.16	14.05.16 12.11.16 120,0
ToxoGen1/16 ToxoGen2/16 Fee for each sur	14.03.16 22.08.16 rvey inclusive sampl	27.04.16 26.10.16 e material, net prices p	02.05.16 31.10.16	14.05.16 12.11.16 120, 0
ToxoGen1/16 ToxoGen2/16 Fee for each sur Sample materia	14.03.16 22.08.16 rvey inclusive sampl	27.04.16 26.10.16 e material, net prices p	02.05.16 31.10.16	14.05.16 12.11.16 120, 0
ToxoGen1/16 ToxoGen2/16 Fee for each sur Sample materia Iyophilyzed DNA	14.03.16 22.08.16 rvey inclusive sampl	27.04.16 26.10.16 e material, net prices p	02.05.16 31.10.16	14.05.16 12.11.16 120, 0
ToxoGen1/16 ToxoGen2/16 Fee for each sur Sample materia lyophilyzed DNA Analytes	14.03.16 22.08.16 rvey inclusive sampl	27.04.16 26.10.16 e material, net prices p	02.05.16 31.10.16	14.05.16 12.11.16 120, 0
ToxoGen1/16 ToxoGen2/16 Fee for each sur Sample materia lyophilyzed DNA Analytes Toxoplasma Gor	14.03.16 22.08.16 rvey inclusive sampl	27.04.16 26.10.16 e material, net prices p	02.05.16 31.10.16	14.05.16 12.11.16 120, 0
ToxoGen1/16 ToxoGen2/16 Fee for each sur Sample materia lyophilyzed DNA Analytes Toxoplasma Gor Information	14.03.16 22.08.16 rvey inclusive sampl II A, 4 samples ndii Genom	27.04.16 26.10.16 e material, net prices p each	02.05.16 31.10.16 Dlus VAT additional set of samples	14.05.16 12.11.16 120, 0
ToxoGen1/16 ToxoGen2/16 Fee for each sur Sample materia lyophilyzed DNA Analytes Toxoplasma Gor Information	14.03.16 22.08.16 rvey inclusive sampl II A, 4 samples ndii Genom	27.04.16 26.10.16 e material, net prices p	02.05.16 31.10.16 Dlus VAT additional set of samples	14.05.16 12.11.16 120, 0
ToxoGen1/16 ToxoGen2/16 Fee for each sur Sample materia lyophilyzed DNA Analytes Toxoplasma Gor Information For deliveries a	14.03.16 22.08.16 rvey inclusive sampl II A, 4 samples Indii Genom	27.04.16 26.10.16 e material, net prices p each	02.05.16 31.10.16 blus VAT a additional set of samples	14.05.16 12.11.16 120, 0
ToxoGen1/16 ToxoGen2/16 Fee for each sur Sample materia lyophilyzed DNA Analytes Toxoplasma Gor Information For deliveries a ubldent	14.03.16 22.08.16 rvey inclusive sampl I A, 4 samples Indii Genom Inbroad additional frei Identification o	27.04.16 26.10.16 e material, net prices p each ight charges will be inv f tubercle bacilli	02.05.16 31.10.16 Dlus VAT a additional set of samples	14.05.16 12.11.16 120,0 40,0
ToxoGen1/16 ToxoGen2/16 Fee for each sur Sample materia lyophilyzed DNA Analytes Toxoplasma Gor Information For deliveries a	14.03.16 22.08.16 rvey inclusive sampl II A, 4 samples Indii Genom	27.04.16 26.10.16 e material, net prices p each	02.05.16 31.10.16 blus VAT a additional set of samples	14.05.16 12.11.16 120,0 40,0
ToxoGen1/16 ToxoGen2/16 Fee for each sur Sample materia lyophilyzed DNA Analytes Toxoplasma Gor Information For deliveries a ubldent	14.03.16 22.08.16 rvey inclusive sampl I A, 4 samples Identification o Application	27.04.16 26.10.16 e material, net prices p each ight charges will be inv f tubercle bacilli Dispatch date of	02.05.16 31.10.16 blus VAT a additional set of samples voiced possibly.	14.05.16 12.11.16 120,0 40,0
ToxoGen1/16 ToxoGen2/16 Fee for each sur Sample materia lyophilyzed DNA Analytes Toxoplasma Gor Information For deliveries a ubldent Survey	14.03.16 22.08.16 rvey inclusive sampl I A, 4 samples Indii Genom Ibroad additional free Identification o Application deadline	27.04.16 26.10.16 e material, net prices p each ight charges will be inv f tubercle bacilli Dispatch date of instruction	02.05.16 31.10.16 Dlus VAT a additional set of samples voiced possibly.	14.05.16 12.11.16 120, 40, 40,
ToxoGen1/16 ToxoGen2/16 Fee for each sur Sample materia lyophilyzed DNA Analytes Toxoplasma Gor Information For deliveries a ubldent Survey Tubldent1/16 Tubldent2/16	14.03.16 22.08.16 rvey inclusive samples ndii Genom abroad additional frei Identification o Application deadline 21.03.16 22.08.16	27.04.16 26.10.16 e material, net prices p each ight charges will be inv f tubercle bacilli Dispatch date of instruction 03.05.16	02.05.16 31.10.16 olus VAT a additional set of samples voiced possibly. survey perio from 09.05.16 31.10.16	14.05.16 12.11.16 120,(40,(40,(21.05.16 12.11.16
ToxoGen1/16 ToxoGen2/16 Fee for each sur Sample materia lyophilyzed DNA Analytes Toxoplasma Gor Information For deliveries a ubldent Survey Tubldent1/16 Tubldent2/16 Fee for each sur	14.03.16 22.08.16 rvey inclusive samples nl A, 4 samples ndii Genom abroad additional free Identification o Application deadline 21.03.16 22.08.16	27.04.16 26.10.16 e material, net prices p each ight charges will be inv f tubercle bacilli Dispatch date of instruction 03.05.16 26.10.16	02.05.16 31.10.16 olus VAT a additional set of samples voiced possibly. survey perio from 09.05.16 31.10.16	14.05.16 12.11.16 120,(40,(40,(21.05.16 12.11.16
ToxoGen1/16 ToxoGen2/16 Fee for each sur Sample materia lyophilyzed DNA Analytes Toxoplasma Gor Information For deliveries a ubldent Survey Tubldent1/16 Tubldent2/16 Fee for each sur Sample materia	14.03.16 22.08.16 rvey inclusive samples nl A, 4 samples ndii Genom abroad additional free Identification o Application deadline 21.03.16 22.08.16	27.04.16 26.10.16 e material, net prices p each ight charges will be inv f tubercle bacilli Dispatch date of instruction 03.05.16 26.10.16	02.05.16 31.10.16 olus VAT a additional set of samples voiced possibly. survey perio from 09.05.16 31.10.16	14.05.16 12.11.16 120,0 40,0 40,0 d to 21.05.16

Ejaculate investigation

EJ Semen analysis

Survey	Application deadline	Sample dispatch date	survey p from	beriod to
EJ1/15	07.03.16	11.04.16	12.04.16	11.05.16
EJ2/15	08.08.16	12.09.16	13.09.16	12.10.16

Fee for each survey inclusive sample material, net prices plus VAT

150,00 €

Sample material

Washed and fixed sperm preparation and CD-ROM

Analyte

Estimation of sperm concentration and the assessment of morphgologically normal forms. Additionally the analysis of sperm motility is possible.

Information

The surveys are performed in a cooperation with the German society of andrology and their quality control organization QuaDeGa. This dispatch of the samples and the evaluation is done by QuaDeGa.

Molecular- and cytogenetic investigations

DI DNA	A isolation			
Survey	Application deadline	Sample dispatch date	survey per from	riod to
DI1/16	01.02.16	09.03.16	14.03.16	02.04.16
DI2/16	25.07.16	31.08.16	05.09.16	24.09.16
€ Fee for e	ach survey inclusive sa	mple material, net prices	plus VAT	
		each ac	lditional pair of samples	55,00 € 30,00 €
Sample n	naterial			
full blood,	K-EDTA, 2 samples each	n 500 µl		
Analyte				
DNA isola	ation and FV genotyping	FV-Cambridge (ARG306	n (ARG506GLN), FV-H1299 THR), FV-Hong-Kong (ARG ⁻ , HFE (H63D, C282Y, S65C	306GLY), FII
Informati	on			
determina ratio 260/	fidentification	NA		
MG1 M Survey	Olecular genetics Application deadline	group 1 Sample dispatch date	survey per from	riod to
		•		

Survey	Application	Sample	survey	period
	deadline	dispatch date	from	to
MG11/16	01.02.16	16.03.16	21.03.16	09.04.16
MG12/16	08.08.16	21.09.16	26.09.16	15.10.16

Fee for e	each survey inclusive sample material, net prices plus VAT		
	material	fee	additional set
For mu	one set Itiple orders of your chosen set collection you can also use the application form 6.	50,00 €	28,00€
Sample	material		
DNA pre	eparation, lyophilized		
Analyte	S		
Set A:	FV-Leiden, Prothrombin, MTHFR (C677T, A1298C), PAI-I 4G5G		
Set B:	FXIII V34L, GPIIIa, β Fib (g455a), VKORC1 (G-1639A/C1173T), FX	II c46t, FV-H1299R	ł

- Set C: a1 PI, Apo E, ApoB100, ACE, CETP
- Set D: AldoB (149,174,334), HFE (H63D, C282Y, S65C), LCT c-13910t, NOD2 (R702W, G908R, L1007fins C)
- Set E: M. Wilson (ATP7B-C3207A), FSAP (Marburg-I), ITGA2 Gplalla C807T, Col1A1 SP1, VDR (Bsml/Apal,TaqI)
- Set F: Faktor VII (R353Q), AT3 Cambridge Typ I/II, CYP3A5*3

MG2 Molecular genetics group 2

Survey	Application deadline	Sample dispatch date	survey from	period to
MG21/16	01.02.16	16.03.16	21.03.16	09.04.16
MG22/16	08.08.16	21.09.16	26.09.16	15.10.16

Fee for each survey inclusive sample material, net prices plus VAT				
material	fee	additional set		
	50,00 €	28,00 €		
For multiple orders of your chosen set collection you can also use the application form 6.				
Sample material				

DNA preparation, lyophilized

Analytes

Set A: TPMT, CYP2C8 (K399R), CYP2C9*2/*3, UGT1A1 (*28), DPD Ex 14 skipping, BCHE A/K, [DPD*13], [DPD D949V (rs67376798)]

- Set B: K-Ras: Codon 12/13/61, BRAF V600E, [BRAF V600K], [cKit D816V]
- Set C: HLA-B27, TNF alpha (238, 308)
- Set D: CYP2D6, CYP2C19 (*2/*17), [CYP2C19*3]
- Set E: HLA B*5701, CYP2B6*6, [ABCB1 (MDR1) c.3435C>T], [CCR-del-32bp]
- Set F: IL28B (C/T Polymorphismus), IL6 (G174C), CYP3A4*22

Information

Please take into account the division into sets A, B, C, D, E, F when you order this survey (see application form). Please mark the sets needed on that form.

[] This analytes we will offer from MG2 2/16 on.

Information

The following analytes are offered by our cooperation-partner European Molecular Genetics Quality Network (EMQN): (see attached flyer)

8 Hereditary hemochromatosis (genotyping and interpretation)

- 16 Cystic fibrosis, mucoviscidosis
- 17 Familial breast-/ovarial- cancer (BRCA)
- 18 21-hydroxylase deficiency (Congenital adrenal hyperplasia)
- 19 Duchenne and Becker muscular dystrophy
- 20 Fragile X Syndrome
- 21 Hereditary auditory disorder
- 22 Hereditary nonpolyposis colon cancer
- 23 Huntington s disease
- 24 Prader-Willi and Angelman syndromes
- 25 Spinal Muscular Atrophy
- 26 Wilson s disease
- 27 Y chromosome microdeletions
- 28 array analysis

S	Q DNA Sec	quencing					
	Survey	Application deadline	Sample dispatch date	survey perio from	od to		
	SQ1/16	07.12.15	10.02.16	15.02.16	05.03.16		
	SQ2/16	27.06.16	31.08.16	05.09.16	24.09.16		
	Sample materia		e material, net prices eac	ch additional pair of sample	116,00 € s 42,00 €		
	DNA-preparatio						
	Analytes	, , , , , , , , , , , , , , , , , , ,					
	DNA sequencing and corresponding diagnostic interpretation						
	Information						
	Results are to be transmitted exclusively by internet www.rfb.bio Make sure that you have an online account!						

RfB office / survey directors / reference laboratories

Responsible body of the Reference Institute for Bioanalytics is the

Foundation for Pathobiochemistry and Molecular Diagnostics of the DGKL Reference Institute for Bioanalytics, Bonn, Office Kruse, Dr. R., Geilenkeuser, Dr. W.-J., Kes

e Institute for Bioanalytics, Bonn, Office	Kruse, Dr. R., Geilenkeuser, Dr. WJ., Kessler, Ms. Dr. A.
Survey directors	Knabbe, Prof. Dr. med. C.
	Kohse, Prof. Dr. Dr. K. P.
	Neumaier, Prof. Dr. M.
Reference laboratories	Grote-Koska, Dr. D., Medizinische Hochschule Hannover
	Ritter-Sket, Ms. Dr. C., Universitätsklinikum Bonn
Scientific advisory board, chairman	Knabbe, Prof. Dr. med. C., Herz- und Diabeteszentrum Bad Oeynhausen

Scientific advisors

Adam, Ms. Dr. M.	MVZ Labor Limbach München GmbH, München
Ahmad-Nejad, Prof. Dr. P.	HELIOS Klinikum Wuppertal,
· · · · · · · · · · · · · · · · · · ·	Universität Witten/Herdecke
Aufenanger, Prof. Dr. J.	Institut für Labormedizin, Klinikum Ingolstadt
Baum, Prof. Dr. H.	Institut für Laboratoriumsmedizin,
	Regionale Kliniken Holding Neckar - Schwarzwald, Ludwigsburg
Bidlingmaier, Dr. M.	Medizinische Klinik, Klinikum der Universität München
Binder, Dr. T.	Labor für hämatologische Mikrofotografie, Ulm
Degel, Dr. F.	Klinikum Nürnberg Nord
Grote-Koska, Dr. D.	Medizinische Hochschule Hannover
Hallbach, Dr. J.	Institut für Klinische Chemie,
	Städtisches Klinikum München, Schwabing
Haselmann, Ms. Dr. V.	Institut für Klinische Chemie,
	Klinikum Mannheim der Universität Heidelberg, Mannheim
Hofmann, Prof. Dr. W.	Institut für Klinische Chemie,
	Städtisches Klinikum München, Schwabing
Kessler, Ms. Dr. A.	,
Knabbe, Prof. Dr. C.	Institut für Laboratoriums- und Transfusionsmedizin,
	Universitätsklinik der Ruhr-Universität Bochum,
	Herz- und Diabeteszentrum Nordrhein Westfalen, Bad Oeynhausen
Lackner, Prof. Dr. K. J.	Institut für Klinische Chemie und Laboratoriumsmedizin,
	Johannes Gutenberg-Universität, Mainz
Landenberg von, Prof. Dr. Ph.	Institut für Klinische Chemie und Laboratoriumsmedizin,
Lightinghagon Drof Dr. D	Johannes Gutenberg-Universität, Mainz Institut für Klinische Chemie.
Lichtinghagen, Prof. Dr. R.	Medizinische Hochschule Hannover
Neumaier, Prof. Dr. M.	Institut für Klinische Chemie.
Neumaier, 1101. Dr. M.	Klinikum Mannheim der Universität Heidelberg, Mannheim
Oellerich, Prof. Dr. M.	Zentrum Innere Medizin, Abteilung Klinische Chemie,
, -	Georg-August-Universität, Göttingen
Renz, Prof. Dr. H.	Abteilung Klinische Chemie und Molekulare Diagnostik,
	Universitätsklinikum Gießen und Marburg, Marburg
Ritter-Sket, Ms. Dr. C.	Universitätsklinikum, Bonn
Rossmann, Ms. Dr. H.	Institut für Klinische Chemie und Laboratoriumsmedizin,
	Johannes Gutenberg-Universität, Mainz
Ruf, PD Dr. A.	o
	Klinikum Karlsruhe
Schmidt, Prof. Dr. M.	
Schmidt, Dr. M.	Institut für Laboratoriums- und Transfusionsmedizin,
	Universitätsklinik der Ruhr-Universität Bochum,
Coheritte DD Dr. V. M	Herz- und Diabeteszentrum Nordrhein-Westfalen, Bad Oeynhausen
Schmitt, PD Dr. YM. Schubert, Dr. G.	Praxis für Labormedizin am Marienhospital, Darmstadt Labor Berlin, Charité Vivantes GmbH
Schubert, DI. G.	Standort Klinikum im Friedrichshain, Harnsteinlabor, Berlin
Schumann, Prof. Dr. G.	Institut für Klinische Chemie I, Medizinische Hochschule Hannover
Siggelkow, Ms. Prof. Dr. H.	Universitätsmedizin Göttingen
Stopsack, Ms. Dr. M.	Universitätsklinikum Carl Gustav Carus, Dresden
Volk. Prof. Dr. HD.	Institut für Medizinische Immunologie, Charité Campus Mitte, Berlin
Weile, Dr. J.	Institut für Laboratoriums- und Transfusionsmedizin
	Universitätsklinik der Ruhr-Universität Bochum,
	Herz- und Diabeteszentrum Nordrhein-Westfalen, Bad Oeynhausen
Zbinden, Prof. Dr. R.	Institut für Medizinische Mikrobiologie, Zürich, Schweiz

Conditions of participation

(as of January 1. 2016)

1. Participation:

Everyone who carries out laboratory tests can participate in surveys for the Reference Institute of Bioanalytics (subsequently referred to as: RfB). The following conditions for participation therefore apply. (For consumers individual stipulations and legal provisions apply).

2. Conclusion of the contractual relationship:

The contractual relationship between the participant and the RfB is concluded by application and only under these participation conditions.

3. Application

Application must be made in writing or online (for registered users) and must be received in good time before the start of the survey. Confirmations of application will only be issued upon request.

4. Content of the contractual relationship (yearly order, subscription):

The participant may choose to apply for participation in individual surveys in one calendar year (Contract Type B), or in one or more surveys to be repeated each calendar year over an unspecified period (Contract Type A, subscription).

When application is for participation in surveys to be repeated each calendar year (Contract Type A), a contract for an unspecified period will be concluded by the application. Termination of this contract requires written notice.

5. Timetable:

The participant will receive a timetable before the start of each calendar year from the RfB. This timetable contains periods and dates which are binding for the participant in relation to the surveys.

6. Withdrawal and cancellation

The participant is free to withdraw from his/her participation in a survey until the respective application deadline given in the timetable. If the participant has applied to participate in several surveys, s/he may only withdraw from his/her participation in individual surveys. If there is a subscription to surveys (Contract Type A), the participant may cancel this completely or for individual surveys.

7. Non-performance of announced surveys:

The RfB retains the right not to carry out announced surveys, or to postpone them until a later date. The participants concerned will be informed of this with an appropriate period of notice. The RfB will only refrain from the announced performance for practical reasons, in particular, in the instance of new surveys when the number of registered participants is too low.

8. Evaluation:

The RfB evaluates the study results obtained by the participant in the context of a survey, provided that these are transmitted to the RfB within the period specified in the timetable. The participant bears the risk of loss or delay for the dispatch of the data. The participant has no entitlement to the evaluation of measurement values received late by the RfB.

Certificates will be issued for measurements assessed by us. The period of validity of the certificates is regulated by the guidelines of the German Medical Board, respectively corresponds to these guidelines and is valid from the date of issue.

- 9. Guarantee
- 9.1 The participant undertakes to test the samples after receiving them for any obvious defects, and to inform the RfB immediately if any defects are determined.

The RfB is entitled to elect its own supplementary performance, which may be by repair or by subsequent delivery.

These conditions apply both to the dispatch of samples and to the evaluation of the study results.

9.2 The RfB assumes no responsibility for injuries of any kind – in the existence of other conditions of entitlement – except in the event of intended and/or gross negligence. Furthermore, liability for compensation is excluded for injuries of any kind, no matter upon what basis a claim may be made, including liability for default on conclusion of the contract.

Impairments, which in individual cases result from postal dispatch, in particular the loss of sample shipments, will be remedied by the RfB to the best of its abilities, without the acknowledgement of any claims, by the dispatch of replacement samples. However, the contract is considered fulfilled with the initial dispatch mailing date.

10. Fees:

By concluding the contractual relationship with the RfB, the participant undertakes to pay the participation fees listed respectively by the RfB in the publication of its annual timetable.

- Confidentiality: Individual survey data will be handled confidentially. The provisions for data protection will be observed.
- 12. Place of performance and court of jurisdiction: Place of performance and court of jurisdiction is Bonn.

Index

Symbole

17-OH-progesterone 19, 22 25-OH-cholecalciferol 23 260 nm 17 280 nm 17 334 nm 17 340 nm 17 365 / 366 nm 17 405 nm 17 546 nm 17 560 nm 17 α1-antitrypsin 13 a1-glycoprotein 13 a1-microglobulin 15 α2-macroglobulin 15 α-amylase 15, 22 α-HBDH 15 β-2-microglobulin 21 βFib (g455a) 43 βFib g-455a 43 γ-globulin 15 γ-GT 15, 22

Α

a1 PI 43 AB0-system 28, 29 ABCB1 (MDR1) c.3435C>T 44 Accucheck 11 Accutrend 11 ACE 43 acetaminophen 23 acid phosphatase, prostate 15 acid phosphatase, total 15 activated partial thromboplastin time 12 AD 7 ADAMTS-13 (inhibitor) 20, 56 Adenoviren 41 AFP 19, 21 AK 7 albumin 13, 14, 15, 22 albumin (chem.) 15 albumin (elektrophoresis) 15 alcohol abuse 10 alcoholic markers 10 AldoB (149,174,334) 43 aldosterone 12 alkaline phosphatase 15, 22 Allergology 62 ALT 15, 22 alteration of contact information 53 aluminium 19 AM 8 amikacin 7 Ammonia 8, 58 amphetamine 26 analgesics 23 antibodies 18 antibody differentiation 29 antibody test 28, 29 antibody titer 29 Anti-Borrelia burgdorferi 25, 62 Anti-Candida albicans IgG 33 anti-CCP-Ab 18, 19 Anti-CMV IgG + total 25 Anti-CMV IgM 25 antidepressives 26 Anti-Echinococcus IgG 33 Anti-Entamoeba histolytica IgG 33 Anti-HAV IgG 26 Anti-HAV IgM 26

Anti-HAV total 26 Anti-HBc 27 Anti-HBc-IgM 27 Anti-HBe 27 Anti-HBs 27 Anti-HCV IgG 27 Anti-HCV IgG + IgM 27 Anti-HIV 1/2 Ak / Ag(p24) 27 Antinuclear antibodies 62 Anti-Parvovirus B19 IgG + total 30 Anti-Parvovirus B19 IgM 30 Antiphospholipid Antibodies 20 Antiplasmin 20, 56 Anti-Plasmodium IgG total 33 Anti-Rubella-Virus 30, 64 Anti-Schistosoma IgG 33 Anti-Streptokokken -Desoxyribonuklease IgG 33 anti-streptolysin O 18 Antithrombin 20, 56 antithrombin III 12 Anti-Toxoplasma-gondii 31, 64 Anti-Treponema pallidum 31, 64 anti-Xa 20, 56 APC-Resistance 20 Apo B100 43 Apo E 43 apolipoproteins 16 Application 47, 56, 61 application surveys 58, 60, 62, 64, 66, 68 arsenic 19 Ascentia Elite 11 AST 15, 22 A-subgroups 28, 29 AI 24 AL allergology 24 AMA 24 ANA 24 ANCA 24 annual report 56 antibodies 25, 56 antinuclear antibodies 24 antiphospholipide ab 24, 56 APC resistance 56 application Thrombophilia screening 55 AT3 Cambridge Typ I/II 43 Automatic differential count 7, 58

В

BakNAT1 - Genome evidence 34, 66 BakNAT2 - Genome evidence 34, 66 Bakteriology Minor 35, 66 BAK TK 35, 66 barbiturate 26 B-cells 14 BA 34 Bakteriology Major 34, 66 BCHE A/K 44 benzodiazepine 26 BG 8 BI 8 bilirubin 15, 30 bilirubin, conjugated 8 bilirubin, direct 8, 15 bilirubin, indirect 8 bilirubin, total 8, 15, 22 bilirubin, unconjugated 8 Blood gas 8, 58 blood groups 28, 29 blood preparation 17

blood slides 25 BM 35 BNP 9 Bone metabolism 16, 60 bone specific alkaline phosphatase (BAP) 16 Bordetella pertussis 34 BorrBimm 25 Borrelia burgdorferi 35 BRAF V600E 44 BRAF V600K 44 Bsml/Apal/Taql 43 С C3 complement 13 C4 complement 13 CA 15-3 21 CA 19-9 21 CA 72-4 21 CA 125 21 cadmium 19 caffein 7 calcitonin 21 calcium 15, 22 calcium, ionized 8, 15 calcium, total 15 cancellation 47 cannabinoide 26 carbamazepine 7 carboxyhemoglobin (COHb) 16 Cardiac markers 9, 58 cardiac troponin I 9 cardiac troponin T 9 CCR-del-32bp 44 **CDT 10** CD transferrin 10, 42, 58 **CEA 21** celiak disease ab 24 Cell count in cerebrospinal fluid 23 Cell count in CSF 62 cerebrospinal fluid 14, 23, 33 Cerebrospinal fluid cytology 33, 64 Certificates 5, 47 CETP 43 changes of orders 52 ChlamTra 36, 66 Chlamydia trachomatis antigen 36, 66 chloride 8, 15, 22 cholesterol 15, 16, 22 cholinesterase 15, 22 chromatographic methods 32 chromium 19 citrate 15 citrullinated peptide antibodies 18 CK 22 CK, creatine kinase 15 cKit D816V 44 CK-MB 9 Clin. chem. analytes in urine, qualitative 64 clinical chemical analytes 14, 15, 21, 29 Clinical chemical analytes in CSF 60 Clinical chemical analytes in serum 60.62 Clinical chemical analytes in urine 60 CM 9 CMV-DNA 40 CMVimm CMV Serology 25, 62 CMV serology 25

blood samples 14

Index

Coagulation 11, 58 cobalt 19 cocain/metab. 26 coeruloplasmin 13 COHb 16 Col1A1 SP1 43 collagen binding 20, 56 coloured solutions 17 Conditions of participation 47 contact 2 Contract type 52 contract type A 52 contract type B 52 contractual relationship 47 copper 15, 19 cortisol 12, 19 court of jurisdiction 47 Coxiella burnetii 34 cPSA 21 creatinine 15, 22 **CRP** 13 CRP qualitative 13 CrypCand 36, 66 Cryptococcus neoformans and candida albicans antigen 36, 66 CS 9 CSF 14, 23, 30 CSF, lyophilized 14, 30 CTx (CrossLaps) and P1NP 16 Cultivation and identification of fungi 38, 66 Cultivation and identification of mycobacteria 38, 66 Cw antigen 28, 29 cyanocobalamin 23 cyclosporine 9 CYFRA 21 CYP2B6*6 44 CYP2C8 (K399R) 44 Cyp2C9 *2/*3 43 CYP2C9*2/*3 44 CYP2C19 (*2/*17) 44 CYP2C19*3 44 CYP2D6 44 CYP3A4*22 44 CYP3A5*3 43 cystatin C 13 Cytokines 23, 62

D

DD 9 D-dimer 9, 10, 58 D-Dimer (FEU) 10 D-Dimer, quantiativ 10 defibrinated plasma 26 defined genotypes 43 dehydrogenase 15 Detection with culture methods 35 Detection with rapid methods 35 DF 25 DHEA-S 12 DI 43 differential blood count 25 differentiation 7 digitoxin 7 digoxin 7 direct Coombs' test 28, 29 **DNA 43** DNA preparation 43, 44, 45 DNA isolation 43, 68 DNA sequencing 45, 68

DPD*13 44 DPD D949V (rs67376798) 44 DPD Ex 14 skipping 44 drug group 26 Drug screening in urine 26, 62 dry chemistry 11, 21, 62 DS 26 ds-DNA-ab 24 DT 10, 42

Е

EBV 41 ECAT 21 educational purposes 25 EG 10 EHEC/STEC 35 EJ Semen 42, 68 EMQN 44 ENA 24 Enteroviren 41 erythrocyte suspension 29 estradiol-17β 12 ET 10, 36 Ethanol 10, 58 ethosuximide 7 Ethylglucuronide 10, 58 everolimus 9

F

factor II 12 factor IX 12 factor IX Inhibitor 20 factor V 12 factor VII 12 factor VIII 12, 20, 56 factor VIII Inhibitor 20, 56 factor X 12 factor XI 12 factor XII 12 factor XIII 12 Faktor VII (R353Q) 43 Fees and invoice 52 ferritin 12, 13 fibrinogen 12 Fibrinolyse Parameter I 20, 56 Fibrinolyse Parameter II 20, 56 Fibrinolyse parameters II (t-PA, PAI-1) 20 flow cytometry 14 folic acid 23 for IgE total 24 for specific IgE antibodies 24 Francisella tularensis 34 free b-hCG 19 free estriol 19 FSAP 43 FSAP (Marburg-I) 43 FSH 13 full blood count 12 FV-Genotypisierung 43 FV H1299R 43 FV-Leiden 43 FV genotyping 43 FXII c46t 43 FXIII 43, 44 FXIII V34L 43, 44

G

gas equilibrated solution 8 GBM 24 Genome evidence group 1 34, 40, 68 Genome evidence group 2 34, 41, 68 gentamycin 7 GH 11 GL 11 GLDH 15 glucose 8, 11, 14, 15, 22, 30, 58 glucose measuring instrument 11 glycated hemoglobin 11 Glycated hemoglobin 58 GP 2 GPIIIa 43 GR 11 Gram-staining 36, 66 Guarantee 47

Н

HA 7, 12 haptoglobin 13 HAVimm HAV Serology 26, 62 Hb A1 11 Hb A1c 11 HBe 27 HbO2 16 HBsAg 27 HBV-DNA 40 HBVimm1 Serology Minor 26, 62 HBVimm2 HBV Serology Major 27, 28, 62 hCG 19, 21 HCVimm HCV Serology 27, 64 HCV-RNA 40 HCV Serologie 27 HDL 16 Helicobacter pylori 35 hematocrit 12 hematology 7, 12, 25 Hematology - Differential blood count 62 Hematology - Full blood count 58 HemoCue 11 hemoglobin 12, 15, 30 Hemoglobin derivates 16, 60 hemoglobin (total) 16 Hepatitis E virus 37 HEV PCR 37 HEV PCR Hepatitis E virus 66 HFE 43 HFE (H63D, C282Y, S65C) 43 hGH 13 HIT 20, 56 HIT - Functional assays 20 HIT - Immunological assays 20 HIV1-RNA 40 HIVimm HIV Serology 27, 64 HLA-B27 14, 44 HLA B*5701 44 HM 12 homocysteine 16 Hormones 12, 13 Hormones - Group 1 60 Hormones - Group 2 60 HP 13 HPV 41 HS 28 HSV1/2 41 HTLV 28 Human T-lymphotropic virus 28

49

Index

Т

IA 28 Identification of bacteria 35 Identification of fungi 39, 66 Identification of tubercle bacilli 41, 68 IG 13 IgA 13, 14 IgA-RF 18 IgE 13, 24 IgE-antibodies 25 IgE total 24 IGF-1 13 IGFBP-3 13 IgG 13, 15 IgG-RF 18 IgM 13, 14 IgM-RF 18 IH 29 IL-6 23 IL6 (G174C) 44 IL-8 23 IL-10 23 IL28B (C/T Polymorphismus) 44 IM 29 Immunohematology 29 Immunohematology automated 64 Immunohematology for automated systems 28 Immunohematology Major 29, 64 Immunohematology Minor 64 Immunophenotyping 14, 60 immunosuppressiva 9 Immunosuppressives 58 imprint 2 indices 14 Infl-RSV 37, 66 Influenca and RSV antigen evidence 37, 66 Influenza A/B 41 Information for application 52 **INR 12** insulin 13 Interleukin-6 23 Interleukin-8 23 Interleukin-10 23 internet 5, 45, 56 invoice 52 iron 15, 19, 22 IR-spektra 28 IRT²² IS 14 isoenzyme 15 ITGA2 43 ITGA2 Gplalla C807T 43

Κ

K-EDTA 43 Kell antigen 28, 29 ketone 15, 30 KL 14 K-Ras: Codon 12/13/61 44 KS 14 KU 15, 29 KUST 29

L

L1007fins 43 lactate 8, 14, 15, 22 LBP 23 LCT 43 LCT c-13910t 43 LDH 15, 22 LDL 16 lead 19 Legionella pneumophila 34 leucocyte count 12, 14 leukocyte count 22 leukocytes 15, 30 LH 13 lipase 15, 22 lipopolysaccharide-binding-protein 23 lipoprotein(a) 16 lipoproteins 16, 60 Listeria monocytogenes 35 lithium 7, 15, 22 LKM-1 24 long-time evaluation 56 Low-Molecular Weight heparin Monitoring 20 Low-Molecular Weight heparin Monitoring (anti-Xa) 20 LP 16 LSD 26 Lupus Anticoagulant 20, 56 lymphocyte count 14

Μ

magnesium 15, 22 MCH 12 MCHC 12 MCV 12 mercury 19 methadon/metab. 26 methaqualon/metab. 26 metHb 16 methemoglobin (metHb) 16 methotrexate 7 MG1 43 MG2 44 molecular biology 43, 44 Molecular genetics 43 Molecular genetics group 1 68 Molecular genetics group 2 68 MRSA Screening for cultural evidence and NAT-methods 37 MTHFR (C677T, A1298C) 43 multimers 20 MultiVir NAT 68 M. Wilson (ATP7B-C3207A) 43 method of identification 43 methodological survey 43 multimers 56 Mycoplasma pneumoniae 34 MykbCult 38, 66 MykbRes 38,66 MykCult 38, 66 Mykldent 39,66 MykobNAT 39,66 myoglobine 9

Ν

Neisseria gonorrhoeae 35 Neonatal bilirubin 8, 58 neonatal Ogy 8 neonatal TSH 22 net prices 2 Net prices plus VAT 52 nickel 19 nitrite 15, 30 NK-cells 14 NOD2 43 NOD2 (R702W, G908R 43 NoroPCR 39 Norovirus PCR 39, 66 NSE 21 NT-proBNP 9

0

OB 30 OH 16 Oligoclonal bands in CSF 30, 64 Onconeural ab 24 online data entry 5 online ordering 5 online user 5, 6 opiates/opioide 26 order surveys 52 OS 16 osmolatity 15 osteocalcin 16 oxalate 15 oxyhemoglobin (HbO2) 16

Ρ

p24 27 PAI-1 20, 56 PAI-I 4g5g 43 PAI-I 4G5G 43 pancreatic amylase 15, 22 PAP 21, 22 PAPP-A 19 Pappenheim 25 paracetamol 23 ParasitB 40, 66 Parasites in blood 40, 66 Parasites in stool 40, 66 ParasitS 40, 66 parathormones 13 Parvovirus B19 Serologie 30, 64 pCO2 8 PCT 23 PH 2, 8, 15, 17, 30 pharmaceutical drugs 32 phencyclidine 26 phenobarbital 7 phenytoin 7 phosphorus 22 phosphorus, inorganic 15 Photometer control 17, 60 Plasminogen 20, 56 platelet count 12 pO2 8 POCT 11 POCT/dry chem. 58 PolyVir1 40, 68 PolyVir2 41, 68 potassium 8, 15, 22 pregnancy 30 pregnancy diagnostic 18, 60 primidone 7 Proficiency panel to detect bacteria in platelet concentrates 35 progesterone 12 prolactin 13 propoxyphene 26 prostate 15 protein 15, 30 Protein C 20

Protein C Pathway Test 20 protein S activity 20 protein S antigen 20 protein, total 15, 22 Protein C 56 protein S activity 56 protein S antigen 56 Prothrombin 43 prothrombin time 12 PSA 21 PSA free 21 pvB19imm 30 pvB19imm Parvovirus B19 Serology 64 pyridoxal-5-phosphate 23

Q

QBC systems 12 QuaDeGa 42

R

ratio 260/280 43 RE 17 red cells 23 reference laboratories 46 Reflotron 22 registration 6 renin 13 renin-activity 13 resistance 35 resistance testing 34 reticulocyte count 17 Reticulocytes 17, 60 retinol 23 RF 18 RfB office 46 rhesus-factor 28, 29 rhesus-system 28, 29 rhesus-system (rhesus-formula) 29 Rheumatoid factors 18, 60 RoetLimm 30 **RSV 41**

S

S-100 21 SA 18 salicylic acid 23 Saliva diagnostic 19, 62 Salmonella enterica 35 SCC 21 scientific advisors 46 screening 22 SD 18 selenium 19 Sensitivity testing of mycobacterium tuberculosis 38, 66 Serum proteins 13, 60 SHBG 13 sIL-2R 23 sirolimus 9 SMA 24 sodium 8, 15, 22 sol. transferrin receptor 13 soluble IL-2 receptor 23 SP 19, 31 specific gravity 15, 30 specific IgE antibodies 24 SQ 45 statistics 5

steroid hormones 12 Subscription 2, 47, 52 subscription fee 20 survey directors 46 SV 19 SX 31 Systematic toxicologic analysis 31, 64 т T3, free 12 T3, total 12 T4, free 12 T4, total 12 tacrolimus 9 TBG 12 T-cells 14 testosterone 12 test strip and pregnancy test, qualitative 29 test strips 9 TG Ab 18 TH 20 T-helper cells 14 theophylline 7 Therapeutic drug monitoring 7, 58 Thrombin Generation Test 20, 56 thrombin time 12 Thrombophilia module 20 Thrombophilia screening 20, 62 thyreoglobulin 21 Thyroid antibodies 18, 60 thyroid hormones 12 thyroid peroxidase 18 thyrotropin-receptor 18 TM 21 TNF alpha (238, 308) 44 TNFα 23 tobramycin 7 tocopherol 23 topics 2 total protein 14 toxic agents 32 Toxicologic analyses 32, 64 ToxoGen 41, 68 ToxoGimm 31 Toxoplasma Gondii Genom 41, 68 t-PA 20.56 TPA 21 TPMT 44 TPO Ab 18 TPS 21 TR 21 trace elements 19 Trace elements in urine 60 transferrin 13 TrepPimm 31 triglycerides 15, 16, 22 TS 22 TSH 12, 22 TSH-17-OH-progesterone screening 62 TSH-R Ab 18 T-suppressor cells 14 Thrombophilia module 56 Thrombophilia screening 55 Tubercle bacilli genome evidence 39, 66 Tubldent 41, 68 Tumor markers 21, 62

tumor necrosis factor-alpha 23 TX 32

U

UGT1a1 43 UGT1A1 (*28) 44 Unfractionated heparin Monitoring 20, 56 Unfractionated Heparin Monitoring (anti-Xa) 20 urea 15, 22 uric acid 15, 22 Urinary calculus 28, 64 urine 15, 19, 29, 31 Urine sediment 32, 64 urobilinogen 15, 30 US 32

۷

valproic acid 7 vancomycin 7 VariAimm various analytes 33, 64 Various immunological analytes 33 VDR 43 VDR (Bsml/Apal,Tagl) 43 visual microscopy 17 vitamin A 23 vitamin B6 22, 23 vitamin B12 13, 23 vitamin D 23 vitamin D total 23 vitamin E 23 Vitamins 23 Vitamins and analgesics 62 Vitros 22 VKORC1 43 VKORC1 (G-1639A/C1173T) 43 Von Willebrand Factor 56 Von Willebrand Factor module 20 VT 22, 23, 32 VZV 41

W

watery coloured solutions 17 webaddress 5 web-based assessment 33 website 5 wet chemistry 14 white cells 23 Withdrawal 47 www.dgkl-rfb.de 5 www.rfb.bio 5

Y

yearly order 47, 52 youdenplots 5

Ζ

zinc 19 ZL 23, 33 ZY 23 ZZ 33

51

How to order surveys / fees / invoice /notes

Contract type

Contract type A - subscription

You will receive all surveys which you marked on the order sheet. If you choose contract type A, then your individual order will automatically be renewed annually as long as you do not cancel subscripton.

Contract type B - yearly order

You will receive all surveys which you marked on the order sheet. If you choose contract type B you will get the ordered surveys and nothing else. To receive further surveys for the following year: a new order will be necessary.

Information for application

It is possible to choose either contract type A (permanent subscription) or contract type B (yearly order). The application sheets are attached in this brochure. Please mark the survey desired in the appropriate spaces and submit promptly.

Participants from Europe with the exception of Germany are requested to specify their VAT (value added tax) number.

Changes of orders

For both types of contracts, any changes of orders are possible up to the application deadline of the corresponding survey.

Together with this time table for the next year you will receive an overview of the surveys you already have ordered. This overview should also be used for an order confirmation or changes in your orders.

Fees and invoice

Net prices plus VAT. Costs for shipment with normal letter post are included. If the shipping conditions of the Deutsche Post should change for letters, a corresponding price adjustment is possible. The fees for each survey are given on the following pages.

Please fill out the application forms and send them to the preprinted address.

The invoices will be sent to all German participants after the surveys half-yearly (June and December). Foreign participants will get an invoice after the survey and depending on the number of the ordered surveys half-yearly (June and December) or only yearly (December).

Notes: \succ


Some parts of the survey (packing / data transfer) can from time to time be subcontracted. When subcontracting occurs, it is placed with a competent subcontractor and the proficiency testing provider is responsible for this work.

Parts of survey evaluations may be used for publications making note of the origin.

Referenzinstitut für Bioanalytik

Reference Institute for Bioanalytics Office Friesdorfer Straße 153 53175 Bonn GERMANY

Office Telephone +49 228 926895-0 Telefax +49 228 926895-29 Internet: www.rfb.bio E-mail: info@dgkl-rfb.de



Alteration of contact information

Delivery add	ess
Institute:	
Name:	
Street:	
City:	
Telephone:	
Telefax:	
E-mail:	
Order confirm	nation no:
VAT:	
Contact pers	on:
Registration	as online user 🔲 (requires e-mail address)
Invoice Addro	ess if different from delivery address
Institute:	
Name:	
Street:	
City:	
Telephone:	
Telefax:	
Your comme	-4

Signature

53



Reference Institute for Bioanalytics Office Friesdorfer Straße 153 53175 Bonn GERMANY

Office Telephone +49 228 926895-0 Telefax +49 228 926895-29 Internet: www.rfb.bio E-mail: info@dgkl-rfb.de

Thrombophilia screening 2016 please cross on the back.

Dear participant

X

if you are already registered as participant, please enter your participant number. This will be sufficient unless your address has changed.

	participant no	
$\langle \rangle$		
	new client	

Delivery address	
Institute:	
Name:	
Street:	
City:	
Telephone:	
Telefax:	
E-mail:	
Order confirmation no:	
VAT:	
Contact person:	
Registration as online user [] (requires e-mail address)	
	Your comment
Registration as online user [] (requires e-mail address)	Your comment
Registration as online user	Your comment
Registration as online user	Your comment
Registration as online user (requires e-mail address) Invoice address if different from delivery address Institute:	Your comment
Registration as online user (requires e-mail address) Invoice address if different from delivery address Institute: Name:	Your comment
Registration as online user (requires e-mail address) Invoice address if different from delivery address Institute: Name: Street:	Your comment

In accordance with he participation conditions for the survey Thrombophilia screening, I hereby declare my participation in the ordered survey outlined in the current survey plan (see side back).

Date

Signature

The participation fees are specified in the current annual survey plan.

We can not accept cancellations during the annual programme.

	Annual subscription fee	
1	result submission via Internet / report internet	86,00 €
2	result submission via Internet / report internet + post	123,50 €
	Analytes four times yearly: TH1/16, TH2/16, TH3/16, TH4/16	
1	 Thrombophilia module Includes an annual report on the long-time evaluation of test results Antithrombin (activity and antigen) Protein C (activity [chromogenic and clotting] and antigen) Protein S activity Protein S antigen (free and total) APC resistance 	435,00€
2	Lupus Anticoagulant / Antiphospholipide Antibodies	132,50 €
3	Von Willebrand Factor Module (antigen, activity, collagen binding, multimers, Factor VIII)	121,00 €
4	ADAMTS-13 (acitivity and antigen)	153,75€
5	ADAMTS-13 (inhibitor)	153,75€
6	Factor XIII	121,00 €
7	Fibrinolysis parameters I (Plasminogen, Antiplasmin)	121,00 €
8	Fibrinolysis parameters II (t-PA, PAI-1)	121,00 €
9	Unfractionated heparin Monitoring (anti-Xa)	112,75€
А	Low-Molecular Weight heparin Monitoring (anti-Xa)	112,75€
	Analytes two times yearly:	
В	Factor VIII Inhibitor (TH2/16 + TH4/16)	136,00 €
С	Thrombin Generation Test (TH2/16 + TH4/16)	130,00 €
D	Factor IX Inhibitor (TH1/16 + TH3/16)	136,00 €
	Analytes one time yearly:	
E	HIT - Immunological assays (TH3/16)	79,50 €
F	HIT - Functional Testing (TH3/16)	95,00 €

Office Telephone +49 228 926895-0 Telefax +49 228 926895-29 Internet: www.rfb.bio E-mail: info@dgkl-rfb.de

Referenzinstitut für Bioanalytik

Reference Institute for Bioanalytics Office Friesdorfer Straße 153 53175 Bonn GERMANY

Application form 1

Dear participant,

If you are already registered as participant, please enter your participant number. This will be sufficient unless your address has changed.

Institute: Name: Street: City: Telephone:
Street: City:
Street: City:
City:
Telephone.
Telefax:
E-Mail:
Order confirmation no:
VAT:
Contact person:
Registration as online user 🔲 (requires e-mail address)
Invoice Address if different from delivery address
Institute:
Name:
Street:
City:
Telephone:
Telefax:
Your comment

In accordance with the participation conditions I hereby declare my participation in the ordered surveys. (participation conditions see page 47, contract type see page 52

Signature

participant no

new client

57

Date

Quantitative determinations						
Automa	atic differen	tial co	unt			р. 7
, (010)	subscript		yearly o	rder 🗌		p. 1
AD1	Subscript			ditional	samn	65
AD2		-		ditional		
AD3		-		ditional		
AD4	L	-		ditional		
	eutic drug r	nonito		antonai	Samp	р. 7
	subscript		yearly o	rder 🗌		P
AK1	set 1 set 2			ditional	sets	
AK2	set 1 set 2		ad	ditional	sets	
AK3	set 1 set 2		ad	ditional	sets	
AK4	set 1 set 2		ad	ditional	sets	
Ammor				. —		p. 8
	subscript	tion 🛄	yearly o			
AM1	L			ditional		
AM2				ditional		
AM3				ditional		
AM4			ad	ditional	sampl	
Blood		_		_		p. 8
	subscript	tion 🛄	yearly o			
BG1				ditional		
BG2	L			ditional		
BG3	L			ditional		
BG4	al bilirubin		ad	ditional	sampl	
Neonat		. 🗖		. 🗖		p. 8
	subscript		yearly o			
BI1	L			ditional		
BI2	L		_	ditional		
BI3	L			ditional		
BI4	c markers		ad	ditional	sampi	
Carulat		tion 🗖		ndon 🗖		p. 9
	subscript		yearly o			
CM1	set 1 set 2		ad	ditional	sets	
CM2	set 1 set 2		ad	ditional	sets	
CM3	set 1 set 2		ad	ditional	sets	
CM4	set 1 set 2		ad	ditional	sets	
Immun	osuppressiv	ves				p. 9
	subscript	tion 🗌	yearly o	rder 🗌		
CS1	set 1 set 2		ad	ditional	sets	
CS2	set 1 set 2		ad	ditional	sets	

	\leq				>
	new client				
D-Dimer					p. 9
D-Dimer	aubaarintia		voor	v ordor 🗌	p. 9
DD1	subscriptio		yean	y order 🗔 additional	samplos
DD1 DD2				additional	
DD2 DD3				additional	
DD3 DD4				additional	
CD Transf	errin			additional	p. 10
	subscriptio	n 🗌	vear	y order 🗌	p e
DT1	ouboonplie		yean	additional	samples
DT2				additional	· · ·
Ethylgluci	uronide			a. a	p. 10
,,	subscriptio	n 🗆	vearl	y order 🗌	
EG1				additional	samples
EG2				additional	
Ethanol					р. 10
	subscriptio	on 🗖	yearl	y order 🗌	
ET1				additional	samples
ET2				additional	samples
ET3				additional	samples
ET4				additional	samples
Glycated I	hemoglobi	in			p. 11
	subscriptio	on 🗖	yearl	y order 🗌	
GH1				additional	samples
GH2				additional	samples
GH3				additional	samples
GH4				additional	samples
Glucose (,	"wet", "PC	OCT/d	ry ch	em.")	p. 11
	subscriptio	n 🗌	yearl	y order 🗌	
GL1				additional	samples
GL2				additional	samples
GL3				additional	samples
GL4				additional	samples
Coagulatio	on				p. 11
	subscriptic	n 🗌	yearl	y order 🗌	
GR1				additional	samples
GR2				additional	samples
GR3				additional	samples
GR4				additional	samples
Hematolog	gy - Full bl	lood o	count		p. 12
	subscriptic	n 🗌	yearl	y order 🗌	
HA1				additional	samples
HA2				additional	samples
HA3				additional	samples
HA4				additional	samples

participant no



Reference Institute for Bioanalytics Office Friesdorfer Straße 153 53175 Bonn GERMANY

Office Telephone +49 228 926895-0 Telefax +49 228 926895-29 Internet: www.rfb.bio E-mail: info@dgkl-rfb.de

Application form 2

Dear participant,

X

If you are already registered as participant, please enter your participant number. This will be sufficient unless your address has changed.

	participant no	
$\langle \rangle$		
	new client	

Delivery address
Institute:
Name:
Street:
City:
Telephone:
Telefax:
E-Mail:
Order confirmation no:
VAT:
Contact person:
Registration as online user 🔲 (requires e-mail address)
Invoice Address if different from delivery address
Institute:
Name:
Street:
City:
Telephone:
Telefax:
Your comment

In accordance with the participation conditions I hereby declare my participation in the ordered surveys. (participation conditions see page 47, contract type see page 52

Date

.....

Signature

Application form 2

Hormono	o Group 1	n 12
Hormone	s - Group 1	p. 12
	subscription	yearly order
HM1		additional samples
HM2		additional samples
HM3		additional samples
HM4		additional samples
Hormone	s - Group 2	p. 13
	subscription	yearly order
HP1		additional samples
HP2		additional samples
HP3		additional samples
HP4		additional samples
Serum pr		p. 13
	subscription	yearly order
IG1		additional samples
IG2		additional samples
IG3		additional samples
IG4		additional samples
Immunop	henotyping	р. 14
	subscription 🗌	yearly order 🗌
IS1		additional samples
IS2		additional samples
Clinical c	hemical analyte	s in CSF p. 14
	subscription 🗌	yearly order 🗌
KL1		additional samples
KL2		additional samples
KL3		additional samples
KL4		additional samples
Clinical c	hemical analyte	s in serum p. 14
	subscription 🗌	yearly order
KS1		additional samples
KS2		additional samples
KS3		additional samples
KS4		additional samples
KS5		additional samples
KS6		additional samples
KS7		additional samples
KS8		additional samples
Clinical c	hemical analyte	
	subscription	yearly order
KU1		additional samples
KU2		additional samples
KU3		additional samples
KU4		additional samples
Lipoprote	eins	p. 16
	subscription	yearly order
LP1		additional samples
LP2		additional samples
LP3		additional samples
LP3		additional samples
LI 4		

new client Hemoglobin derivates p. 16 yearly order subscription OH1 additional samples OH2 additional samples OH3 additional samples OH4 additional samples Bone metabolism p. 16 subscription vearly order OS1 additional samples OS1 additional samples **Photometer control** p. 17 subscription yearly order PH1 additional samples PH2 additional samples Reticulocytes p. 17 subscription yearly order RE1 additional samples RE2 additional samples RE3 additional samples RE4 additional samples **Rheumatoid factors** p. 18 subscription
yearly order set 1 RF1 additional sets set 2 set 1 RF2 additional sets set 2 set 1 RF3 additional sets set 2 set 1 RF4 additional sets set 2 Thyroid antibodies p. 18 subscription Dyearly order D SA1 additional samples SA2 additional samples **Pregnancy diagnostic** p. 18 subscription 🗌 yearly order 🗌 set 1 SD1 additional sets set 2 set 1 SD2 additional sets set 2 set 1 SD3 additional sets set 2 set 1 SD4 additional sets set 2 Trace elements in urine p. 19 subscription yearly order SP1 additional samples SP2 additional samples

participant no

60

Office Telephone +49 228 926895-0 Telefax +49 228 926895-29 Internet: www.rfb.bio E-mail: info@dgkl-rfb.de

Referenzinstitut für Bioanalytik

Reference Institute for Bioanalytics Office Friesdorfer Straße 153 53175 Bonn GERMANY

Application form 3

Dear participant,

Delivery address

If you are already registered as participant, please enter your participant number. This will be sufficient unless your address has changed.

	participant no	
$\langle $		
	new client	

Institute:
Name:
Street:
City:
Telephone:
Telefax:
E-Mail:
Order confirmation no:
VAT:
Contact person:
Registration as online user 🔲 (requires e-mail address)
Invoice Address if different from delivery address
Institute:
Name:
Name: Street:
Street:
Street: City:
Street: City: Telephone:
Street: City: Telephone: Telefax:

In accordance with the participation conditions I hereby declare my participation in the ordered surveys. (participation conditions see page 47, contract type see page 52

Date

Signature

Application form 3

Colivo	licanostic	n 10
Saliva d	liagnostic	p. 19
0)/4	subscription	yearly order
SV1		additional samples
SV2		additional samples
Thromb	ophilia screening	
		extra order on page 55
Tumor r	_	p. 21
	subscription	yearly order
TM1		additional samples
TM2		additional samples
TM3		additional samples
TM4		additional samples
Clinical	chemical analyte	p. 21
"dry ch	emistry"	p. 21
	subscription	yearly order
TR1		additional samples
TR2		additional samples
TR3		additional samples
TR4		additional samples
TS Neor	natal screening	p. 22
	subscription 🗌	yearly order
TS1		additional samples
TS2		additional samples
TS3		additional samples
TS4		additional samples
Urine ce	ell count	p. 22
	subscription 🗌	yearly order
UZ1		additional samples
UZ2		additional samples
Vitamin	s and analgesics	p. 23
	subscription	yearly order
VT1		additional samples
VT2		additional samples
	Int in CSF	p. 23
	subscription	yearly order
ZL1		additional samples
ZL2	—— <u> </u>	additional samples
Cytokin	es	p. 23
ejtonin	subscription	yearly order
ZY1		additional samples
ZY2		additional samples
ZY3		
		additional samples
ZY4		additional samples

participant no					
			new clie	ent 🗌	
Qualitative determinations					
Antinu	clear anti	bodies		p. 24	
	subsc	ription 🗌	yearly o	order 🗌	
Al1	set 1 set 2			dditional sets	
AI2	set 1 set 2		a	dditional sets	
Allergo	logy			p. 24	
	subsc	ription 🗌	yearly o	order 🗌	
AL1	set 1 set 2		a	dditional sets	
AL2	set 1 set 2		a	dditional sets	
AL3	set 1 set 2		a	dditional sets	
AL4	set 1 set 2		a	dditional sets	
Anti-Bo	orrelia bu	rgdorferi		p. 25	
	subsc	ription 🗌	yearly o	order 🗌	
BorrBin	חm 1	1 set		additional sets	
BorrBin		1 set		additional sets	
CMVim	m CMV S	Serology		p. 25	
	subsc	ription 🗌	yearly o	order 🗌	
CMVim	m 1	1 set		additional sets	
CMVimm 2 1 set additional sets					
Hemato		ifferentia			
DF1	SUDSC	ription 🗌	yearly o	ditional samples	
DF2				ditional samples	
DF3				ditional samples	
DF4				ditional samples	
	creening	in urine		p. 26	
Diug 3	-	ription	yearly o	· ·	
DS1	50050			ditional samples	
DS2		Η.		ditional samples	
DS3				ditional samples	
DS4				ditional samples	
_	m HAV S	eroloav		p. 26	
		ription 🗌	yearly o		
HAVimr		1 set		additional sets	
HAVim		1 set		additional sets	
		ogy Minc	or	p. 26	
		ription 🗌	yearly o		
HBVimr		1 set		additional sets	
HBVim		1 set		additional sets	
		Serology	Major	p. 27	
subscription vearly order					
HBVimr	m2 1	1 set		additional sets	
HBVimr	m2 2	1 set		additional sets	

Application form for surveys 2016

Office Telephone +49 228 926895-0 Telefax +49 228 926895-29 Internet: www.rfb.bio E-mail: info@dgkl-rfb.de

Referenzinstitut für Bioanalytik

Reference Institute for Bioanalytics Office Friesdorfer Straße 153 53175 Bonn GERMANY

Application form 4

Dear participant,

If you are already registered as participant, please enter your participant number. This will be sufficient unless your address has changed.

Delivery address		
Institute:		
Name:		
Street:		
City:		
Telephone:		
Telefax:		
E-mail:		
Order confirmation no:		
VAT:		
Contact person:		
-	☐ (requires e-mail address)	
Invoice Address if different	from delivery address	
Institute:		
Name:		
Street:		
City:		
Telephone:		
Telefax:		
Your comment		

In accordance with the participation conditions I hereby declare my participation in the ordered surveys. (participation conditions see page 47, contract type see page 52

Date

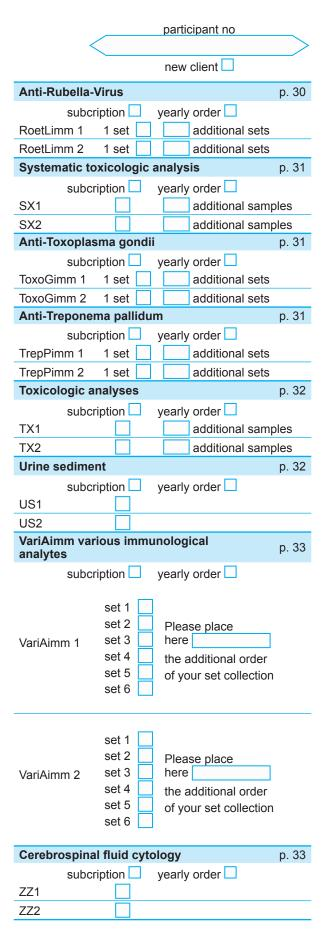
Signature



new client

Application form 4

HCVimm HCV	Serology	p. 27			
	ription	yearly order			
	•	additional sets			
HCVimm 1	1 set	additional sets			
HCVimm 2 HIVimm HIV Se	1 set	p. 27			
subscr		yearly order			
	-	additional sets			
HIVimm 1	1 set	additional sets			
HIVimm 2 Urinary calculu	1 set	p. 28			
-	_	yearly order			
subscr HS1		additional samples			
HS2		additional samples			
	anT-lymn	photropic virus p. 28			
		yearly order			
	ription	additional sets			
HTLVimm 1	1 set	additional sets			
HTLVimm 2	1 set				
Immunohemat					
subscr IA1		yearly order			
IA1		additional samples			
IA2		additional samples			
		additional samples			
IA4		additional samples			
Immunohemat					
subscr		yearly order			
IH1		additional samples			
IH2		additional samples			
IH3		additional samples			
IH4 additional samples					
subscr IM1		yearly order			
IM2		additional samples			
IM3		additional samples			
		additional samples			
IM4	alutea in I	additional samples			
Clin. chem. an qualitative	arytes in t	p. 29			
subscr	ription 🗌	yearly order 🗌			
KUST1	·	additional samples			
KUST2		additional samples			
KUST3		additional samples			
KUST4	— <u> </u>	additional samples			
Oligoclonal ba	nds in CS				
subscr		yearly order			
OB1	·	additional samples			
OB2		additional samples			
pvB19imm					
Parvovirus B19 Serology p. 30					
subscr	iption 🗌	yearly order			
pvB19imm 1	1 set	additional sets			
pvB19imm 2	1 set	additional sets			



Application form for surveys 2016

Office Telephone +49 228 926895-0 Telefax +49 228 926895-29 Internet: www.rfb.bio E-mail: info@dgkl-rfb.de

Referenzinstitut für Bioanalytik

Reference Institute for Bioanalytics Office Friesdorfer Straße 153 53175 Bonn GERMANY


Application form 5

Dear participant,

If you are already registered as participant, please enter your participant number. This will be sufficient unless your address has changed.

Delivery address
Institute:
Name:
Street:
City:
Telephone:
Telefax:
E-mail:
Order confirmation no:
VAT:
Contact person:
Registration as online user 🔲 (requires e-mail address)
Invoice Address if different from delivery address
Institute:
Name:
Street:
City:
Telephone:
Telefax:

In accordance with the participation conditions I hereby declare my participation in the ordered surveys. (participation conditions see page 47, contract type see page 52



new client

Application form 5

Direct detection of pathogens				
Bakteriology	Major		p. 34	
subso	cription 🗌	yearly order 🗌		
BA1				
BA2				
BakNAT1 - Ge	enome evid	ence	p. 34	
subso	cription 🗌	yearly order		
	analyte 1	analyte 5		
BakNAT1 1	analyte 2	analyte 6		
	analyte 3	analyte 7		
5 1 1 1 5 1 0	analyte 4	analyte 8	0.4	
BakNAT1 - Ge			p. 34	
subso	cription 🛄	yearly order		
	analyte 1	analyte 5		
BakNAT1 2	analyte 2	analyte 6		
	analyte 3 analyte 4	analyte 7 analyte 8		
		•	- 24	
BakNAT2 - Ge			p. 34	
SUDSC	cription 🛄	yearly order		
	analyte 1	analyte 4		
BakNAT2 1	analyte 2	analyte 5		
	analyte 3	analyte 6		
BakNAT2 - Ge	enome evid	ence	p. 34	
subso	cription 🗌	yearly order		
	analyte 1	analyte 4		
BakNAT2 2	analyte 2	analyte 5		
	analyte 3	analyte 6		
BAK TK			p. 35	
	cription 🗌	yearly order 🗌	p. 00	
BAK TK 1	Set		1	
BAK TK 2	Set		1	
Bakteriology			p. 35	
	cription 🗌	yearly order 🗌	p. 00	
BM 1				
BM 1 BM 2	H			
ChlamTra				
Chlamydia tracho	omatis AG		p. 36	
subso	cription 🗌	yearly order 🗌		
ChlamTra 1		additional sample	s	
ChlamTra 2		additional sample	S	
CrypCand Cryptococcus ner Candida albicans			p. 36	
subso	cription 🗌	yearly order 🗌		
CrypCand 1		additional sample	S	
CrypCand 2		additional sample		
Gram-staining	9	· · · ·	p. 36	
subscription 🔲 yearly order 🗔				
GP1		additional sample	es	
GP2		additional sample	es	

	participant no
	new client
HEV PCR Hepatitis E vi	rus p. 37
subscription	yearly order 🗌
HEV 1 1 set	additional sets
HEV 2 1 set	additional sets
Infl-RSV - antigen evidence	p.37
subscription	yearly order
Infl-RSV 1 analyte 1 analyte 2	
Infl-RSV - antigen evidence	p. 37
subscription	yearly order
Infl-RSV 2 analyte 1	
analyte 2	2
MRSA Screening	р. 37
subscription	yearly order 🗌
MRSAscre 1	additional samples
MRSAscre 2	additional samples
MykbCult - Cultivation and identification of mycobacteria	p.38
subscription 🗌	yearly order 🗌
MykbCult 1	additional samples
MykbCult 2	additional samples
MykbRes - Sensitivity test of mycobacterium tuberculosi	ing p. 38
subscription 🗌	yearly order 🗌
MykbRes 1	additional samples
MykbRes 2	additional samples
MykCult - Cultivation and identification of fungi	р. 38
subscription	yearly order
MykCult 2	additional samples
Mykldent	· · · · ·
Identification of fungi	p. 39
subscription	yearly order 🗌
Mykldent 1	
Mykldent 2	
MykobNAT Tubercle bacilli genome evide	nce p. 39
subscription	yearly order 🗌
MykobNAT 1	additional samples
MykobNAT 2	additional samples
Norovirus PCR	p. 39
subscription	yearly order
Noro PCR 1 1 set	additional sets
Noro PCR 2 1 set	additional sets
ParasitB Parasites in blood	p. 40
subscription	yearly order
ParasitB 1	
ParasitB 2	
ParasitS Parasites in stool	p. 40
subscription	yearly order
ParasitS 1	
ParasitS 2	

66

Application form for surveys 2016

Office Telephone +49 228 926895-0 Telefax +49 228 926895-29 Internet: www.rfb.bio E-mail: info@dgkl-rfb.de

Referenzinstitut für Bioanalytik

Reference Institute for Bioanalytics Office Friesdorfer Straße 153 53175 Bonn GERMANY

Application form 6


Dear participant,

X

If you are already registered as participant, please enter your participant number. This will be sufficient unless your address has changed.

Delivery address	
Institute:	
Name:	
Street:	
City:	
Telephone:	
Telefax:	
E-mail:	
Order confirmation no:	
VAT:	
Contact person:	
Registration as online user 🔲 (requires e-mail address)	
Invoice Address if different from delivery address	
Institute:	
Name:	
Street:	
City:	
Telephone:	
Telefax:	

In accordance with the participation conditions I hereby declare my participation in the ordered surveys. (participation conditions see page 47, contract type see page 52



new client 🗌

Application form 6

PolyVir1			p. 40			participant no	
Genome evidence group 1 subscription yearly order		•	new client				
000	· _			Ejakula	te investigation		
	set 1	Please place		EJ Sem	-	p. 42	
	set 3	here			subscription	yearly order	
PolyVir1 1	set 4	the additional order of your set collection		EJ1		additional samples	
	set 5			EJ2		additional samples	
	set 6						
	set 7			Molecu	lar- and cytogene	etic investigation	
					Molecular- and cytogenetic investigation DNA isolation p. 43		
PolyVir1 2	set 1			DIA	subscription	yearly order	
	set 2	Please place		DI1		additional samples	
	set 3 set 4 set 5 set 6	here the additional order of your set collection		DI2		additional samples	
					lar genetics grou	· · ·	
					subscription	yearly order	
	set 7				set A	· ·	
	set 8				set B	Please place	
PolyVir2			p. 41	MG1 1	set C	here	
Genome evidence group 2			p. 41		set D	the additional order	
sub	scription 🗌	yearly order 🗌			set E	of your set collection	
PolyVir2 1 PolyVir2 2	analyte 1	analyte 6 analyte 7 analyte 8 analyte 5 analyte 6			set F		
	analyte 2		MG1		set A	Discontractor	
	analyte 3				set B	Please place	
	analyte 4			MG1 2	set D	the additional order	
	analyte 1				set E	of your set collection	
	analyte 2				set F	, , , , , , , , , , , , , , , , , , ,	
	analyte 3	analyte 7		Molecu	lar genetics grou	ı p 2 p. 44	
	analyte 4	analyte 8			subscription	yearly order 🗌	
FoxoGen Foxoplasma go	ndii genome		p. 41		set A		
	scription	yearly order 🗌			set B	Please place	
ToxoGen 1		additional sampl	es	MG2 1	set C	here the additional order	
ToxoGen 2		additional sample			set E	of your set collection	
Fubldent			p. 41		set F		
	f tubercle bacil		p. + i		set A		
	scription	yearly order			set B	Please place	
Tubldent 1				MG2 2	set C	here	
Tubldent 2					set D	the additional order	
					set E	of your set collection	
				DNA se	quencing	p. 45	
					subscription	yearly order	
				SQ1	· .	additional samples	
				000			

SQ2 additional samples

Reference Institute for Bioanalytics

Friesdorfer Straße 153, 53175 BONN - GERMANY Telephone +49 228 926895-0 - Telefax 0228 926895-29 Internet: www.rfb.bio - E-Mail: info@dgkl-rfb.de